

# Southampton Pharmaceutical Needs Assessment

Primary Care Commissioning (PCC)
April 2015

# **Contents**

# **Executive summary**

# 1 Introduction

- 1.1 Purpose of a PNA
- 1.2 HWB duties in respect of the PNA
- 1.3 Pharmaceutical services
  - 1.3.1 Pharmaceutical services provided by pharmacy contractors
  - 1.3.2 Pharmaceutical services provided by DACs
  - 1.3.3 Pharmaceutical services provided by doctors
  - 1.3.4 Local pharmaceutical services
- 1.4 Locally commissioned services
- 1.5 Other NHS services
- 1.6 How the assessment was undertaken
  - 1.6.1 PNA steering group
  - 1.6.2 PNA localities
  - 1.6.3 Patient and public engagement
  - 1.6.4 Contractor engagement
  - 1.6.5 Other sources of information
  - 1.6.6 Equality and safety impact assessment
  - 1.6.7 Consultation

# 2 The Southampton locality

- 2.1 Introduction
- 2.2 Population
- 2.3 Population forecasts
- 2.4 Sexual orientation
- 2.5 Gender re-assignment
- 2.6 Ethnicity and language
- 2.7 Religion
- 2.8 Household composition
- 2.9 Housing
- 2.10 Homelessness
- 2.11 Deprivation

# 3 General health needs of Southampton

- 3.1 Theme 1 improving economic wellbeing
- 3.2 Theme 2 improving mental health
  - 3.2.1 Children and young people
  - **3.2.2 Adults**
  - 3.2.3 Older people
- 3.3 Theme 3 early years and parenting
  - 3.3.1 Low birth weight
  - 3.3.2 Levels of caesarean versus normal births
  - 3.3.3 Breastfeeding initiation and maintenance

- 3.3.4 Smoking during pregnancy
- 3.3.5 Childhood obesity
- 3.3.6 Health education and exercise
- 3.3.7 Misuse of tobacco, alcohol and other substances by young people
- 3.3.8 Teenage pregnancy
- 3.3.9 Child dental/oral health
- 3.3.10 Emotional well-being

# 3.4 Theme 4 – taking responsibility for health

- 3.4.1 Smoking
- 3.4.2 Obesity
- 3.4.3 Sexual health
  - 3.4.3.1 Sexually transmitted infections (STIs)
  - 3.4.3.2 Human immunodeficiency virus (HIV)
  - 3.4.3.3 Teenage pregnancy
  - 3.4.3.4 Termination of pregnancy

# 3.5 Theme 5 - living with long term conditions and maximising the quality of life

- 3.5.1 Levels of disability among children and young people
- 3.5.2 Levels of disability among adults
- 3.5.3 Coronary heart disease (CHD)
- 3.5.4 Atrial fibrillation (AF)
- **3.5.5 Stroke**
- 3.5.6 Hypertension
- 3.5.7 Kidney disease
- 3.5.8 Diabetes
- 3.5.9 Chronic obstructive pulmonary disease (COPD)
- 3.5.10 Asthma
- 3.5.11 Neurological conditions
- 3.5.12 Sight loss
- 3.5.13 Hearing loss and deafness
- 3.5.14 Cancer
- 3.6 Theme 6 more years, better lives and end of life care
- 3.7 Theme 7 creating a healthier environment
- 3.8 Theme 8 improving safeguarding for children and vulnerable adults
- 3.9 Theme 9 protecting people from threats to health
  - 3.9.1 Tuberculosis (TB)
  - 3.9.2 Hepatitis C
  - 3.9.3 Healthcare associated infections (HCAI)
  - 3.9.4 Vaccine preventable disease
  - 3.9.5 Pandemic flu
  - 3.9.6 Port health

# 4 Identified patient groups – particular health issues

- 4.1 Age
- 4.2 Disability
- 4.3 Gender re-assignment
- 4.4 Marriage and civil partnership
- 4.5 Pregnancy and maternity
- 4.6 Race

- 4.7 Religion and belief
- 4.8 Sex
- 4.9 Sexual orientation
- 4.10 University students
- 4.11 Port workers and visitors
- 4.12 Veterans
- 4.13 Homeless

# 5 Provision of pharmaceutical services

- 5.1 Necessary services: current provision within the HWB's area
  - 5.1.1 Access to premises
  - 5.1.2 Access to services
  - 5.1.3 Access to MURs
  - 5.1.4 Access to NMS
  - 5.1.5 Access to stoma appliance customisation
  - 5.1.6 Access to AURs
  - 5.1.7 Access to enhanced services
  - 5.1.8 Access to pharmaceutical services on public and bank holidays
- 5.2 Necessary services: current provision outside the HWB's area
  - 5.2.1 Access to essential services and DAC equivalent services
  - 5.2.2 Access to advanced services
  - 5.2.3 Access to enhanced services
- 5.3 Other relevant services: current provision
  - 5.3.1 Other relevant services within the HWB's area
  - 5.3.2 Other relevant services provided outside the HWB's area
  - 5.3.3 Other relevant services
- 5.4 Choice with regard to obtaining pharmaceutical services
- 5.5 Future provision necessary and other relevant services
  - 5.5.1 Housing and development
  - 5.5.2 Primary Care developments
- 5.6 Themes on access and services from the public
- 5.7 Contractor questionnaire results

# 6 Other NHS services

- 6.1 Hospital pharmacies
- 6.2 Personal administration of items by GPs
- 6.3 GP out of hours service
- 6.4 Locally commissioned services Southampton city council
- 6.5 Sexual health services
- 6.6 Locally commissioned services Southampton CCG
- 6.7 Other services commissioned by Southampton CCG

# 7 Health needs that can be met by pharmaceutical services

- 7.1 Need for drugs and appliances
- 7.2 Improving mental health
- 7.3 Early years and parenting

- 7.4 Taking responsibility for health smoking
- 7.5 Taking responsibility for health obesity
- 7.6 Taking responsibility for health STIs
- 7.7 Taking responsibility for health teenage pregnancy
- 7.8 Taking responsibility for health alcohol and drugs
- 7.9 Living with long term conditions and maximising the quality of life
- 7.10 More years, better lives and end of life care
- 7.11 Improving safeguarding for children and vulnerable adults
- 7.12 Protecting people from threats to health

# 8 Necessary services: gaps in provision of pharmaceutical services

# 9 Improvements and better access: gaps in provision of pharmaceutical services

- **10 Conclusions –** [for the purpose of Schedule 1 to the 2013 Regulations]
  - 10.1 Current provision necessary and other relevant services
  - 10.2 Necessary services gaps in provision
    - 10.2.1 Access to essential services
      - 10.2.1.1 Access to essential services during normal working hours
      - 10.2.1.2 Access to essential services outside normal working hours
    - 10.2.2 Access to advanced and enhanced services
    - 10.2.3 Future provision of necessary services
  - 10.3 Improvements and better access gaps in provision [paragraph 4]
    - 10.3.1 Access to essential services present and future circumstances
    - 10.3.2 Current and future access to advanced services
    - 10.3.3 Current and future access to enhanced services
  - 10.4 Other NHS Services
  - 10.5 How the assessment was carried out
  - 10.6 Map of provision
- Appendix A policy context and background papers
- Appendix B essential services
- Appendix C advanced services
- Appendix D enhanced services
- Appendix E terms of service for DACs
- Appendix F steering group membership
- Appendix G patient and public engagement survey
- Appendix H contractor questionnaire
- Appendix J ESIA
- **Appendix K Consultation report**
- Appendix L Index of GIS maps for Southampton PNA
- Appendix M pharmaceutical list premises index
- Appendix N pharmaceutical list opening hours and advanced services

Glossary and acronyms

# **Executive summary**

From 1 April 2013, every Health and Wellbeing Board (HWB) in England has a statutory responsibility to publish and keep up-to-date a statement of the needs for pharmaceutical services for the population in its area, referred to as a 'pharmaceutical needs assessment' (PNA).

The PNA will be used by NHS England in its determination as to whether to approve applications to join the pharmaceutical list under <a href="The National Health Service">The National Health Service</a> (<a href="Pharmaceutical and Local">Pharmaceutical Services</a>) <a href="Regulations 2013">Regulations 2013</a>. The relevant NHS England Area Team will then review the application and decide if there is a need for a new pharmacy in the proposed location. When making the decision NHS England is required to refer to the local PNA.

This PNA describes the needs for the population of Southampton.

This PNA considers current provision of pharmaceutical services across Southampton. The PNA aims to identify whether current pharmaceutical service provision meets the needs of the population. The PNA considers whether there are any gaps to service delivery.

The PNA may be used to inform commissioners such as Clinical Commissioning Groups (CCGs) and Local Authority Public Health, of the current provision of pharmaceutical services and where there are any gaps in relation to the local health priorities. Where such gaps are not met by NHS England, these gaps may then be considered by those organisations.

The PNA includes information on:

Pharmacies in Southampton and the services they currently provide, including dispensing, providing advice on health, medicines reviews and local public health services, such as smoking cessation, sexual health and support for drug users.
Other local pharmaceutical services, including a dispensing appliance contractor.
Relevant maps relating to Southampton and providers of pharmaceutical services in the area.
Services in neighbouring Health and Wellbeing Board areas that might affect the need for services in Southampton.
Potential gaps in provision that could be met by providing more pharmacy services, or through opening more pharmacies, and likely future needs.

In order to inform the draft PNA, the HWB established a steering group. The group undertook a public survey and sought information from pharmacies as well as NHS England. The local authority and clinical commissioning group also provided information.

The draft PNA having regard to the totality of information available, the HWB consider the location, number, distribution and choice of pharmacies covering the whole conurbation of Southampton providing pharmaceutical services during the available hours to meet the needs of the population. The HWB has not received any significant information to conclude otherwise currently or of any future specified circumstance that would alter that conclusion.

The draft PNA concluded that no gaps in pharmaceutical services had been established. A 60 day statutory consultation was undertaken and the responses used to inform the final conclusions published. The HWB considered those responses and determined to adopt the draft conclusions.

# 1 Introduction

Glossary and acronyms are provided at the end of this PNA.

# 1.1 Purpose of a PNA

The purpose of the PNA is to assess and set out how the provision of pharmaceutical services can meet the health needs of the population of a HWB's area for a period of up to three years, linking closely to the joint strategic needs assessment (JSNA). Whilst the JSNA focusses on the general health needs of the population of Southampton, the PNA looks at how those health needs can be met by pharmaceutical services commissioned by NHS England.

If a person (a pharmacy or a dispensing appliance contractor) wants to provide pharmaceutical services, they are required to apply to NHS England to be included in the pharmaceutical list for the HWB's area in which they wish to have premises. In general, their application must offer to meet a need that is set out in the HWB's PNA, or to secure improvements or better access similarly identified in the PNA. There are however some exceptions to this e.g. applications offering benefits that were not foreseen when the PNA was published ('unforeseen benefits applications').

As well as identifying if there is a need for additional premises, the PNA will also identify whether there is a need for an additional service or services, or whether improvements or better access to existing services are required. Identified needs, improvements or better access could either be current or will arise within the lifetime of the PNA.

Whilst the PNA is primarily a document for NHS England to use to make commissioning decisions, it may also be used by local authorities and clinical commissioning groups (CCGs). A robust PNA will ensure those who commission services from pharmacies and dispensing appliance contractors (DACs) are able to ensure services are targeted to areas of health need, and reduce the risk of overprovision in areas of less need.

# 1.2 HWB duties in respect of the PNA

Further information on the HWB's specific duties in relation to PNAs and the policy background to PNAs can be found in appendix A, however in summary the HWB must:

- Produce its first PNA which complies with the regulatory requirements;
- Publish its first PNA by 1 April 2015;
- Publish subsequent PNAs on a three yearly basis;
- Publish a subsequent PNA sooner when it identifies changes to the need for pharmaceutical services which are of a significant extent, unless to do so would be a disproportionate response to those changes; and
- Produce supplementary statements in certain circumstances.

# 1.3 Pharmaceutical services

The services that a PNA must include are defined within both the NHS Act 2006 and the NHS (Pharmaceutical and Local Pharmaceutical Services) Regulations 2013, as amended (the 2013 regulations).

Pharmaceutical services may be provided by:

- A pharmacy contractor who is included in the pharmaceutical list for the area of the HWB;
- A pharmacy contractor who is included in the local pharmaceutical services (LPS) list for the area of the HWB;
- A DAC who is included in the pharmaceutical list held for the area of the HWB; and
- A doctor who is included in a dispensing doctor list held for the area of the HWB.

NHS England is responsible for preparing, maintaining and publishing these lists. It should be noted, however, that for Southampton HWB there is no dispensing doctor list as there are no dispensing doctors within the HWB's area. Similarly there is also no LPS list as there are no contractors within the HWB's area that hold a LPS contract with NHS England.

Contractors may operate as either a sole trader, partnership or a body corporate. The Medicines Act 1968 governs who can be a pharmacy contractor, but there is no restriction on who can operate as a DAC.

# 1.3.1 Pharmaceutical services provided by pharmacy contractors

Unlike for GPs, dentists and optometrists, NHS England does not hold contracts with pharmacy contractors. Instead they provide services under a contractual framework, details of which (their terms of service) are set out in schedule 4 of the 2013 regulations and also in the Pharmaceutical Services (Advanced and Enhanced Services) (England) Directions 2013 (the 2013 directions).

Pharmacy contractors provide three types of service that fall within the definition of pharmaceutical services. They are:

- Essential services all pharmacies must provide these services
  - Dispensing of prescriptions (both electronic and non-electronic), including urgent supply of a drug or appliance without a prescription
  - Dispensing of repeatable prescriptions
  - Disposal of unwanted drugs
  - Promotion of healthy lifestyles
  - Signposting
  - Support for self-care
- Advanced services pharmacies may choose whether to provide these services or not. If
  they choose to provide one or more of the advanced services they must meet certain
  requirements and must be fully compliant with the essential services and clinical governance
  requirements.
  - Medicine use review and prescription intervention services (more commonly referred to as the medicine use review or MUR service)
  - New medicine service (Note post-consultation a funding settlement agreed in November 2014 means NMS will continue)
  - o Stoma appliance customisation
  - Appliance use review
- Enhanced services service specifications for this type of service are developed by NHS
   England and then commissioned to meet specific health needs.
  - Anticoagulation monitoring
  - Care home service
  - Disease specific medicines management service
  - Gluten free food supply service
  - Independent prescribing service

- Home delivery service
- Language access service
- Medication review service
- Medicines assessment and compliance support service
- Minor ailment scheme
- Needle and syringe exchange\*
- On demand availability of specialist drugs service
- Out of hours service
- Patient group direction service\*
- Prescriber support service
- Schools service
- Screening service\*
- Stop smoking service\*
- Supervised administration service\*
- Supplementary prescribing service

It should be noted that since 1 April 2013 those enhanced services marked with an asterisk are commissioned by Southampton City Council.

Further information on the essential, advanced and enhanced services requirements can be found in appendices B, C and D respectively.

Underpinning the provision of all of these services is the requirement on each pharmacy to participate in a system of clinical governance. This system is set out within the 2013 regulations and includes:

- A patient and public involvement programme
- A clinical audit programme
- A risk management programme
- A clinical effectiveness programme
- A staffing and staff programme
- An information governance programme
- A premises standards programme.

Pharmacies are required to open for 40 hours per week, and these are referred to as core opening hours, but many choose to open for longer and these hours are referred to as supplementary opening hours. Between April 2005 and August 2012, some contractors successfully applied to open new premises on the basis of being open for 100 core opening hours per week (referred to as 100 hour pharmacies), which means that they are required to be open for 100 hours per week, 52 weeks of the year (with the exception of weeks which contain a bank or public holiday, or Easter Sunday). These 100 hour pharmacies remain under an obligation to be open for 100 hours per week. In addition these pharmacies may open for longer hours.

The proposed opening hours for each pharmacy are set out in the initial application, and if the application is granted and the pharmacy subsequently opens then these form the pharmacy's contracted opening hours. The contractor can subsequently apply to change their core opening hours. NHS England will assess the application against the needs of the population of the HWB area as set out in the PNA to determine whether to agree to the change in core hours or not. If a contractor wishes to change their supplementary opening hours they simply notify NHS England of the change, giving at least three months' notice.

Whilst the majority of pharmacies provide services on a face-to-face basis e.g. people attend the pharmacy to ask for a prescription to be dispensed, or to receive health advice, there is one type of

pharmacy that is restricted from providing services in this way. They are referred to in the 2013 regulations as distance selling premises (previously called wholly mail order or internet pharmacies).

Distance selling pharmacies are required to provide essential services and participate in the clinical governance system in the same way as other pharmacies; however they must provide these services remotely. For example a patient posts their prescription to a distance selling premises and the contractor dispenses the item and then delivers it to the patient's address. Distance selling pharmacies therefore interact with their customers via the telephone, email or a website and will deliver dispensed items to the customer's preferred address. Such pharmacies are required to provide services to people who request them wherever they may live in England.

# 1.3.2 Pharmaceutical services provided by DACs

As with pharmacy contractors, NHS England does not hold contracts with DACs. Their terms of service are also set out in schedule 5 of the 2013 regulations and in the 2013 directions.

DACs provide the following services that fall within the definition of pharmaceutical services.

- Dispensing of prescriptions (both electronic and non-electronic), including urgent supply without a prescription
- Dispensing of repeatable prescriptions
- Home delivery service
- Supply of appropriate supplementary items (e.g. disposable wipes and disposal bags)
- Provision of expert clinical advice regarding the appliances
- Signposting

Further information on the requirements for these services can be found in appendix E.

All DACs must provide the above services.

- Advanced services DACs may choose whether to provide these services or not. If they do
  choose to provide them then they must meet certain requirements and must be fully compliant
  with their terms of service and the clinical governance requirements.
  - Stoma appliance customisation
  - o Appliance use review

As with pharmacies, DACs are required to participate in a system of clinical governance. This system is set out within the 2013 regulations and includes:

- A patient and public involvement programme
- A clinical audit programme
- A risk management programme
- A clinical effectiveness programme
- A staffing and staff programme
- An information governance programme.

DACs are required to open at least 30 hours per week and these are referred to as core opening hours. They may choose to open for longer and these hours are referred to as supplementary opening hours.

The proposed opening hours for each DAC are set out in the initial application, and if the application is granted and the DAC subsequently opens then these form the DAC's contracted opening hours.

The contractor can subsequently apply to change their core opening hours. NHS England will assess the application against the needs of the population of the HWB area as set out in the PNA to determine whether to agree to the change in core hours or not. If a contractor wishes to change their supplementary opening hours they simply notify NHS England of the change, giving at least three months' notice.

# 1.3.3 Pharmaceutical services provided by doctors

The 2013 regulations allow doctors to dispense to eligible patients in certain circumstances. As there are no dispensing doctors within the HWB's area this route of provision is not included in this document.

# 1.3.4 Local pharmaceutical services

Local pharmaceutical services (LPS) contracts allow NHS England to commission services, from a pharmacy, which are tailored to specific local requirements. LPS complements the national contractual arrangements but is an important local commissioning tool in its own right. LPS provides flexibility to include within a contract a broader or narrower range of services (including services not traditionally associated with pharmacy) than is possible under national contractual arrangements. For the purposes of the PNA the definition of pharmaceutical services includes LPS. There are, however, no LPS contracts within the HWB's area and NHS England does not have plans to commission such contracts within the lifetime of this PNA.

# 1.4 Locally commissioned services

Southampton city council and Southampton CCG may also commission services from pharmacies and DACs, however these services fall outside the definition of pharmaceutical services. For the purposes of this document they are referred to as locally commissioned services and examples include the sexual health services commissioned by Southampton city council:

- Chlamydia screening
- Emergency hormonal contraception (the 'morning after pill')
- Needle exchange
- Supervised consumption of methadone and buprenorphine

Locally commissioned services are included within this assessment where they affect the need for pharmaceutical services, or where the further provision of these services would secure improvements or better access to pharmaceutical services.

# 1.5 Other NHS services

Other services which are commissioned or provided by NHS England, Southampton city council, Southampton CCG and University Hospital Southampton NHS Foundation Trust (UHS), which affect the need for pharmaceutical services, are also included within the PNA.

# 1.6 How the assessment was undertaken

### 1.6.1 PNA steering group

The HWB has overall responsibility for the publication of the PNA, and the director of public health is the HWB member who is accountable for its development. The HWB has established a PNA steering group whose purpose is to ensure that the HWB develops a robust PNA that complies with the 2013

regulations and the needs of the local population. The membership of the steering group ensured all the main stakeholders were represented. The membership of the group can be found in appendix F.

Following a competitive tender process PCC was appointed to draft the PNA on behalf of the HWB, working closely with the steering group.

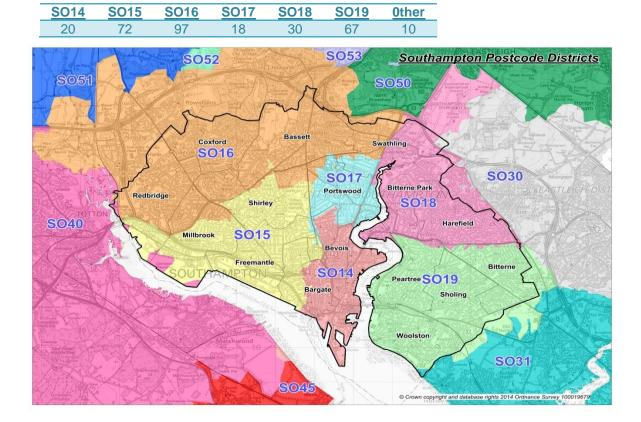
#### 1.6.2 PNA localities

At its initial meeting the steering group agreed there was not a need to have more than one locality due to the characteristics of the population living within the HWB area. However within the PNA the different needs of people living within the area and sharing a protected characteristic are identified and addressed as well as the needs of other patient groups.

# 1.6.3 Patient and public engagement

In order to gain the views of patients and the public on pharmaceutical services, a questionnaire was developed and made available on the council's public health and consultation webpages on 14<sup>th</sup> August 2014, closing during the statutory consultation period on 5<sup>th</sup> November 2014. As well as promoting on the council's website, the questionnaire was publicised through 'Stay Connected' ealerts, the council member's bulletin and social media channels (Twitter and Facebook). The questionnaire was also promoted by Healthwatch through their various networks. A copy of the survey, which shows the questions asked, can be found in appendix G.

The public survey received 327 responses, albeit not all responded to each question with 298 being completed fully. The table and map below illustrate which postcode districts respondents came from. All areas of the city were represented, although SO14 and SO17 had the lowest number of respondents; areas characterised by higher numbers of students and ethnic minority groups.



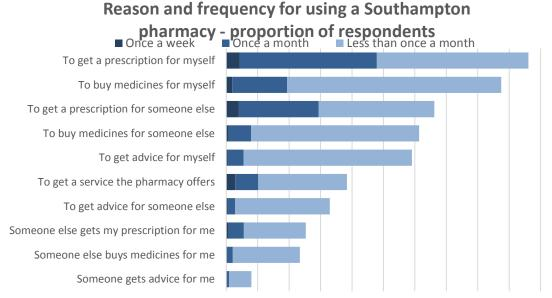
The percentage of respondents increased with age, as identified in the table below. 42% of respondents described themselves as retired, whilst 90% identified themselves as White British.

Answer Choices	Responses	
Under 16	0.00%	0
16 to 25	0.66%	2
26 to 35	11.18%	34
36 to 45	12.83%	39
46 to 55	17.11%	52
56 to 65	28.29%	86
Over 66	29.93%	91
Total		304

Other respondent information included:

- 4 people (1.34%) describing themselves as housebound
- 121 (39.67%) pay prescription charges
- 294 respondents (97.67%) have access to the internet
- Over 99% are able to communicate in English, with one person preferring another language
- The majority of those who responded were female (62.38%), with 1% identifying themselves as transgender or would rather not say.

The reason and frequency given for using a pharmacy is shown in the chart below. 96.1% said they used a pharmacy to get a prescription for themselves, with approximately half of those visiting a pharmacy at least once a month. 66.2% of respondents reported using a pharmacy for getting a prescription for someone else, 59.1% reported using a pharmacy to get advice and 38.4% reported using a pharmacy for another offered service.



0.0% 10.0% 20.0% 30.0% 40.0% 50.0% 60.0% 70.0% 80.0% 90.0%100.0%

In addition to closed quantitative questions, respondents were given an opportunity to answer some questions in free text form, which the HWB have considered. There were both positive and negative comments on some local pharmacies. However, these are operational matters such as politeness, waiting times and other matters that while important, are not issues that may be dealt with in this PNA. Each pharmacy will undertake its own patient survey on a regular basis to inform such considerations. The main themes informing this PNA were with regard to opening times and services provided, which are reflected in section 5.6 of this PNA.

# 1.6.4 Contractor engagement

At the same time as the initial patient and public engagement survey, an online contractor questionnaire was undertaken using PharmOutcomes. The contractor questionnaire provided an opportunity to validate the information provided by NHS England in respect of the hours and services provided. Where information provided by the contractor differed to that held by NHS England this was offered to NHS England for resolution.

The questionnaire asked a number of questions outside the scope of the PNA, but that also provided commissioners with valuable information related to governance and IT. A copy is provided in Appendix H.

The questionnaire ran from 7th August 2014 until 5th November 2014, overlapping with the formal consultation period. The relevant results are summarised in section 5.7 of this published PNA.

#### 1.6.5 Other sources of information

Information was gathered from NHS England, Southampton CCG and Southampton city council regarding:

- Services provided to residents of the HWB's area, whether provided from within or outside of the HWB's area
- Changes to current service provision
- Future commissioning intentions
- Known housing developments within the lifetime of the PNA
- Any other developments which may affect the need for pharmaceutical services

The JSNA and the 2013 public health report for Southampton city council, and Southampton's joint health and wellbeing strategy provided background information on the health needs of the population.

# 1.6.6 Equality and safety impact assessment

The council recognises that the effects of discrimination and inequality are many and will be experienced differently by different groups of people. It also recognises the multiplicity of disadvantage – so that some people experience many different forms of inequality at the same time.

Therefore the council has adopted this statement as an example of discrimination, although it is not intended to be absolutely definitive:

"Unfair or unequal treatment of people on the basis of race, colour, national and ethnic origin, culture or faith, gender, sex, sexual orientation, gender reassignment or gender identity, marital or civil partnership status, pregnancy and maternity, disability, physical, sensory or learning impairments, mental health problems, HIV status, income or age."

Southampton City Council uses equality and safety impact assessments (ESIA) to ensure that all the protected characteristics are considered when key decisions are made. The ESIA for the PNA can be found in appendix J.

# 1.6.7 Consultation

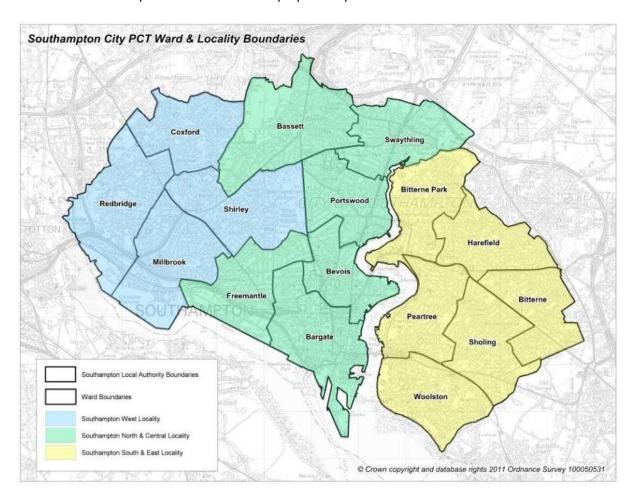
The patient and public engagement and contractor questionnaire informed the draft PNA consulted upon and remained open at the commencement of the statutory consultation in order to allow respondents additional time. The final responses to these inform the final PNA.

On 16/10/2014 the HWB consulted on the draft PNA in accordance with the 2013 Regulations for a period of 60 days, closing on 18/12/2014. The statutory consultees were written to regarding the consultation, provided a link to the council's web site where the draft PNA was published and invited to respond online. Paper copies were made available to those unable to access online.

A report of the consultation including any changes to the PNA was produced before the final PNA was published and is included at appendix K.

# 2 The Southampton locality

Until the abolition of the Southampton City Primary Care Trust in March 2013, the city was divided into areas based upon groups of GP practices that worked together in 'localities' to manage and commission services relevant to their area. These are no longer used in the CCG, but are still referred to in the JSNA as a way of segmenting the city. The below historic map is illustrative of that former division and included here for reference purposes. This PNA has not divided the city into localities but considered Southampton as a whole for the purpose of pharmaceutical services.



# 2.1 Introduction

Southampton is the largest city in the south east, outside of London, with a population of 236,900<sup>1</sup> which is set to grow to 246,263 by 2018<sup>2</sup>. The city is ranked as one of the top five performing cities in England for employment, population growth and skills and is also a major retail centre<sup>3</sup>. The city has a working age population of 167,701 and a current workforce of 117,000, across a variety of sectors with particular strengths in banking, finance and insurance as well as public administration, education and health sectors<sup>4</sup>.

<sup>&</sup>lt;sup>1</sup> Population data, Southampton JSNA. September 2014

<sup>&</sup>lt;sup>2</sup> Public health Southampton data compendium to the JSNA. September 2014. http://www.publichealth.southampton.gov.uk/healthintelligence/jsna/data.aspx

<sup>&</sup>lt;sup>3</sup> NHS Southampton PNA, December 2010

<sup>&</sup>lt;sup>4</sup> Solent Local Enterprise Partnership (2011) Regional Growth Fund Bid Submission

Southampton's city centre is undergoing a significant and ambitious transformation. The council's 2012 City Centre Master Plan will see £3 billion of investment into the city by 2030. It will improve the city for residents, businesses and visitors alike, creating a vibrant and eclectic city centre.

The city is home to two strong universities with complementary specialisms in engineering and maritime science, and the arts and humanities. There are over 40,000 students studying in the city.

In addition the port is a dynamic international transport hub that operates 24 hours a day and 365 days a year. It handles one fifth of the United Kingdom's (UK) trade with non-European Union countries by value and is the UK's premier international maritime gateway. In 2008, the latest available national statistics, the port handled 41 million tonnes of cargo, making it one of the largest ports in the UK by tonnage. Key trades of national significance handled by the port include containers, cars, passenger cruise and petrochemicals. In 2008 almost one million cruise passengers passed through the port<sup>5</sup>.

Surprisingly therefore, deprivation is a significant issue in Southampton with the city being ranked as the fifth most deprived local authority in the south east and 81<sup>st</sup> out of the 326 local authorities in England according to the index of multiple deprivation (IMD) 2010. In addition, Southampton has a significantly lower healthy life expectancy than the national average for men (61.1 years compared with 63.2 years).

# 2.2 Population

The profile of the city's population differs from the national average because of the large number of students; 20% of Southampton's population is aged between 15 and 24 years compared to just 13% nationally (see chart below)<sup>6</sup>.

#### Population pyramid for resident population, Source: ONS Census counts. 85+ 80To84 75To79 70To74 65To69 60To64 55To59 50To54 45To49 40To44 35To39 30To34 25To29 20To24 15To19 10To14 5To9 0To4 15 15 10 10 % of registered population Female (2011) England Female Male (2011) Male (2001) England Male Female (2001)

Census 2001 v 2011: Population change in Southampton

Map 4 (appendix L) identifies pharmaceutical premises in relation to the density of population.

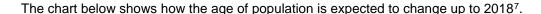
<sup>&</sup>lt;sup>5</sup> Port of Southampton Master Plan 2009-2030. http://www.southamptonvts.co.uk/Port\_Information/Commercial/Southampton\_Master\_Plan/

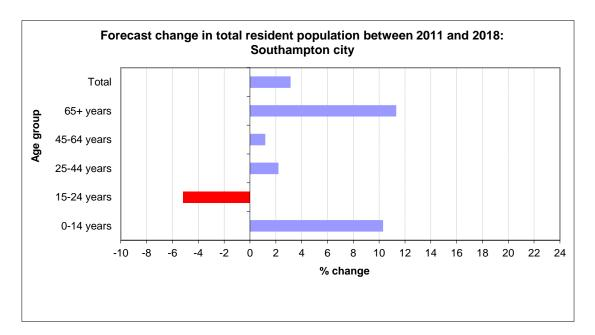
<sup>&</sup>lt;sup>6</sup> Southampton JSNA. September 2014

# 2.3 Population forecasts

There are many uncertainties around current and future population numbers. The Southampton JSNA currently uses data produced by Hampshire county council (HCC) but this does not yet incorporate the results of the 2011 Census (an update was expected in Spring 2013 and the Southampton JSNA will be updated accordingly). These forecasts are based on the planned completions of residential dwellings in the city and they predict an increase in dwellings of 4.8% between 2011 and 2018. Bargate and Woolston are the wards set to see the biggest increases in dwellings.

In Southampton, as nationally, average life expectancy is increasing and as a consequence more people are living longer. The fastest growing sector of the population is that aged 65 years and over. Forecasts made using known residential development plans predict the over 65s will rise by 11% between 2011 and 2018 whilst the number of people over 85 years is forecast to grow from 5,300 to 6,000, an increase of 13%. Longer term projections, based on past trends, predict a 42% increase in over 65s in Southampton between 2010 and 2035 with the number of residents in the city aged over 85 reaching 10,000 by 2035.





In 2011 there were 3,520 maternities to Southampton females resulting in 3,550 live births.

In 2011/12 47.2% of babies were being fully or partially breastfed at their 6-8 week check.

According to the HCC forecasts, the number of births will increase by 3.1% over the period 2011 to 2018. However, local monitoring of births at Southampton University Trust (SUHT) reveals that since 2004 births have actually been increasing at 3.5% a year on average. This suggests that, despite improvements in the HCC methodology and the use of local fertility assumptions, HCC may still be underestimating the very significant increases in fertility in the city. Between 2003 and 2011 general fertility rates in the city have increased from 49.3 to 63.4 per 1000 females aged 15-44. In 2010 Bitterne ward had the highest fertility rates in the city at 106.9 per 1000.

<sup>&</sup>lt;sup>7</sup> Hampshire County Environment Department's 2011-based alternative Southampton Small Area Population Forecasts

#### 2.4 Sexual orientation

Data from the ONS Integrated Household Survey in 2010/11 found 1% of adults surveyed identified themselves as gay or lesbian and a further 0.5% identified themselves as bisexual. In Southampton this would equate to 1,970 gay or lesbian adults and 990 bisexual adults. The survey found a larger proportion of men stating they were gay (1.3%) compared to women (0.6%).

# 2.5 Gender re-assignment

There are no official statistics nationally or regionally regarding transgender populations, however, the Gender Identity Research and Education Society (GIRES) estimated that, in 2007, the prevalence of people who had sought medical care for gender variance was 20 per 100,000. This equates to an estimated 50 people in Southampton.

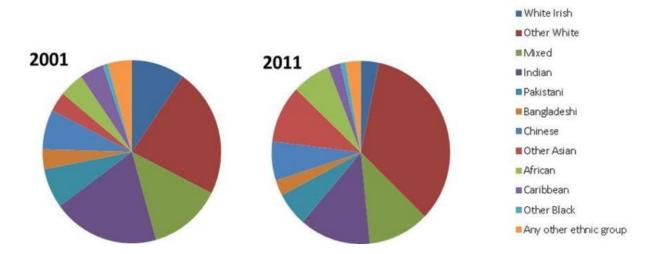
According to GIRES, 60% of those presenting with gender dysphoria actually underwent transition; of these 80% were assigned as boys at birth (now trans women) and 20% as girls (now trans men).

Gender variant people present for treatment at any age. The median age is 42.

The adults who present emerge from a large, mainly invisible, reservoir of people, who experience some degree of gender variance. GIRES estimate a prevalence of 600 per 100,000 which would equate to 1,440 people in Southampton.

# 2.6 Ethnicity and language

Southampton is a diverse city; in the 2011 census 77.7% of residents recorded their ethnicity as white-British, a considerable decrease from 2001 when 88.7% of residents put themselves in this category. The pie charts below show that since the 2001 census the biggest change has been in the 'Other white' population (which includes migrants from Europe); this has increased in last 10 years by over 200% (from 5,519 to 17,461).



Within Southampton there is much variation in diversity; in Bevois ward over half of residents (55.4%) are from an ethnic group other than white-British compared to 7.6% in Sholing. The annual school census in the city in 2012 revealed that 29.4% of pupils were from an ethnic group other than white-British.

Southampton has a higher proportion of households where no-one has English as their main language (7.7% compared to 4.4% nationally). There are 7,522 households in the city that fall into this category. The school census in 2012 found that 14.1% of school pupils had a first language other than English; a rise from 8.4% in 2007. In 2007 there were 427 pupils whose first language was Polish but by 2012 this had risen to 1,2828.

Map 6 (appendix L) shows Black & Minority Ethnic levels (BME) and maps pharmaceutical premises.

# 2.7 Religion

The following statistics for Southampton residents are taken from the 2011 Census.

Religion	Number	Percentage
Christian	122,018	51.5
No religion	79,379	
Religion not stated	16,710	7.1
Muslim	9,903	4.2
Sikh	3,476	1.5
Hindu	2,482	1.0
Buddhist	1,331	0.6
Other religions	1,329	0.6
Jewish	254	0.1

# 2.8 Household composition

The 2011 census revealed much about the way people live in Southampton. As expected from the large student population, the city has a higher proportion of single (never married) residents than nationally (45.3% compared with 34.6%). There were 11,283 households in the city consisting older people living alone.

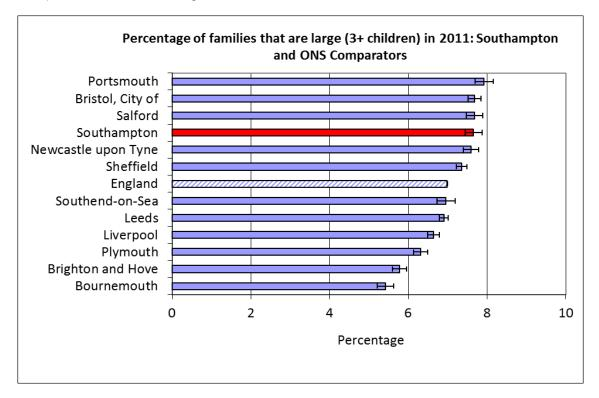
In 2011 there were 6,918 lone parent families in Southampton with dependent children; of these, 46.8% were not in employment (compared to 40.5% nationally) and the vast majority were female (over 91%).

Marital status for Southampton residents	Number	Percentage
Single (never married or never registered a samesex civil partnership)	88,491	45.3
Married	72,324	37.0
In a registered same-sex civil partnership	416	0.2
Separated (but still legally married or still legally in a same-sex civil partnership)	5,141	2.6
Divorced or formerly in a same-sex civil partnership which is now legally dissolved	17,827	9.1
Widowed or surviving partner from a same-sex civil partnership	11,335	5.8

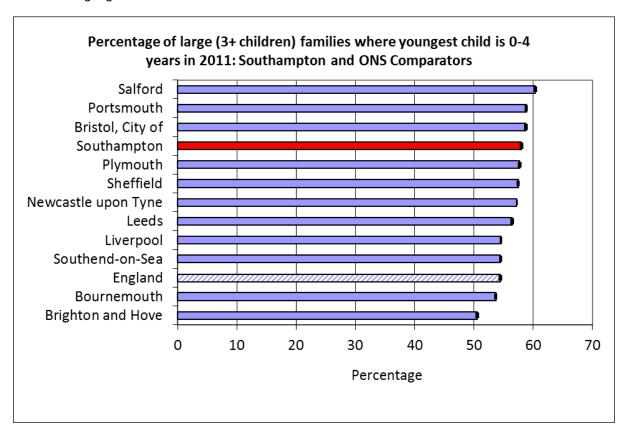
<sup>&</sup>lt;sup>8</sup> Southampton JSNA. September 2014

-

The 2011 Census data shows Southampton has a higher proportion of families that are large (3+ children) than the national average.



Compared to its statistical neighbours, Southampton has high proportions of families that are large, and large families where the youngest child is aged 0-4years, with only Portsmouth, Bristol and Salford being higher.



# 2.9 Housing

There are an estimated 98,400 homes in Southampton, the details of which are shown in the table below:

Tenure	NIIMPER	_	Percentage of total (National)
Owner occupied	52,000	53%	71%
Privately rented	23,400	24%	11%
Social housing (council and housing associations)	23,000	23%	18%
Total (all housing)	98,400	100%	100%

The Southampton city council private sector stock condition survey (2008) revealed that Southampton's private housing is exceptional because of the size of the private rented sector (over twice the national average).

The council was on track to ensure that all of the homes that it lets (over 18,000 properties) meet the Decent Homes Standard by December 2010. However, 28,400 private homes are non-decent (37.7% of all homes). An estimated 8,490 of these are occupied by vulnerable people (defined by the Government for this purpose as receiving a means tested benefit) and an estimated 16,000 fail to meet the basic level of insulation required in the Decent Homes Standard. 5,600 of these private homes are considered to have a severe excess cold hazard.

In 2008 the council estimated that 357 households living in council and housing association homes needed a larger home. In addition, it is estimated that between 3,000 and 3,600 households are living in overcrowded privately owned and rented homes. In 2006 12% of all households consider that they live in accommodation that is unsuitable for their needs. As at 1 April 2010, there were 16,042 households on the housing waiting list and with a typical wait of five to seven years for a one bedroom flat and six to seven years for a three bedroom house.

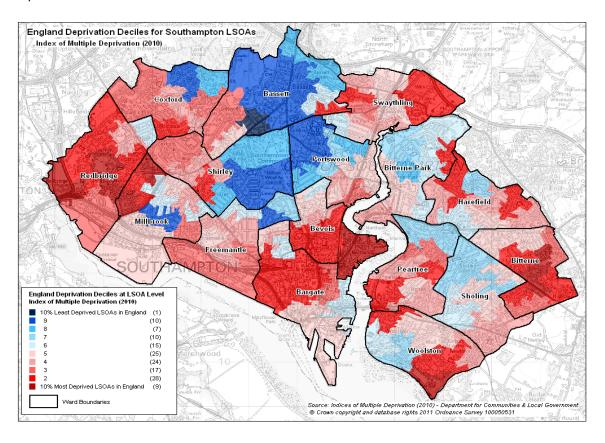
# 2.10 Homelessness

In Southampton city, the statutory homelessness rate was 1.89 per 1,000 households (2011/12), an increase from 1.76 per 1,000 households the previous year. This compares to a rate of 2.29 per 1,000 households in England in 2011/12 (with the previous year's rate of 2.03 per 1,000). Southampton's statutory homeless rate is ranked 7th within our 11 ONS peers.

Southampton's homelessness prevention strategy 2013/18 highlights that the impact of the recession on homelessness has not yet been fully realised in Southampton, partly due to the relatively low local house values and low interest rates. It notes a significant decline in homelessness applications and acceptances from 2003-2009 as a result of increased homelessness prevention and improved housing options for people at risk. It also describes the impact of homelessness rise since 2009 on households with dependent children. There has been a 68% increase in the number of households with dependent children accepted as homeless since that time. The figures for other priority need groups have either remained static or continued to fall since 2009.

# 2.11 Deprivation

As noted at the beginning of this section, deprivation is a significant issue in Southampton and is a wider determinant of health outcomes. The map below shows how the lower super output areas (LSOA) in Southampton score on the index of multiple deprivation (IMD) scale<sup>9</sup>. Better health outcomes are expected in those areas shaded in blue (the darker the blue, the better the outcomes), and poorer health outcomes are expected in those areas shaded in red, with the worst outcomes expected in those areas shaded in the darkest red.



Map 5 (appendix L) similarly shows the IMD and maps pharmaceutical premises

23

<sup>&</sup>lt;sup>9</sup> Department for Communities and Local Government, Indices of Deprivation 2010

# 3 General health needs of Southampton

In Southampton the JSNA is a comprehensive online resource. It aims to identify the 'big picture' for health and wellbeing through analysis of a wide range of data sets and through stakeholder and public engagement.

Maintaining a needs assessment is a dynamic iterative process rather than a product and builds on the first JSNA, published in 2008. The local data compendium lies at the heart of that process. The data will be used to inform future commissioning decisions and spending priorities. The data compendium will be regularly updated with current data during the lifetime of this second JSNA as new data sets and analysis become available. The JSNA also integrates the six key recommendations from Sir Michael Marmot's report *Fair Society Healthy Lives*<sup>10</sup>, probably the most important evidence based commentary on health for a generation.

All references to the JSNA within this document are to the version that was available on the Public Health Southampton website as of 3 September 2014.

The JSNA is arranged around 9 key themes for a healthier population. The PNA reflects these and identifies where the provision of pharmaceutical services can contribute towards them.

# 3.1 Theme 1 - improving economic wellbeing

An estimated 2000 households in the city do not have a bank account and around 16,000 households have no home contents insurance<sup>11</sup>. Around 6,500 households are without affordable credit<sup>12</sup> and approximately 1,800 people use loan sharks<sup>13</sup>.

The economic recession has had a marked impact on Southampton and its residents. In November 2010, there were a total of 18,790 claimants of out of work benefits in the city, 11.2% of the working age population<sup>14</sup>. This compares with a rate of 8.6% for the south east region.

The chart below shows that over the period from July 2009 to June 2010 the employment rate in Southampton fell significantly below the England average<sup>15</sup>.

<sup>&</sup>lt;sup>10</sup> February 2010 http://www.marmotreview.org/

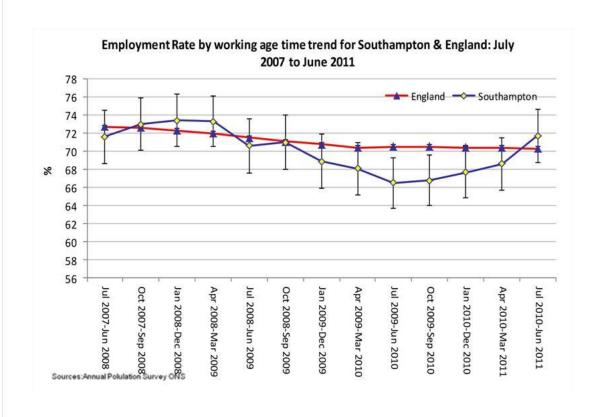
<sup>&</sup>lt;sup>11</sup> Estimated from Family Resources Survey 2007/2008 http://research.dwp.gov.uk/asd/frs/2007\_08/frs\_2007\_08\_report.pdf

<sup>&</sup>lt;sup>12</sup> 'Mapping the demand for, and supply of, third sector affordable credit' (Experian 2007) http://webarchive.nationalarchives.gov.uk/+/http://www.hm-treasury.gov.uk/d/research.pdf

<sup>&</sup>lt;sup>13</sup> Research & Information Southampton City Council 2010.

<sup>&</sup>lt;sup>14</sup> https://www.nomisweb.co.uk

<sup>&</sup>lt;sup>15</sup> Analysis of Worklessness in Southampton Final Report 2010, CLREA, University of Portsmouth report for Southampton City Council and SITES



In 2010 the average weekly gross earnings for a full-time employee in Southampton were estimated at £452.20. This compares poorly to Portsmouth and Hampshire, where the average earnings are £480.20 and £540.70 respectively<sup>16</sup>.

There are currently 5,627 people claiming jobseekers allowance in the city. This translates to over 19 unemployed people chasing a job in Southampton<sup>17</sup>.

The average house price in Southampton is nearly 8 times the average annual salary for residents 18.

# 3.2 Theme 2 – improving mental health

One in six of the adult population experiences mental ill health at any one time. Anxiety and depression are common conditions which can affect all age groups. Mental health conditions are poorly understood by the wider community and are often associated with fear and stigma and many people feel excluded from their communities and lack confidence in accessing mainstream resources.

Within this theme the JSNA focuses on three population groups:

- Children/young people
- Adults
- Older people.

<sup>&</sup>lt;sup>16</sup> Nomis – Annual Survey of hours and earnings 2010

<sup>&</sup>lt;sup>17</sup> Nomis – Job Seekers Allowance claimants and notified job vacancies as at May 2011 Southampton.

<sup>&</sup>lt;sup>18</sup> This is based on house price data from Land Registry for England and Wales as at December 2010, and Annual Survey of Hours and Earnings (ONS, July 2010).

# 3.2.1 Children and young people

Based on national prevalence rates by gender, and local population estimates, the JSNA identifies that there are nearly 5,500 (10.6%) children and young people with mental health problems in Southampton. The relative child deprivation in Southampton compared to England means this crude estimate is likely to underestimate the actual level of local need.

The JSNA states that the estimated number of children and young people with mental health problems will increase by 231 or 4.3% between 2012 and 2018. It anticipates that the greatest pressure will come from the 5 to 10 year old age range with an estimated 221 or 19.8% increase within that time period.

#### 3.2.2 Adults

According to the JSNA within Southampton there are:

- 2,758 people registered with their GP as having a severe and enduring mental illness (schizophrenia, bipolar disorder and other psychosis). This gives a crude prevalence rate of 1% which is significantly above the England rate of 0.8%.
- 13,800 people registered with their GP as having depression (with a diagnosis since 2006).
   This gives a crude prevalence rate of 6.6% which is slightly higher than the figure for England (5.8%).

Not everyone who has a mental health problem is registered with a GP or has a diagnosis so the true figure is likely to be significantly higher.

The JSNA states that it is estimated that the number of 18 to 64 year olds in the city with a common mental health disorder will rise from 26,562 in 2010 to 30,233 by 2030.

### 3.2.3 Older people

Evidence suggests that less than half of people with dementia have a formal diagnosis; so in Southampton we may expect the true number of dementia suffers to be 2,386 rather than the 1,376 recorded by GPs in 2012/13. A tool for estimating true prevalence and resources for improving diagnosis rates<sup>19</sup> calculates that of the estimated 2,386 people living with dementia in the city:

- 1,308 have mild dementia
- 778 have moderate dementia
- 300 have severe dementia

According to the JSNA it is estimated that there will be a 19% increase in the number of older people with dementia in Southampton between 2012 and 2020.

# 3.3 Theme 3 – early years and parenting

# 3.3.1 Low birth weight

Low birth weight among infants is strongly linked to poorer outcomes for children as they get older. There has been a fall in the percentage of live births classified as 'low birth weight' (below 2,500grams) from 7.1% in the 2003/04 to 2005/06 period to 6.1% in the 2008/09 to 2010/11 period,

<sup>&</sup>lt;sup>19</sup> Originally developed by NHS South of England and now available at <a href="https://www.dementiapartnerships.org.uk">www.dementiapartnerships.org.uk</a>

but because of the small number of events these rates are based on this change is not statistically significant.

The decline in low birth weight has been more rapid in those parts of the city with the highest levels of economic deprivation where case-loading midwifery teams are based. The rate has declined significantly in these areas from 9.0% to 6.6% over the same period and a narrowing of the gap compared to the rest of the city from 2.8 percentage points to 0.8 percentage points. In 2009 the Southampton low birth weight rate of 7.3% was lower than the national average of 7.5% and ranked 6th lowest out of our eleven statistical neighbours. This indicates that current provision is successfully reducing this problem.

# 3.3.2 Levels of caesarean versus normal births

Variations in the level of caesarean births relate more to the effective use of resources than need. The proportion of total births that were normal deliveries in 2010/11 was 60.5%. The proportion that were caesarean section was 22.7%, which is an increase of 2.3 percentage points on the previous year (SUHT) births and bookings data). To ensure good use of resources there is a drive to reduce unnecessarily high levels of caesarean assisted deliveries.

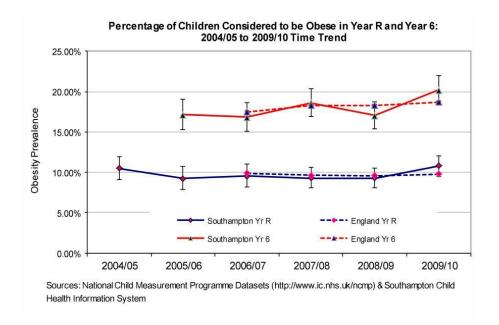
Caesarean birth rates are significantly lower within the most deprived areas compared to the rest of the city, although the gap is narrowing.

# 3.3.3 Breastfeeding initiation and maintenance

Year on year there has been a steady increase in the number of mothers initiating breastfeeding from 70.8% in the 2003/04 to 2005/06 period to 75.3% in the 2008/09 to 2010/11 period, with the greatest success in the areas of high deprivation, leading to a significant reduction in the health inequalities gap. The challenge is now to maintain breastfeeding after the neonatal period so that more women continue to breastfeed at 6-8 weeks and beyond.

#### 3.3.4 Smoking during pregnancy

Smoking during pregnancy is strongly associated with a number of health problems for new born children. There is evidence to suggest that the number of mothers smoking at midwifery booking has reduced a little from 24.3% in the 2003/04 to 2005/06 period to 19.8% in the 2008/09 to 2010/11 period. There are differences between different ethnic communities, with "White British" mothers having smoking rates significantly higher than the city average. Sure Start data shows that in the 2008/09 to 2010/11 period, 8.0% of mothers who smoked at the time of midwifery booking had a premature baby, which is significantly higher than 4.3% who did not smoke. 8.7% of mothers who smoked at the time of midwifery booking had a low birth weight baby, which is significantly higher than 3.8% of births to non-smoking mothers. Low birth weight often results in more intensive medical care, higher morbidity and delayed development in childhood.



#### 3.3.5 Childhood obesity

Obesity in childhood is closely linked to obesity in adulthood and a wide range of poor long term physical and mental health outcomes related to poor diet and low levels of physical activity. According to a city-wide survey during the Autumn of 2009, 11% of children in reception classes are overweight and a further 9% obese; this increases to almost 13% overweight by year 6 with 17% obese (i.e. 30% above normal weight). The prevalence of obesity for Year 6 children has reduced from 18.62% in 2007-08 to 17.03% in 2008-09, but has not reached the target of 16.51% set in the Local Area Agreement.

#### 3.3.6 Health education and exercise

The link between lack of physical activity and poor health outcomes is well documented. 2008-10 has seen a significant increase in the percentage of schools achieving and maintaining the Healthy Schools Standards. The majority (90%) of children and young people are offered two hours of high-quality PE and sport a week, and all Southampton schools have travel plans that encourage and promote active travel to and from school, which are increasing the percentage of children not travelling to school by car. Plans to extend the measurement from two hours of PE and sport within the curriculum to include an additional three hours of physical activity accessed through extended school and community provision are in progress.

# 3.3.7 Misuse of tobacco, alcohol and other substances by young people

Modelling has found that key groups of vulnerable young people who typically demonstrate higher levels of risk-taking behaviour are under-represented in treatment services e.g. young offenders, children looked after, young people with emotional and mental health issues, young people not attending school. Consultation with providers and service users found that services working with these young people lack the skills to be able to identify, assess and screen young people around their substance misuse. Partnership working to effectively support young people needs further development.

In the 2009 TellUs4 survey young people in Southampton self-reported drug and alcohol use above that of their counterparts nationally (10.7% of school-age young people compared with 9.8% nationally). Young people in Southampton are demonstrating problematic substance use at age 15

and until 2009/10 too few young people had received support through young people's substance misuse treatment services. Alcohol specific admissions to accident and emergency (A&E) for under 18s in Southampton are high compared to the national average and to most of the city's ONS peers.

At the end of 2010/11 the outcomes for young people in specialist substance misuse treatment continued to improve:-

- 106 young people were engaged in treatment in 2010/11, and
- 89% of these young people completed treatment in an agreed and planned way (the highest in the South East region)

The Health Related Behaviour Questionnaire reports 9% of year 6 students and 30% of year 10 students drinking alcohol in the last 7 days.

The Get Smart survey of sixth form students found that 87% of students had drunk alcohol in their life time. Of these, 46% were drinking at levels which suggest early signs of hazardous and harmful drinking. Spirits were favoured and increasingly so with age. 81% mostly drink with friends, drinking at parties with friends and family (59%), in friends' houses (50%) and/or at home (44%). For those under 18, alcohol was mainly acquired from friends and family (40%).

# 3.3.8 Teenage pregnancy

Southampton's 2009 under 18s conception rate was 49.2 per 1,000 females aged 15-17 years old. This equates to approximately 4.9% of the under 18 female population conceiving within 2009 (188 young women). The Southampton rate of teenage pregnancy has been consistently higher than the regional and national rates since the 1998-2000 baseline. However, by 2007-2009 the rates in Southampton had declined by 15.3% compared to a 10.7% decrease nationally.

Within Southampton there are seven wards with under 18 conception rates significantly higher than the national average but none of these are significantly higher than the city average. In the period 2006-08 there were 124 conceptions amongst girls aged less than 16. This is important in demonstrating that many of these conceptions were both unplanned and unwanted, and therefore might have been prevented through effective sex and relationships education support and access to contraception and sexual health provision.

Southampton's under 16 conception rate remains significantly higher than national and regional comparators (11.2 per 1,000 compared with 7.9 England average).

Secondary outcomes for teenage mothers under the age of 19 are monitored closely, and experience fluctuation given the small numbers of parents involved. SUHT births and bookings data shows however, there have been improvements within the past year in:

- breastfeeding rates
- smoking rates
- previous live births

These improvements must be maintained to impact upon not only the mother's health outcomes but those of her child.

## 3.3.9 Child dental/oral health

Dental health has been shown to be important in relation to other outcomes for children. Dental decay is a largely preventable disease and prevention would help ensure that children get the best start in life and facilitate the most effective use of NHS resources. Rates of children's dental health are poor compared to other areas in the country. In the 2006 dental survey of 5 year olds, 42% of over 2000 Southampton children surveyed had decayed, missing or filled teeth (DMFT) compared to 38% in England. There has been a significant change since 2006 in the way that dental surveys are conducted. Previously, a process of negative consent was used where children could be examined as long as the parent or guardian did not specifically object. Positive consent is now required so any child who does not return a consent form signed by a parent or guardian cannot be examined. In the most recent survey of 5-yr-olds in 2007, many children across the country, including Southampton, who were known to have high levels of dental decay did not return a signed consent form, thereby excluding them from the survey. The information collected locally and nationally was therefore unrepresentative of the population. This highlights the need for a better consent process to enable the collection of useful information.

Another more consistent indicator of children's dental health over the last few years is the number of children requiring dental extractions under a general anaesthetic. This has not changed, indicating that there has been no reduction in severe dental caries in the city's children.

# 3.3.10 Emotional well-being

Emotional well-being is important in minimising the risk of children and young people making poor choices in relation to their long term well-being. The percentage of children who enjoy good relationships with their family and friends in Southampton is lower than the national average (53% compared to 56%), and below all of our statistical neighbours. The emotional well-being of children in care is also lower than the national average (as calculated through the strengths and difficulties questionnaire). The assessment of the effectiveness of local Children and Adolescent Mental Health Services (CAMHS) resulted in them achieving the maximum score in 2010/11 (based on having a full range of services, age appropriate provision, 24 hour care and full range of early intervention support).

# 3.4 Theme 4 – taking responsibility for health

#### 3.4.1 Smoking

Although smoking prevalence has decreased nationally, a wide disparity still exists across regions and Southampton compares less favourably both to the region and the country as a whole, making smoking a public health priority. The prevalence of smoking in the city is 22.6% compared to the national average of 20%. 16.6% of pregnant women in the city smoke at the time of delivery compared to the national average of 13.2%, putting both their own health, and the health of their baby, at risk. In addition, smoking rates are higher among the city's routine and manual workers with rates of 30.3% in Southampton compared to 29.7% nationally.

Men living in Southampton have significantly lower healthy life expectancy than the national average (61.1 years compared with 63.2 years), and smoking is one of the main causes for this. More people die from smoking related deaths in Southampton than the national average (236 per 100,000, compared to 210.6 in England). Deaths from lung cancer and chronic obstructive pulmonary disease are also higher than the national average, and more people are admitted to our hospitals with smoking related illnesses.

Smoking causes a considerable burden for our health services, impacting on primary care and also increasing the number of hospital admissions, especially in the winter months. 1,746 per 100,000 admissions to hospital in 2010-2011 were directly attributable to smoking. The cost to the local health economy is estimated by Action on Smoking and Health (ASH) to be £1.48m. The cost of treating children who are affected by smoking within the home is estimated to be £10 million, while hospital admissions cost a further £13.6 million. To try to reduce the significant economic burden of smoking on local NHS services, there is local investment in the improving fitness for surgery programme, which is an initiative that provides help to people to stop smoking for 4 weeks before having non-urgent (elective) surgery. There is also a need to ensure that smoking cessation is integrated into clinical pathways. A high level commitment is required within acute and mental health trusts to support the tobacco cessation agenda in order to realise the potential of the fitness for surgery Initiative to reduce bed days and post-operative complications.

# 3.4.2 Obesity

Levels of obesity in both reception and Year 6 children were 9.6% and 20.4% in 2012/13 respectively; these figures are higher than the England average (9.3% and 18.9% respectively). The prevalence of both overweight and obesity amongst reception pupils is 22.3%, and amongst Year 6 pupils is 34.5% in 2012/13, both again higher than the England average (22.2% and 33.3% respectively).

For Year 6 children, those children living in the most deprived groups have a significantly higher prevalence (21.9%) compared to those living in the least deprived groups (12.7%).

In Southampton 64.8% of adults are estimated to be overweight or obese which is not significantly different from the national average of 63.8%. However, the proportion of adults recorded as obese on GP registers in the city is 9.5% which is significantly lower than the England average of 10.7%. However physical activity amongst adults in Southampton is at higher levels than the national average and higher than most of the city's Office of National Statistics (ONS) peers.

#### 3.4.3 Sexual health

#### 3.4.3.1 Sexually transmitted infections (STIs)

In 2012, a total of 2,475 acute STIs were diagnosed in Southampton residents, with the distribution varying considerably across the city. The most commonly diagnosed STI was chlamydia, followed by anogenital warts and herpes.

Of the 2,475 acute STIs diagnosed in Southampton in 2012:

- 59% were in people aged 15-24 years
- 7% were in Black/Black British people (compared to 2% of population)
- 19% were in people born overseas
- 13% for cases in men where sexual orientation recorded were among men who have sex with men (MSM)

In Southampton, an estimated 10.8% (9.6% nationally) of women and 12.3% (12% nationally) of men presenting with an acute STI at a genitourinary medicine (GUM) clinic became re-infected with an acute STI within twelve months.

Southampton does not perform well when compared against other areas in England; it is ranked 43 out of 326 local authorities, where 1 has the highest rates. In 2012, the rate of acute STIs for Southampton was 1,049 per 100,000 residents compared to 804 per 100,000 for England.

The highest rate of STI diagnoses in Southampton is in the 15 to 24 age group. This is likely to reflect not only a greater burden of infections in this age group due to more frequent unprotected sex but also higher ascertainment due to targeted testing of young people.

In 2012, Southampton performed poorly on chlamydia diagnostic rates compared to its national comparators. Although the rate has increased in 2013, achieving the target of 2,300 diagnoses per 100,000 remains a significant challenge for Southampton.

In Southampton 20% of the population is aged between 15 and 24 years, compared to 13% in England. Forecasting tools predict that by 2018, the size of the 20 to 24 age group will decrease by up to 10% in Southampton, but even so, this group will still represent the largest proportion of the population. As this younger age group is most susceptible to STIs, strategic planning must take population projections into account.

### 3.4.3.2 Human immunodeficiency virus (HIV)

In Southampton, 308 (1.95 per 1,000) residents aged 15 to 59 are accessing HIV care. An estimated 22% of people with HIV are not diagnosed; therefore the total number of people with HIV is likely to be closer to 400. In 2012, 144 more individuals were accessing HIV care compared to 2005, an increase of 89%.

Late diagnosis of HIV is associated with a ten-fold increase in risk of death in the first year of diagnosis compared to those diagnosed early. Of those Southampton residents diagnosed with HIV, 47.4% had a late diagnosis, this is compared to 52.3% nationally and the city is ranked third out of its comparators (where 1 is best outcome).

#### 3.4.3.3 Teenage pregnancy

Under 18 conception rates have declined significantly in Southampton from a peak of 63.7 (2001-03) to 48.6 (2009-11) per 1,000 females aged 15 to 17. However, Southampton has significantly higher rates compared to England. In 2011 there were 170 conceptions to under 18 females in Southampton.

In the city 41.2% of under 18 conceptions led to an abortion in 2011, this is compared to 49.3% nationally and has been consistently lower than the England average for the last few years.

Teenage conception rates are significantly higher than the England average in the following wards:

- Redbridge
- Millbrook
- Freemantle
- Woolston
- Bitterne

In the past three years, smoking (37.3% compared to 18.8%) and breastfeeding (54.5% compared to 75.9%) rates for teenage mothers in Southampton are significantly worse for teenage mothers compared to the rest of the city.

# 3.4.3.4 Termination of pregnancy

In Southampton 939 abortions were carried out in 2012, this is a crude rate of 15.5 per 1,000. This rate is lower than the England average but not significantly so.

In the city, 79.3% of NHS abortions are performed under 10 weeks gestation, this is a significantly higher proportion compared to the England average of 77.5%.

Southampton has a lower rate of repeat abortions compared to England for all ages (25.2% compared to the national average of 36.9%).

# 3.5 Theme 5 - living with long term conditions and maximising the quality of life

In Southampton disability free life expectancy is lower than the national average at 60.9 years for men and 63.4 years for women, compared with 61.7 years and 64.2 years respectively. Disability free life expectancy highlights inequality in the average number of years a person could expect to live free of an illness or health problem that limits their daily activities.

Many long term health conditions increase markedly with age; consequently the effect of the aging population on the prevalence of these diseases in Southampton is significant.

# 3.5.1 Levels of disability among children and young people

There are an estimated 1,900 children and young people (4.3%) living in Southampton with moderate or severe disabilities. These disabilities are generally chronic and limiting and include:

- Learning disabilities,
- Physical disability,
- Autistic spectrum disorders and
- Sensory disorders.

The most common is moderate learning disabilities (33% of all recorded disabilities). The majority of children and young people recognised as having learning difficulties are of school age and attend mainstream schools (80% with moderate or severe disabilities).

Data on disability living allowance claimants amongst the under 16s shows that rates in Southampton have not changed significantly over the past few years. In 2002 rates in Southampton were significantly higher than the national rates but since then the national rates have increased and there is now no significant difference.

# 3.5.2 Levels of disability among adults

The number of adults aged 18 to 64 with physical disabilities receiving services in 2008 was 1,235. Estimates and projections of the number of disabled people in the city have been produced using national prevalence rates applied to local population data; these suggest there may be around 11,000 working-age adults with a moderate physical disability and a further 3,000 with a serious physical disability living in Southampton. By 2030 there are projected to be over 16,000 adults of working age with a moderate or serious physical disability in Southampton.

# 3.5.3 Coronary heart disease (CHD)

In 2009/10 there were 7,242 people on CHD registers in Southampton giving a crude prevalence rate of 2.8%. The modelled estimate of CHD is higher at 9,822 giving a crude rate of 3.9%. Both sources of data suggest Southampton has lower rates of CHD than many of its ONS peers but these rates take no account of differences in age profile. Looking at locality rates is misleading because of this

fact. For example, the North and Central locality has significantly lower rates than elsewhere in the city but this will be partly due to the large number of students living here. Over the 2004/05 to 2009/10 period there has been a very slight downward trend in CHD prevalence both nationally and locally.

# 3.5.4 Atrial fibrillation (AF)

AF is recognised as a key risk factor for stroke and is the most common form of cardiac arrhythmia which is more prevalent in older age. Early detection of AF with treatment reduces the likelihood and severity of stroke. In March 2011 GP quality and outcomes framework (QOF) data showed 3,011 people registered with AF which equates to a raw prevalence rate of 0.012% against a national raw prevalence rate of 0.014%.

#### 3.5.5 Stroke

Stroke accounts for around 165 deaths a year (9% of total deaths) in Southampton and causes a disproportionate amount of disability. Many strokes are preventable, with primary prevention offering the greatest potential for achieving benefits in value for money.

In March 2011 GP QOF data showed 3,721 people being cared for with stroke or transient ischaemic attacks.

# 3.5.6 Hypertension

Hypertension or high blood pressure contributes to cardiovascular disease (CVD), strokes, renal disease, vascular disease including aortic aneurysms, and yet shows few, if any symptoms until the disease is advanced. In March 2011 there were 26,606 people on hypertension registers in Southampton, giving a raw prevalence of 0.11%. However, the modelled estimate of hypertension predicts that there are 54,907 sufferers across the city.

# 3.5.7 Kidney disease

In March 2011 GP QOF data showed 7,140 people on GP disease registers with chronic kidney disease (CKD). The prevalence of diagnosed CKD amongst people aged 18 years and over in Southampton is 3.3% (compared to 4.2% in the ONS comparator group) although this varies from 0.2% to 8.2% by Southampton GP practices. This variation between practices will include differences in underlying risk factors including practice population and thresholds for CKD testing. In general CKD increases markedly with age, with the most common risk factors are cardiovascular disease, hypertension and diabetes. These often coexist with other factors such as obesity, coming from a lower socioeconomic group and from a minority ethnic group, particularly Black and Asian.

# 3.5.8 Diabetes

In 2009/10 there were 9,970 people on GP diabetes registers in Southampton which gives a crude prevalence rate of 3.8%, significantly lower than the England rate of 4.3%. Much diabetes is undiagnosed and modelled estimates of the true underlying prevalence put the total burden in the city at nearly 14,000 people (a crude rate of 6.4%).

Applying current national prevalence rates to Southampton's population projections results in a forecast increase in the number of people aged 65+ with diabetes from 3,852 in 2010 to 5,214 in 2030 as a result of changing demography alone. This takes no account of the fact that the actual prevalence rates of diabetes are also set to increase.

# 3.5.9 Chronic obstructive pulmonary disease (COPD)

In March 2010 there were 4,573 people on QOF COPD registers in Southampton. This represents a crude prevalence rate of 1.7% which is significantly higher than the England rate and about average compared to Southampton's ONS peers.

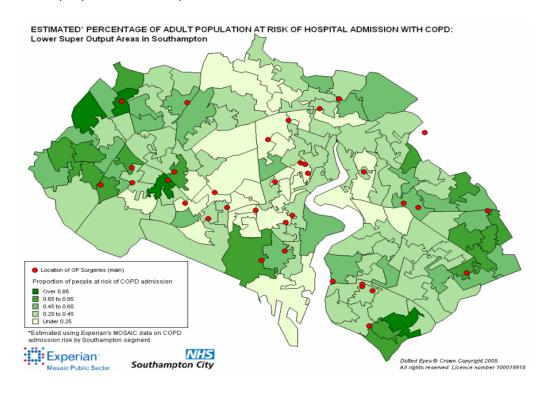
However, there is a disparity between disease prevalence estimates from large surveys, in particular the Health Survey for England, and the number of patients diagnosed and registered in QOF. In response to this disparity, the Eastern Region Public Health Observatory has developed a model to estimate COPD prevalence down to GP practice level. For Southampton city as a whole this model estimates there are 8,723 people with COPD which gives a crude prevalence of 3.5%.

It should however be noted that the model is supplied with various caveats about the assumptions that have gone into it. For example for practices with a population that significantly differs from a 'typical' population the assumptions of the model may not apply and discrepancies may occur.

For the city as a whole, the ratio between the estimated prevalence of COPD using the ERPHO model and the QOF registered prevalence is 1.9. North and Central locality has the highest ratio at 2.38 indicating that the estimated prevalence is higher than the registered prevalence. This is, however, probably related to the skewed demography of this area as a large number of students live here.

The British Lung Foundation used MOSAIC population segmentation data to predict which lifestyle types are most at risk of future hospital admission with COPD. They then used this information to pinpoint which primary care trusts have the highest proportions of predicted COPD admissions. Through this work Southampton was identified as one of the COPD 'hot spots'.

Public Health Southampton has replicated this work locally using Southampton-specific MOSAIC data; the map below shows which areas of Southampton are estimated to have the highest proportions of people at risk of hospital admission due to COPD.



# 3.5.10 Asthma

In 2009/10 there were 15,725 people on GP asthma registers in Southampton giving a crude prevalence rate of 6.0% which is not significantly different from the national average of 5.9%. However, in previous years rates in Southampton were slightly higher than nationally and, it is only since 2007/08 that the gap has closed. Within the city, crude asthma prevalence rates are significantly higher in the West locality, whilst they are significantly lower than the city average in the North & Central locality.

### 3.5.11 Neurological conditions

In England 8 million people are estimated to have a neurological condition, and over half a million people are newly diagnosed with neurological conditions each year.

The national prevalence of Parkinson's disease is 200 per 100,000 and for multiple sclerosis its 100-120 per 100,000. Applying these rates to Southampton's population would give 470 people with Parkinson's and 260 people with multiple sclerosis in the City. Robust local data is currently not available.

Dementia is one of the main causes of disability in later life ahead of cancer, CVD and stroke. Data from GP QOF registers shows that in March 2011 there were 1250 people with diagnosed dementia, although the actual number of sufferers is likely to be higher. Applying national prevalence rates to the local population gives an estimated 2,490 dementia suffers in the over 65 age group. This is projected to rise to nearly 3,700 by 2030.

The number of people with neurological conditions is likely to grow sharply in the next two decades due to improved survival rates, improved general health care and infection control, increased longevity and improved diagnostic techniques.

# 3.5.12 Sight loss

Sight impaired (SI) and severe sight impairment (SSI) replace the terms partially sighted and blind for registration purposes. The GP registered population in 2009/10 identified 875 people with severe sight impairment, equating to 0.33% of patients registered with a GP in the city. There were 638 registered blind people (SSI) and 730 registered partially sighted (SI) people known to the city council on 31 March 2010, making a grand total of 1,368 people. This represents a 5.5 % increase in two years.

# 3.5.13 Hearing loss and deafness

Infants in Southampton have their hearing checked within hours of birth through the newborn infant screening programme. In March 2011 there were around 177 children aged a few months to 17 years supported by specialty teachers of the deaf.

The number of adults registered as deaf in Southampton is 290, which gives a rate of 1.23 per capita, which is slightly higher than England at 1.09. The number of people registered as hard of hearing is 1,025, a rate of 4.33 per capita and slightly higher than the 3.02 average for England. However, city council figures suggest that the number of hearing impaired in Southampton is 1,333 as at 31 March 2010. Using Medical Research Council methodology based on prevalence by age group of an average hearing loss (in the better ear) of 35dB or greater we estimate that 19,273 people would benefit from a hearing aid in our GP registered population.

#### 3.5.14 Cancer

In 2009 there were 1,963 deaths in Southampton and 29% of these were caused by cancer. New cases of cancer are measured using an age standardised incidence rate (per 100,000 population). The rate of incidence of all cancers in England is 374 per 100,000 but in Southampton it is significantly higher still at 417. In the under 75 age group the figures for England and Southampton are 296 and 329 per 100,000 respectively. Rates of breast, prostate and colorectal cancer in Southampton are not significantly different from the England average, although lung cancer rates are significantly higher. In March 2011 there were 2,924 people diagnosed and on GP disease registers living with cancer in Southampton.

Lung cancer continues to be one of the most common cancers in Southampton. In 2009 there were 488 deaths from cancer amongst city residents and of these 125 were caused by lung cancer.

Bowel cancer is the second most common cause of cancer death following lung cancer. In 2009 there were 52 deaths in the city from colorectal cancer. In 2008 the Bowel Cancer Screening Programme was introduced for 60 to 69 year olds in the City and extended to include people up to 74 years of age in 2010. This programme offers screening every two years to men and women within this age group. In March 2011 around 60% had taken up this offer, but uptake varies between 30% and 100% across GP practice populations. Work is being undertaken to encourage those elements of the population to take up this screening offer to enable earlier diagnosis and treatment. 9 out of 10 people will survive bowel cancer if caught early enough.

In Southampton the overall uptake rate for breast cancer screening as at March 2009 was 71.9%, which was significantly lower than the national average.

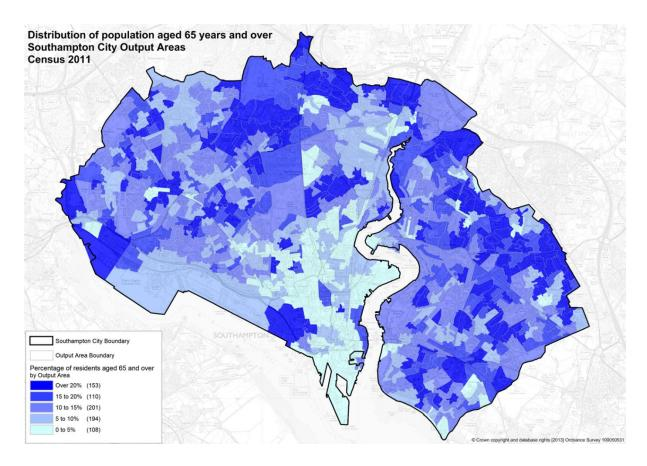
Every year, 2,000 women are diagnosed with cervical cancer in the UK and sadly, approximately 800 die. It is a disease that often affects women in the middle years of life. Infection with human papilloma virus is responsible for 70% of cases. The introduction in 2008 of a vaccine against human papilloma virus (HPV) for teenage girls promises to markedly reduce the incidence of this disease in the future.

The uptake of this vaccine in the City has been good. 93% of Year 8 girls received the first vaccination and 88.8% their third vaccination and completed this programme. A catch up programme for girls and young women up to age 18 years has been completed. Vaccinations take place in educational establishments by school nurses. This vaccination programme will not however eliminate the necessity of cervical screening for which the uptake in the city is below that for England and its ONS peers. In the future when women have their cervical screen the smear will be tested for HPV as part of a national addition to this programme.

Worryingly the incidence of malignant melanoma is increasing in Southampton and exposure to ultraviolet radiation, including that from tanning beds and lamps, is the single most important avoidable cause.

### 3.6 Theme 6 - more years, better lives and end of life care

The 2011 Census recorded 30,800 residents in Southampton aged over 65 years. The map below shows the distribution of these older people across the city. The proportions are lower in the central areas of the city where there is a large student population.



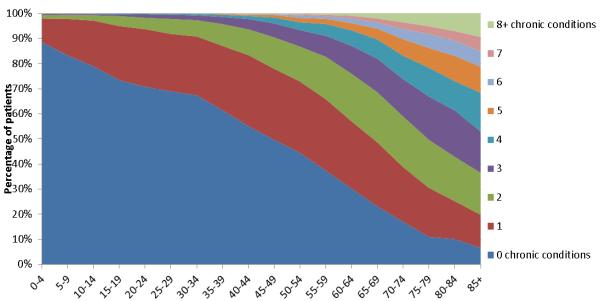
The demand for joint replacements due to disease and/or injury is rising. Over the period 2006/07 to 2011/12 there was a 47% increase in the rate of admissions for hip replacement in Southampton.

The Older People's Atlas produced by the West Midlands Public Health Observatory<sup>20</sup> provides a useful snap shot of indicators at local authority level. It shows that older people in Southampton are having worse than average outcomes for several key indicators, particularly around falls. Long term conditions in later life tend to become more frequent and complex, requiring more reactive and proactive health and social care although it is recognised that many long term conditions can be self-managed with the right telehealth care provision.

Data from 12 practices in Southampton have been analysed to investigate how the number of chronic conditions increases with age. As the chart below shows, 85% of people aged over 65 have at least one chronic condition and 30% of them have more than four; among the over 85s the equivalent figures are 93% and 47%.

<sup>&</sup>lt;sup>20</sup> http://www.wmpho.org.uk/olderpeopleatlas/

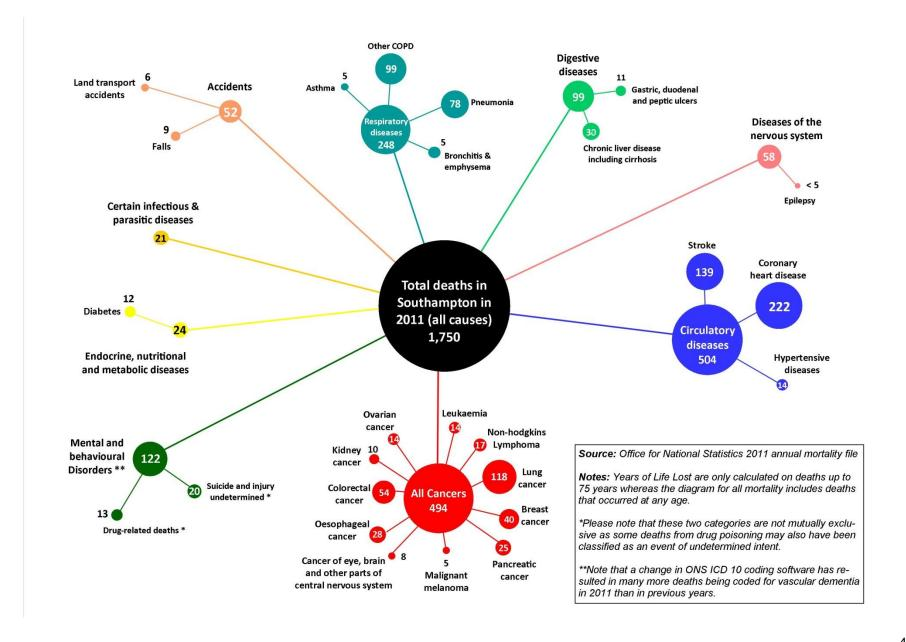
# Multiple chronic conditions by age: for 12 practices in Southampton City



Source: ACG Tool extract September 2012

In 2011 there were 1,750 deaths registered in Southampton's resident population and of these cancer was responsible for 28.2%, coronary heart disease 12.7% and other circulatory diseases 16.2%. Around 55.4% of these deaths occurred in an acute hospital setting, 12.9% in a nursing/care home and 25.7% in the individuals own home.

The diagram below illustrates the main causes of death for Southampton residents as defined by the International Classification of Diseases v10 (ICD-10).



Carers are a critical, and often under-recognised and under-valued resource in caring for vulnerable people. The 2011 Census revealed that in Southampton, 8.6% (or 1 in 12) of the population provides some form of unpaid care, ranging from 1 hour per week to over 50 hours per week. This represents 20,263 people in the city. There is no significant difference in the proportion of people providing unpaid care in 2011 compared to 2001. The proportion of the population who are carers was lower in Southampton than in all its ONS peers, apart from Portsmouth.

Of those who provide care in Southampton, most provide 1-19 hours per week. Almost a quarter of carers provide 50 hours of care or more each week. The number of people providing 50 hours or more of care has increased marginally, but significantly, in Southampton since 2001 from 1.9% of the population to 2%. This is equivalent to 4,802 people.

# 3.7 Theme 7 – creating a healthier environment

Prior to the mid-1980s asbestos was widely used in the ship-building industry. Exposure to asbestos is the leading cause of a cancer called mesothelioma which can affect the tissues covering the lungs or the abdomen. Southampton's ship-building heritage means that we need to be aware of this possible risk even though mesothelioma is a relatively rare cancer. Over the period 2009-11 there were an average of 12 deaths per year to Southampton residents from mesothelioma.

Nationally mortality from mesothelioma is expected to peak in 2016 and then to decline rapidly. Rates in Southampton will be monitored by the public health team.

Active transport has benefits for health in terms of reducing the risk of chronic disease such as coronary heart disease or stroke and improving mental health and well-being. However, the 2011 census showed that 61.0% of employed residents in Southampton were travelling to work by car or van (either as driver or passenger). This is an increase from the 2001 rate of 59.8% but is a lower rate than the England figure of 62.0% and average compared to Southampton's ONS peers. In 2011 only 4.7% of Southampton residents used a bicycle as their main method of travelling to work but the proportion that walked had increased to 16.5% from 13.3% in 2001.

#### Main method of travel to work by Southampton residents: 2001 and 2011<sup>21</sup>

Method of travel to work	% of residents aged 16-74 who were in work		
	2001	2011	
Work mainly at or from home	6.6	3.3	
Underground, metro, light rail, tram	0.1	0.1	
Train	2.0	2.9	
Bus, minibus, coach	11.4	9.3	
Taxi	0.4	0.5	
Motorcycle, scooter or moped	1.5	1.1	
Driving a car or van	52.9	54.3	
Passenger in a car or van	6.9	6.7	
Bicycle	4.3	4.7	
On foot	13.3	16.5	
Other method of travel to work	0.5	0.8	

<sup>&</sup>lt;sup>21</sup> 2001 and 2011 Censuses, ONS

-

### 3.8 Theme 8 - improving safeguarding for children and vulnerable adults

Thresholds and referral processes have been thoroughly reviewed and improved to ensure that more referrals are appropriate and that timely interventions are made. However, the levels of children and young people who are subject to safeguarding support either as children in need, children and young people in care, or subject to a Child Protection Plan have risen sharply since 2008, more quickly than either nationally or among most comparable areas. Numbers of Child Protection Investigations (Section 47 enquiries) have risen from a baseline of 30 per month in September 2008 to 113 per month in September 2011, with an average level per month of just under 136 over the six months May 2011 to October 2011. In relation to racially motivated harassment of children and young people at Southampton schools, there has also been an improvement from 209 reported incidents in schools in 2007/08 to 155 in the academic year 2008/09, though there has been a reported increase of 33% in Special Schools over the same period.

Abuse of older people is a hidden and often ignored problem in society, and many older people are too frightened to report its presence or may be unaware that it is happening. In 2004 it was estimated at least half a million older people were experiencing abuse at any one time. However, the actual prevalence remains difficult to identify. Locally, the reporting of abuse against older people and other vulnerable adults has increased significantly in the last few years. It is likely that this is the result of increased awareness amongst both professionals and the public, but it is not known whether prevalence is increasing simultaneously.

Certainly as the population lives longer therefore the numbers of people living with complex health and social care needs increases, unless there are significant changes in society, the potential for increased need for safeguarding adult's services exists. Safeguarding Adults must be considered as everybody's business and the education and raising of awareness must continue.

# 3.9 Theme 9 - protecting people from threats to health

Health protection includes (but is not confined to) communicable disease, environmental health hazards/contamination and extreme weather conditions. As Southampton is a port city there are particular threats to health posed by the large scale movements of goods and people through the port.

### 3.9.1 Tuberculosis (TB)

Cases of TB in Southampton are rising. In 2010, the rate per 100,000 population of new TB notifications in Southampton was 12.1, under the national average. This figure rose to 23.4 per 100,000 in 2011, mainly due to the existence of a large and growing cluster of cases.

In 2011, there were 51 cases resident in Southampton recorded onto the enhanced TB surveillance system. This represents an approximate 63% increase in cases since 2010. In 2011, 33 cases completed treatment, of whom, less than five were known to misuse alcohol or to be homeless. Five or fewer are recorded as having received directly observed therapy, all of whom have completed treatment. At the time of writing the JSNA there were two clusters of TB in Southampton, both of which have genetic links to cases across the country.

#### 3.9.2 Hepatitis C

Public Health England has produced a tool for estimating the prevalence of Hepatitis C in a local population based on national rates<sup>22</sup>. Using this tool, there are an estimated 553 people living in Southampton with Hepatitis C virus.

Locally there are two other sources of direct measures of Hepatitis C prevalence amongst the local population of drugs users. One source is a local audit of around 95 shared care patients who are drug clients who are stable and no longer injecting. The audit was completed in 2013 and found a 20% prevalence of Hepatitis C.

The other local source of data is the unlinked anonymous monitoring survey of people who inject drugs. In 2011/12 this found a higher prevalence of Hepatitis C at 48.5% as would be expected amongst a higher risk group.

### 3.9.3 Healthcare associated infections (HCAI)

Between April 2008 and March 2012 there were less than 5 cases of meticillin-resistant staphylococcus aureusis (MRSA) each quarter amongst the population registered with GPs in Southampton.

During April 2012 to April 2013 there were, on average, 6 cases of *clostridium difficile* per month amongst people registered with Southampton GPs.

#### 3.9.4 Vaccine preventable disease

Between April 2010 and March 2013 there were 294 possible and confirmed cases of Mumps amongst Southampton residents. Young adults are particularly affected with 75% of cases being in the 15-29 age group. Mumps is commonly seen amongst University students. The reasons for this are manifold. University students mainly comprise the cohort of children who were born prior to the introduction of 2 doses of measles, mumps and rubella (MMR) vaccines in the national schedule. Additionally, over time vaccine immunity wanes and the opportunities for social interaction provided by University student life provides a good environment for mumps virus to spread.

There were just 9 cases of suspected Rubella infections reported in Southampton city residents between April 2010 and March 2013 – none of which were confirmed and a majority of which tested negative.

In Southampton the number of confirmed and suspected pertussis cases was only around 5 per year in 2010 and 2011 rising to 46 in 2012. With the introduction of pertussis vaccine for pregnant women, and the associated awareness increasing, numbers appear to be falling again in 2013.

Although there have been no confirmed cases of Measles in Southampton city residents since March 2010, a drop in coverage rates for MMR vaccine nationally and locally in the late 1990s and early 2000s (when concern around the discredited link between autism and the vaccine was widespread) means the potential for cases and consequently outbreaks is currently at its highest.

### 3.9.5 Pandemic flu

The UK is planning for the worst case scenario in terms of pandemic flu, which would see a clinical attack rate of 50% amongst the population. Of those affected 2.5% of the population may die as a

<sup>&</sup>lt;sup>22</sup> http://www.hpa.org.uk/Topics/InfectiousDiseases/InfectionsAZ/HepatitisC/EpidemiologicalData/

result. Extrapolating these figures to Southampton's population would mean an estimated 118,450 people could become symptomatic and 2,961 people could die.

#### 3.9.6 Port health

As noted earlier the port handled 41 million tonnes of cargo and almost one million cruise passengers in 2008. Food and people now travel over far greater distances than ever before, creating the conditions necessary for widespread and rapidly occurring outbreaks of disease. Infectious diseases such as cholera persist and return, and recent decades have shown an unprecedented rate of emergence of new zoonoses within the UK.

It is anticipated that container volumes and shipping movements will continue to grow but accurate projections are somewhat difficult in the current economic climate. It is also anticipated that the number and details of intervention will also increase in line with the effects of climate change, food fraud and adulteration which have clear implications for food production, food security and food safety.

Southampton city council continually assesses resource threats and requirements and delivery outcomes.

# 4 Identified patient groups - particular health issues

The following patient groups have been identified as living within the HWB's area:

- Those sharing one of more of the following Equality Act 2010 protected characteristics,
  - Age:
  - Disability which is defined as a physical or mental impairment, that has a substantial and long-term adverse effect on the person's ability to carry out normal day-to-day activities;
  - Gender reassignment;
  - Marriage and civil partnership;
  - Pregnancy and maternity;
  - Race which includes colour, nationality, ethnic or national origins;
  - religion (including a lack of religion) or belief (any religious or philosophical belief)
  - Sex:
  - Sexual orientation.
- University students
- Port workers and visitors
- Veterans
- Homeless

Whilst some of these groups are referred to in other parts of the PNA, this section focusses on their particular health issues.

# 4.1 Age

- Health issues tend to be greater amongst the very young and the very old
- The number of chronic conditions increases with age: data from 12 GP practices in Southampton was analysed showing that 85% of people aged 65+ have at least one chronic condition and 30% of them have more than four (amongst the over 85's the equivalent figures are 93% and 47%).
- A higher proportion of older people in Southampton rely on input from social services than is the case nationally (5.2% compared with 3.8%).

# 4.2 Disability

- There is a strong relationship between physical and mental ill health; being physically disabled can increase a person's chances of poor mental health and vice versa
- Co-morbidity of disabling conditions

# 4.3 Gender re-assignment

- A survey of 889 people who had personal experience of transgender healthcare found that rates of mental ill health were high.
- Transgender individuals can face discrimination and harassment; they may be possible targets for hate crime

# 4.4 Marriage and civil partnership

 Domestic violence (mainly against women) is an issue in Southampton. In the last two years 450 referrals have been made to Multi Agency Risk Assessment Conferences because victims are at high risk of serious injury or death.

# 4.5 Pregnancy and maternity

There are many common health problems that are associated with pregnancy such as backache, constipation and sleeplessness. Additionally there are health issues such as morning sickness that are specific to pregnancy.

### 4.6 Race

- Ethnic differences in health are most marked in the areas of mental wellbeing, cancer, heart disease, HIV, TB and diabetes1.
- An increase in the number of older BME people is likely to lead to a greater need for provision of culturally sensitive social care and palliative care.
- BME populations may face discrimination and harassment and may be possible targets for hate crime

# 4.7 Religion and belief

- Possible link with 'honour based violence' which is a type of domestic violence motivated by the notion of honour and occurs in those communities where the honour concept is linked to the expected behaviours of families and individuals.
- Female genital mutilation is related to cultural, religious and social factors within families and communities although there is no direct link to any religion or faith. It is a practice that raises serious health related concerns.
- There is a possibility of hate crime related to religion and belief

### 4.8 Sex

- Male healthy life expectancy in Southampton is 61.1 years which is significantly lower than the national average of 63.2 years.
- Inequalities in health are also greater for men in the city; there is a difference in life expectancy of 9.4 years for men from the most deprived 10% compared to those from the least deprived (the gap for women is 5.8 years).
- Domestic violence (mainly against women) is an issue in Southampton. In the last two years 450 referrals have been made to Multi Agency Risk Assessment Conferences because victims are at high risk of serious injury or death.

# 4.9 Sexual orientation

- Gay or lesbian individuals may be possible targets for hate crime
- Certain sexual health issues may be more prevalent in gay and lesbian populations e.g. gay men are in a higher risk group for HIV.
- Research suggests that gay and lesbian people may be less likely to be screened for certain conditions meaning problems are not picked up as early as they could be.

- Mental illness, such as depression and anxiety, is more common amongst lesbian, gay and bisexual people.
- Research has shown that lesbian women tend to drink more alcohol than straight women and gay men and lesbians generally take more drugs and are more likely to smoke than heterosexuals.

# 4.10 University students

- Mumps
- Chlamydia testing
- Meninaitis
- Contraception, including EHC provision
- Mental health problems are more common among students than the general population

### 4.11 Port workers and visitors

Infectious diseases

## 4.12 Veterans

In common with other areas of the country, routinely collected local data for veterans in Southampton are extremely limited. Consequently for the Southampton veterans' health needs assessment national data was used. The following data are taken from the veterans' health needs assessment dated September 2012.

Applying estimates of the national veteran population obtained from survey data from the Royal British Legion (RBL) and the ONS gives an estimated 18,433 to 21,277 veterans living in the city. Most veterans are estimated to be in the older age groups, with 26 to 30% aged 65-74 years old, and 30 to 35% aged 75+ years.

The RBL suggests that between 2005 and 2020, the UK veteran population will reduce by 35% nationally. Although the overall number of veterans is projected to decline, the proportion of veterans aged 85 years and over is projected to increase. This is likely to be a reflection of the last veterans of the National Service cohort moving through the age profile, as well as increasing longer life expectancy within the UK population as a whole. However, there are increased proportions in age groups 16-24 years and 25-34 years due to the majority of personnel leaving the Armed Forces each year being in the younger age groups. There is also an unquantified impact of reductions in overall Service numbers (put in place after the RBL and ONS surveys) which may lead to personnel leaving sooner than expected. The health needs of younger veterans are likely to differ significantly from those in older age groups.

Between 2007 and 2027, ONS predicts a 50.4% reduction in the size of the veteran population in England. Much of this reduction results from declines in the oldest age groups with a disproportionate number of deaths in these age groups compared to the in-flow of new veterans each year. Once again, this has implications for the age profile of veterans in future, although the average age of the national veteran population is likely to remain older than that of the general population.

The Hampshire Health Record identifies 1,013 ex-service personnel in the 21 Southampton practices that link to it – a prevalence of just 0.65% amongst the 16+ years population.

In July 2011, 890 people were in receipt of an occupational pension under the Armed Forces Pension Scheme. The largest proportions of these veterans live in SO16 and SO19 which are the postcode districts covering the West and East/South localities in Southampton. These localities include some

<sup>&</sup>lt;sup>23</sup> http://www.publichealth.southampton.gov.uk/Images/Veterans'%20Needs%20Assessment%20May'12.pdf

of the city's most deprived areas. These two postcode districts also contained the majority of the 390 people in receipt of a war disablement pension (115 and 110 respectively).

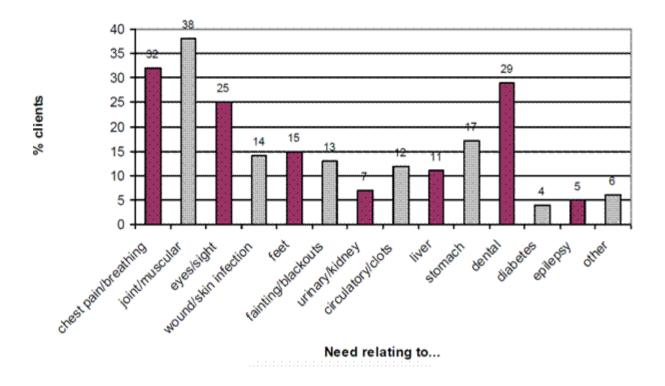
A recent review of health and social factors affecting veterans suggest that overall the health of the veteran population is comparable to that of the UK's general population<sup>24</sup>. A study by the RBL in 2005 includes self-reported health information from veterans and the wider ex-service community (including dependents). With this caveat, when compared to the UK general population, significantly higher prevalence was reported for the ex-service community for the following conditions:

- Musculo-skeletal
- Cardiovascular
- Respiratory
- Mental health, particularly depression, anxiety and alcohol abuse
- Sight
- Hearing

#### 4.13 Homeless

Homeless Link completed a nationwide study of the health needs of homeless people which showed that 82% of homeless people have the physical health needs set out in the chart below<sup>25</sup>. Of these, 56% were long term health needs which compares to 29% in the rest of the population.

# Physical health needs of homeless people: results from a national audit



<sup>&</sup>lt;sup>24</sup> Fear N, Wood D, Wessely S for the Department of Health. *Health and social outcomes and health services experiences of UK military veterans - a summary of the evidence*. London: November 2009. Available at: <a href="http://webarchive.nationalarchives.gov.uk/20130107105354/http://www.dh.gov.uk/prod\_consum\_dh/groups/dh\_digitalassets/@dh/@en/@ps/documents/digitalasset/dh\_113749.pdf">http://www.dh.gov.uk/prod\_consum\_dh/groups/dh\_digitalasset/dh\_113749.pdf</a>

<sup>&</sup>lt;sup>25</sup> The Health And Wellbeing Of People Who Are Homeless: Evidence From A National Audit (2010)

Other key findings of this audit included:

- 72% reported one or more mental health needs a rate almost two and a half times as great.
- 77% smoke compared to 21% of the general population. Only half of smokers in the audit (55%) had been offered smoking cessation advice.
- 52% indicated they used one or more type of illegal drug.
- 4% indicated they currently inject drugs.
- 75% consume alcohol, and around half of these indicated this was weekly consumption or less frequent. However 20% of clients said they drank more than 4 times per week (the frequency considered harmful by DH). A third of these clients said they consume 10 or more units each time they drink, which suggests very harmful levels of alcohol consumption.

In addition, homelessness is a key risk factor for TB due to the transmission risks of sleeping rough or in overcrowded accommodation.

# 5 Provision of pharmaceutical services

Necessary services, for the purposes of this PNA, are defined as:

- access to essential services provided at all premises on the pharmaceutical list,
- essential services provided by pharmacies and DACs during standard 40 core hours in line with their terms of service as set out in the 2013 regulations, and
- advanced services

# 5.1 Necessary services: current provision within the HWB's area

There are 44 pharmacies included in the pharmaceutical list for the area of the HWB, operated by 19 different contractors. Of these, 31.8% are owned by independent contractors (defined as owning five or less pharmacies within England) and 68.2% by multiple contractors (those owning six or more pharmacies).

Over the last four years there has been a 2% increase in the number of pharmacies owned by independent contractors. This differs from the national picture where since 2006-07 the proportion of pharmacies in England owned by multiple contractors has increased from 58.9% to 61.4%.

Of these 44 pharmacy premises, forty operate standard 40 core hours. [Supplementary hours and the 4 premises providing services for 100 core hours are considered in section 5.3]. There are no distance selling premises within the HWB's area.

There is one DAC within the area of the HWB.

There is a statutory requirement to provide a map of the premises providing pharmaceutical services. In addition, the HWB commissioned a suite of maps to inform the PNA. These can be found at appendix L. Any reference to a Map by number throughout this PNA is a reference to a map in that appendix. Appendix M provides a numbered index table to mapped premises.

Map 1 shows the location of the pharmacy and DAC premises within the HWB's area. It should be noted that due to the proximity of some pharmacies some icons may reflect the location of two contractors.

In 2013/14 93.38% of items<sup>26</sup> prescribed for Southampton residents were dispensed by contractors within the HWB's area.

As can be seen from the table below the number of pharmacies within the HWB's area has remained relatively static since 2010/11 with just one new pharmacy opening since 1 March 2010. This indicates that up to September 2012 applicants were unable to demonstrate that new premises were either necessary or expedient. The preceding PNA did not identify the need for new premises and since September 2012 no applicant has successfully demonstrated that there would be unforeseen benefits in approving an application for new premises.

<sup>&</sup>lt;sup>26</sup> The number of items dispensed differs from the number of prescription forms as a prescription form may contain more than one item.

Year	Number of community pharmacies	Prescription items dispensed per month (000)s	Population (000)s Mid 2007	Pharmacies per 100,000 population
2007-8	40	243	231	17
2008-9	40	254	235	17
2009-10	40	266	235	17
2010-11	43	274	237	18
2011-12	43	283	236	18
2012-13	44	290	236	19

There has been a small increase in the number of items dispensed per month (approximately 3% per annum since 2010/11) which has been absorbed by the existing contractors.

# 5.1.1 Access to premises

Map 2 shows that the majority (99%) of Southampton residents live within 1.6km, in a straight line, of a pharmacy.

However, very few people will ever travel in a straight line from their home to a pharmacy. A more useful measure therefore is how long it takes for people to access a pharmacy by foot, car and public transport.

Map 7 analyses the average drive times to pharmacies. As can be seen from the map, 98.6% of residents can access a pharmacy by car within 5 minutes and everyone can access a pharmacy within 10 minutes. This position doesn't change during peak times as can be seen from Map 9.

Access to a pharmacy out of peak times improves such that everyone can access a pharmacy within 5 minutes, by car. Map 8 refers.

According to 2011 census data, car ownership within Southampton is as follows:

- 28,996 households do not have a car or van (29.5%)
- 43,938 have one car or van
- 20,099 have two cars or vans
- 3,969 have three cars or vans
- 1.252 have four cars or vans

For those households where there is no car available during the day it is necessary to look at how easy it is to access a pharmacy by public transport and on foot.

Two maps look at the how long it takes to get to a pharmacy using public transport; Map 10 between 9am and 1pm, and Map 11 between 2 and 5pm on a typical weekday. Both maps show that 99.2% of the population is able to access a pharmacy within 20 minutes using public transport.

There will be a cohort of the population who do not have access to a car or van and are unable to afford public transport. Map 12 analyses how long it takes to walk to a pharmacy.

From the map it can be seen that 99.2% of the population is able to walk to their nearest pharmacy within 30 minutes.

The public survey received 281 responses with 63% being from females and 36% males. The percentage of respondents increased with age, 60% being 56 or over. They provided the following insights into accessing pharmaceutical services:

- 39% use the same pharmacy while 51% use different premises but visit one most often
- People use a pharmacy because it's close to home (70%), close to the doctor (56%) or shops (23%)
- People usually get to a pharmacy by walking (57%) or by car (43%)
- Access takes less than 5 minutes (40%) or 5 to 15 minutes for 55% or the respondents
- 78% rated access as easy with 20% rating it as OK
- Typically, during the week 75% found access convenient during the day rising to 85% before 9am and 94% in the evening. Saturday was typically 65% during the day with Sunday 40%.

#### 5.1.2 Access to services

Whilst the majority of people will visit a pharmacy during the 8.30am to 6pm period, Monday to Friday, following a visit to their GP, there will be times when people will need to access a pharmacy outside of those times. This may be to have a prescription dispensed after being seen by the out of hours GP service, or it may be to access one of the other services provided by a pharmacy outside of a person's normal working day.

Map 3 shows when pharmacies and the DAC are open based on their core and supplementary opening hours<sup>27</sup>. Appendix N provides a numbered index table and the opening times of mapped premises.

In summary there are:

- Seven pharmacies open seven days a week (includes the four 100 hour pharmacies)
- 15 pharmacies open Monday through to Saturday
- 18 pharmacies open Monday through to Friday, and part of Saturday
- Four pharmacies that open Monday to Friday.

The DAC is open Monday to Friday and part of Saturday.

Map 13 identifies pharmaceutical premises with Southampton ward boundaries and complements the historic map at the beginning of section 2.

Whilst the normal working hours that a GP practice is obliged to be available to patients is 08:00 until 18:30 Monday to Friday, a number of practices offer extended hours both before and after these times including on a Saturday morning. In summary, for 2014/15 there are the following extended hours for primary medical provision:

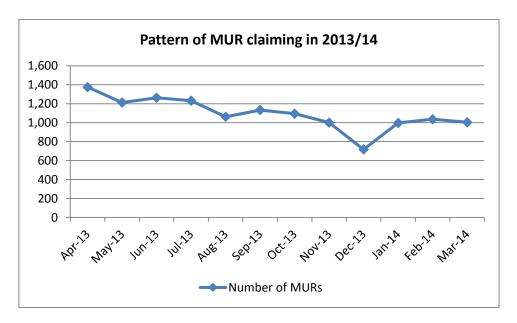
- Monday to Friday there are a small number of GP practices open in the morning typically 07:30 until 08:00;
- Monday to Thursday there are evening clinics provide by a number of GP practices on some evenings with Monday providing the highest provision:
- On Saturday morning there are clinics provided by a number of GP practices at varying hours between 08:00 and 13:00.

<sup>&</sup>lt;sup>27</sup> As at 23 July 2014.

### 5.1.3 Access to MURs

Appendix N provides a numbered index table of mapped premises and indicates those providing Advanced Services.

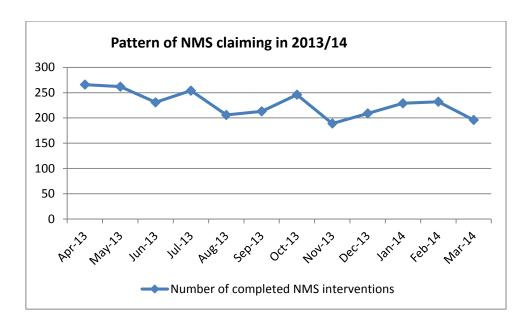
In 2013/14 a total of 13,523 MURs were provided by 41 of the pharmacies with only four pharmacies claiming for the maximum number of MURs. The graph below shows the pattern of claiming throughout the year for all pharmacies.



Up to 400 MURs can be provided at each pharmacy, giving an overall maximum number of 17,600 per annum. However with three pharmacies not providing the service the actual number of MURs that could have been undertaken is 16,400.

# 5.1.4 Access to NMS

In 2013/14 a total of 2,733 NMS interventions were provided by 38 pharmacies. The graph below shows the pattern of claiming throughout the year.



Unlike for MURs there is no nationally set maximum number of NMS interventions that may be provided in a year. However the service is limited to a specific range of drugs and can only be provided in certain circumstances and this therefore limits the total numbers of eligible patients.

Over the year there was a gradual reduction in the provision of this service but this may reflect the uncertainty of the future of this service. It is currently due to come to an end on 31 March 2015; however this may change following discussions between NHS England and the Pharmaceutical Services Negotiating Committee (PSNC).

## 5.1.5 Access to stoma appliance customisation

Ten of the pharmacies in the area customised just over 400 stoma appliances in 2013/14<sup>28</sup>. This low level of activity reflects the specialist nature of the provision of appliances and it would be expected that this service is provided by DACs specialising in the provision of stoma appliances. The only DAC in the area did not provide this service in 2013/14; however this is because they do not provide stoma appliances.

### 5.1.6 Access to AURs

No pharmacy within the area provided this service in 2013/14 and neither did the DAC.

### 5.1.7 Access to enhanced services

At the time of writing this PNA NHS England only commissioned one enhanced service from pharmacies in 2014/15 – provision of flu vaccinations. It was not known which pharmacies will provide this service nor whether it will continue beyond this year's flu season.

The HWB recognises that this position may be mitigated by locally commissioned services and the public survey identified access and familiarity with services offered by pharmacists. For example, respondents were aware pharmacies offered stop smoking services (73%), alcohol advice (35%), treatment for minor ailments (45%), flu vaccination (45%), various health checks (typically 35% to

<sup>&</sup>lt;sup>28</sup> This figure will not be accurate as once a contractor starts to provide this service they are paid for each customisable appliance that they dispense, irrespective of whether or not they did customise it. This is recognised in the level of fee that is paid.

50%) and various contraception (typically 50% to 75%). People were less familiar with Chlamydia tests (18%) and Anticoagulation checks (13%).

### 5.1.8 Access to pharmaceutical services on public and bank holidays

NHS England has a duty to ensure that residents of the HWB's area are able to access pharmaceutical services every day. Pharmacies and DACs are not required to open on public and bank holidays, or Easter Sunday, although some choose to do so. NHS England asks each contractor to confirm their intentions regarding these days and where necessary will direct a contractor or contractors to open on one or more of these days to ensure adequate access.

# 5.2 Necessary services: current provision outside the HWB's area

#### 5.2.1 Access to essential services and DAC equivalent services

The map in the section above shows the location of the pharmacies around the border of the HWB's area.

Patients have a choice of where they access pharmaceutical services; this may be close to their GP practice, their home, their place of work or where they go for shopping, recreational or other reasons. Consequently not all the prescriptions written for residents of Southampton were dispensed by the pharmacies within the city. As noted in the previous section, the vast majority of items were dispensed by contractors within the HWB's area. However, 242,102 items (6.61%) were dispensed outside of the HWB's area by a total of 2,494 different contractors. An analysis of these contractors indicates that:

- 2,072 dispensed 10 items or less
- 322 dispensed between 11 and 100 items
- 138 dispensed between 101 and 1,000 items
- 34 dispensed 1,001 items or more

As may be expected of the 34 contractors that dispensed 1,001 items or more, 26 are located in Hampshire. The remaining contractors were spread throughout England.

It should be noted that although there is a DAC within the HWB's area the vast majority of items dispensed by DACs was done outside of the area. This reflects the specialist nature of DACs who generally focus on a specific range of appliances and provide a nation-wide delivery service.

#### 5.2.2 Access to advanced services

Information on the type of advanced services provided by pharmacies and DACs outside the HWB's area to residents of Southampton is not available. When claiming for advanced services contractors merely claim for the total number provided for each service. The exception to this is the stoma appliance customisation service where payment is made based on the information contained on the prescription. However even with this service just the total number of relevant appliance items is noted for payment purposes.

It can be assumed however that residents of the HWB's area will be able to access the advanced services from contractors outside of Southampton.

#### 5.2.3 Access to enhanced services

It is not possible to identify the number of Southampton residents who access enhanced services from pharmacies outside of the HWB's area. This is due to the way that pharmacies are paid. However residents of the HWB's area may access the flu vaccination enhanced services from contractors outside of Southampton.

# 5.3 Other relevant services: current provision

Other relevant services are pharmaceutical services there are not defined as necessary, see section 5.1, but have secured improvement or better access to pharmaceutical services.

Other relevant services, for the purposes of this PNA, are defined as:

- essential services provided at times by pharmacies beyond the standard 40 core hours (known as supplementary hours) in line with their terms of service as set out in the 2013 regulations,
- essential services provided during core hours by pharmacies obliged to open at least 100 core hours in line with their terms of service as set out in the 2013 regulations, and
- Enhanced services

#### 5.3.1 Other relevant services within the HWB's area

There are 4 pharmacies providing a minimum of 100 core hours.

There are supplementary hours provided by those obliged to provide 40 core hours.

The totality of these hours covers evenings, Saturday and Sunday. The data on opening hours provided by NHS England is shown in appendix N and mapped at Map 3.

# 5.3.2 Other relevant services provided outside the HWB's area

Whilst there are pharmacies outside of the HWB's area providing pharmaceutical services during hours that may be regarded as providing improvement or better access, it is a choice of individuals whether to access these as part of their normal lives. None are specifically commissioned to provide services to the population of Southampton.

### 5.3.3 Other relevant services

Whilst the HWB consider Enhanced Services as providing an improvement or better access to pharmaceutical services, none are commissioned by NHS England. The HWB is mindful of local commissioned services as described in section 6.

# 5.4 Choice with regard to obtaining pharmaceutical services

As can be seen from sections 5.1, 5.2 and 5.3, the residents of the HWB's area currently exercise their choice of where to access pharmaceutical services to a considerable degree. Within the HWB's area they have a choice of 44 pharmacies, operated by 19 different contractors, and one DAC. Outside of the HWB's area residents chose to access a further 2,494 pharmacies, although only 34 of those appear to be on a regular basis. In addition they chose to use three DACs.

## 5.5 Future provision – necessary and other relevant services

#### 5.5.1 Housing and development

Any planned new residential developments are dispersed across the existing urban area and minimal in scale. There are no known future developments that are likely to significantly alter demand for pharmaceutical services.

# 5.5.2 Primary Care developments

There are no planned primary care developments that will impact on pharmaceutical service provision.

# 5.6 Themes on access and services from the public

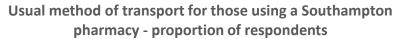
The public and patient engagement referred to in section 1.6.3 sought to gain information on access to pharmaceutical services. There is a general theme that most people use the same pharmacy all or most of the time, with the proximity to home or the doctors being the main reason cited (see table below). There are other reasons relating to the specific pharmacy that include, amongst others, easy access, customer service and a feeling of trust that the customer is looked after.

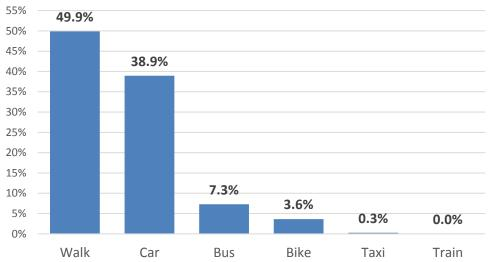
Answer Choices:	Responses:	
Use different pharmacies but visit one most often	52.48%	169
Use the same pharmacy all of the time	38.51%	124
Use different pharmacies and none more frequently than any other	9.01%	29
Total Respondents:		322

When asked if there is a more convenient or closer pharmacy that for some reason they didn't use, 30% of the respondents said 'Yes', citing the following as reasons for not doing so:

Answer Choices:	Responses:	
The service is too slow	44.12%	30
I have had a bad experience in the past	41.18%	28
They don't have what I need in stock	27.94%	19
It is not easy to park	22.06%	15
It's not open when I need it	17.65%	12
There is not enough privacy	16.18%	11
It's not wheelchair/baby buggy friendly	2.94%	2
Multiple option responses totalling:		117

When accessing the pharmacy themselves, 41% said it took less than five minutes with only 5% indicating more than 15 minutes. Overall, getting to a pharmacy was deemed easy (77.60%), OK (21.14%) and difficult (1.26%) by those who responded. Their mode of access is shown in the graph below:





In providing free text comments, the theme of access times was frequently mentioned, with the following requested:

- Better opening hours
- Longer opening hours
- 24 hour opening alongside supermarket 24 hour opening
- Stay open over lunch hour
- Before 9 a.m. opening hours during the week
- Each shopping area should have a pharmacist and one or two open all night.

The most convenient time for the 307 respondents to use a pharmacy is during the morning and afternoon periods, where historically GP surgeries are open. However, the evening period until 8pm is popular with a lesser number of people identifying late evening and early morning (before 9am) as convenient. Responders could choose more than one period as shown in the table below:

	Normal weekday	Saturday	Sunday	Total Respondents
Before 9am	84.38%	46.88%	32.81%	
	54	30	21	6
Between 9am and noon	75.11%	72.15%	40.51%	
	178	171	96	23
Between noon and 2pm	73.33%	67.88%	46.67%	
	121	112	77	11
Between 2pm and 5pm	75.92%	62.83%	43.46%	
	145	120	83	1:
Between 5pm and 8pm	94.23%	50.00%	34.62%	
	147	78	54	1:
After 8pm	93.55%	56.45%	41.94%	
	58	35	26	

When three-quarters of respondents could not access their usual pharmacy they went to another. The majority of the remainder waited until that pharmacy was open. In order to access information on

the pharmacy, such as opening times and services, searching the internet was the most common answer (67.6%) with some form of direct communication still rating highly.

The table below summarises respondent's knowledge and use of additional NHS services offered by pharmacies and those discussed with the pharmacist. The majority responded that they had not received advice from pharmacies on smoking (90.5%), alcohol (96.2%), their weight (83.1%) or heart disease (82.9%) but didn't feel they needed it.

	Yes, and the advice was welcome	Yes, but I wasn't interested	No, and I would like some advice	No, and I don't need advice	l can't remember	Total
Smoking	<b>5.10%</b> 15	<b>2.04</b> %	<b>1.36</b> %	<b>90.48</b> % 266	<b>1.02</b> %	294
Alcohol	<b>0.34</b> %	<b>0.69</b> %	<b>1.72%</b> 5	<b>96.22</b> % 280	<b>1.03</b> %	29′
Your weight	<b>3.39</b> % 10	<b>1.36</b> %	<b>9.15%</b> 27	<b>83.05</b> % 245	<b>3.05</b> % 9	29
Heart disease	<b>4.79</b> % 14	<b>0.34</b> %	<b>7.88</b> % 23	<b>82.88</b> % 242	<b>4.11</b> % 12	292

In providing free text comments, the theme of offering additional services more generally was frequently requested:

- Treat very minor injuries
- Short counselling service
- Free cholesterol testing
- Free body fat measurements
- · Hearing and Sight testing
- Over-the-counter asthma inhalers
- Ordering prescription by computer for home delivery
- Internet orders for repeat prescriptions with home delivery.

The knowledge of respondents in respect of free NHS services varied indicating that some services may need to be more widely promoted. However, only a small percentage had found need to use the various services available as shown in the table below:

	I know they offer this service	l didn't know this service was on offer	I have used this service	Tot
Stop smoking help	73.36%	25.18%	1.46%	
	201	69	4	2
Alcohol advice	35.97%	63.64%	0.40%	
	91	161	1	2
Help watching your	41.38%	57.85%	0.77%	
weight	108	151	2	2
Heart health check ups	35.00%	64.62%	0.38%	
	91	168	1	2
Cholesterol check ups	40.60%	58.65%	0.75%	
	108	156	2	2
Blood pressure check	46.67%	52.22%	1.11%	
ups	126	141	3	2
Morning after pill	54.03%	44.35%	1.61%	
morring area pin	134	110	4	2
Anticoagulation (blood	14.17%	85.42%	0.42%	
thinners) checks	34	205	1	2
Gluten free foods	34.01%	65.18%	0.81%	
Gluten free foods	34.01%	161	0.01%	2
			44.040	
Medicine reviews	<b>40.82</b> %	<b>47.57</b> %	<b>11.61</b> %	2
				_
Chlamydia tests and treatment	<b>19.23</b> %	<b>80.34</b> % 188	0.43%	2
Treatment for minor ailments	<b>45.59</b> %	<b>49.04</b> %	<b>5.36</b> %	2
allments	119	128	14	
Disposal of injecting	42.34%	56.45%	1.21%	
equipment	105	140	3	2
Flu vaccination	46.25%	51.38%	2.37%	
	117	130	6	2
Diabetes check ups	39.69%	58.75%	1.56%	
	102	151	4	2
Home delivery	72.22%	22.96%	4.81%	
	195	62	13	2
Head lice treatment	53.20%	44.80%	2.00%	
	133	112	5	2
Contraception supply	68.70%	28.05%	3.25%	
	169	69	8	2
Condoms	75.10%	22.86%	2.04%	
	184	56	5	2
Dreanancy testing	62.04%	36.33%	1.63%	
Pregnancy testing	152	36.33%	1.63%	2

# 5.7 Contractor questionnaire results

The contractor questionnaire was issued to all 44 pharmacies and one DAC in Southampton HWB area. This resulted in 16 responses (36%), with all responding they dispense all types of appliances.

In addition, the respondents identified whether they were regarded as a healthy living pharmacy as below:

Healthy living pharmacy	Total
Yes	5 (31.3%)
Currently working towards HLP status	7 (43.8%)
No	4 (25%)

**Premises**: When asked if the pharmacy premises included a consultation area, all responded that they did (see table below). All had an enclosed room for this purpose.

On site consultation	Total	
Available (including wheelchair access) on the premises	15 (93.8%)	
Available (without wheelchair access) on premises	1 (6.3%)	

**Advanced services**: Pharmacies confirmed which services they currently provide or if they intended to provide them in the near future. The majority of pharmacies either provide, or soon will be able to provide, the MUR and NMS services. Stoma customisation services and AURs are also provided, but to a lesser extent given the specialised nature of these services. The table below summarises the responses.

Advanced service	MUR	NMS	AUR	Stoma
Yes	16 (100%)	16 (100%)	3 (18.8%)	5 (31.3%)
Soon			3 (18.8%)	3 (18.8%)
No			10 (62.5%)	8 (50%)

**Enhanced and locally commissioned services**: Pharmacies confirmed which services they currently provide and gave expressions of interest in providing new services.

The following services were identified as being provided or willing to be provided as either enhanced services (commissioned by NHS England) or locally commissioned services (Local Authority or CCG) by the number of pharmacies indicated:

Service	Providing	Willing to Provide
Supervised Administration	12	4
Needle and Syringe Exchange Service	8	8
Sharps disposal service	7	7
minor ailments scheme	7	9
supplementary prescribing	7	3
anti-coagulant monitoring	7	7
Gluten free food supplies	8	8
On Demand Availability of Specialist Drugs Service	8	7
Smoking Cessation Counselling Service	12	4
Chronic heart disease (CHD)	7	8
Cholesterol service	6	8
NRT voucher service	8	8
NHS Health Checks	8	7
Independent prescribing service	6	7

Medicines Assessment & Compliance Support Service	9	6
Parkinson's disease service	7	6
Dementia/ Alzheimer service	7	7
Depression	7	6
Epilepsy service	7	7
Allergy testing	7	8
Hypertension	6	8
HIV service	6	6
HPV service	6	10
Heart failure service	7	7
Diabetes service	7	8
anti-viral distribution service	7	8
Asthma & COPD	7	7
Care Home Service	7	7
Obesity management (adults and children)	7	8
Medication Review Service	8	7
MUR Plus/Medicines Optimisation Service	7	8
Phlebotomy service	7	5
Out of hours services	5	5
Emergency Hormonal Contraception Service	10	6
Contraceptive Service	8	7
Chlamydia testing service	9	7
Chlamydia treatment service	7	9
Hepatitis service	6	7
Gonorrhoea	5	7
H. pylori	6	7
HbA1C	6	6
Seasonal Influenza Vaccination Service	12	4
Childhood vaccinations	6	9
Alcohol service	5	8
Schools service	7	7
Prescriber support service	7	7
Patient Group Direction Service	8	5
Home delivery service	9	5
Travel vaccines	6	8
Language access service	7	8

# Non-NHS services

Of the pharmacies that completed the questionnaire:

- All provide a prescription collection service
- 93% provide a free delivery service (criteria may apply)
- One has a chargeable delivery service

Pharmacies have staff that speak a number of languages, other than English, these include: Afrikaans, Arabic, Bulgarian, Chinese, Congolese, Dutch, French, Hindi, Italian, Pashtu, Polish, Punjabi, Romanian, Somalian, Spanish and Urdu.

# IT facilities

IT facilities available to staff are variable; however all have full or restricted access to the internet. The majority are able to use documents in Word, Excel or PDF formatted documents.

The following responses were received in seeking to establish whether the pharmacy was electronic prescription service (EPS) enabled:

EPS 2 enabled	Total
Release 1 enabled	10 (62.5%)
Release 2 enabled	15 (93.8%)
Intending to become release 1 enabled within the next 12 months	0 (0%)
Intending to become release 2 enabled within the next 12 months	1 (6.2%)
No plans for EPS at present	0 (0%)

# 6 Other NHS services

The following NHS services are deemed, by the HWB, to affect the need for pharmaceutical services within its area:

- Hospital pharmacies reduce the demand for the dispensing essential service as prescriptions written in the hospital are dispensed by the hospital pharmacy service.
- Personal administration of items by GPs as above this also reduces the demand for the
  dispensing essential service. Items are sourced and personally administered by GPs and/or
  practice nurses thus saving patients having to take a prescription to a pharmacy, for example
  for a vaccination, in order to then return with the vaccine to the practice so that it may be
  administered.
- GP out of hours service.
- Services commissioned by Southampton city council all of these services remove the need for sexual health enhanced services to be commissioned by NHS England from pharmacies.
- Sexual health services provided by a variety of organisations all of these services remove the need for sexual health enhanced services to be commissioned by NHS England from pharmacies.
- Access to palliative drugs commissioned by Southampton CCG this service removes the need for this enhanced service to be commissioned by NHS England from pharmacies.
- Other services commissioned by Southampton CCG these community based services require a number of prescriptions to be dispensed by pharmacies.

# 6.1 Hospital pharmacies

There are four hospitals in Southampton:

- Southampton General Hospital (SGH)
- Princess Anne Hospital (PAH)
- Southampton Children's Hospital (SCH)
- The Royal South Hants Hospital (RSH)

Patients attending these, on either an inpatient or outpatient basis, may require prescriptions to be dispensed.

Three hospital pharmacies provide services between them to the five sites. Two pharmacies are located at SGH:

- The main hospital pharmacy services inpatients from SGH, PAH and SCH. The pharmacy is operated by UHS for its patients.
- University Hospital Pharmacy Limited (UPL) is a wholly owned subsidiary company of UHS. It
  provides services to hospital outpatients only, including all the above hospitals.

The third pharmacy is located at RSH. It is operated by UHS and whilst it does some dispensing for UHS outpatient clinics held on the RSH site, it mainly provides services, under contract, to Solent and Southern Health Trust inpatients and outpatients located at the RSH site and other units run by Solent and Southern Health. It also provides services to UHS patients at CMH.

Should services be moved out of the hospitals and into the primary care setting then it is likely that this would lead to more prescriptions needing to be dispensed by pharmacies in primary care.

However Southampton CCG has confirmed that, within the lifetime of this PNA, it does not have plans to move any services out of the hospitals and into primary care.

# 6.2 Personal administration of items by GPs

Under their medical contract with NHS England there will be occasion where a GP practice personally administers an item to a patient.

Generally when a patient requires a medicine or appliance their GP will give them a prescription which they take to their preferred pharmacy. In some instances however the GP will supply the item against a prescription and this is referred to as personal administration as the item that is supplied will then be administered to the patient by the GP or a nurse. This is different to the dispensing of prescriptions and only applies to certain specified items for example vaccines, anaesthetics, injections, intra-uterine contraceptive devices and sutures.

For these items the practice will produce a prescription however the patient is not required to take it to a pharmacy, have it dispensed and then return to the practice for it to be administered.

In 2013/14 73,761 items were personally administered by the GP practices in Southampton.

### 6.3 GP out of hours service

Beyond the normal working hours GP practices open, there is an out of hours service operated as an initial telephone consultation where the doctor may attend the patients home or request the patient access one of the clinics. The clinics and travelling doctors have a stock of medicines and depending on the patient and their requirement they may be given medicines from stock or a prescription issued for dispensing at a pharmacy. Whilst patients may attend further afield, the clinic located in Southampton is at the Royal South Hants Hospital, which has a number of pharmacies within a mile including Asda and Boots open until 23:00 and mid-night respectively, and Sunday.

# 6.4 Locally commissioned services – Southampton city council

Since 1<sup>st</sup> April 2013 Southampton city council has been responsible for the commissioning of some public health services and this has impacted on the need for pharmaceutical services.

Southampton city council commissions the following public health services from pharmacies:

- Emergency hormonal contraception
- Chlamydia screening
- Needle exchange
- Smoking cessation
- Supervised consumption of methadone and buprenorphine

As at the beginning of September 2014:

- 19 pharmacies provide the emergency hormonal contraception service
- 19 pharmacies provide chlamydia screening
- 6 pharmacies provide a needle exchange service
- 33 pharmacies provide the smoking cessation service
- 12 pharmacies supervise the consumption of methadone.

#### 6.5 Sexual health services

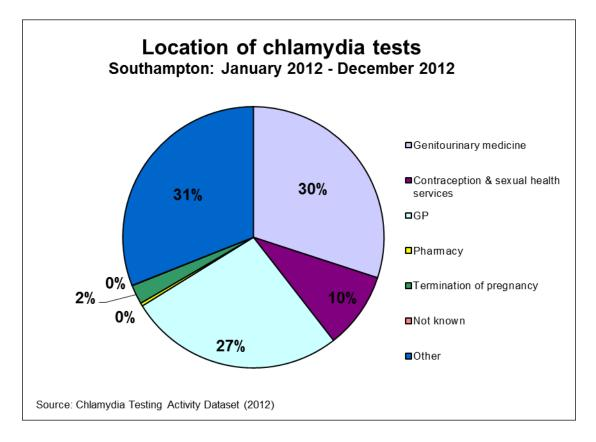
Integrated Sexual Health services are provided by Solent NHS Trust on a 'hub and spoke' model. Services providing contraception, STI testing and specialist sexual health services, for example unplanned pregnancy services, are provided centrally at the Royal South Hants Hospital (the hub), with additional services in Weston, Bitterne and Millbrook (spokes) and by sexual health outreach nurses at a number of college and school settings across the city.

Voluntary services working with young people (for example No Limits) provide access to free condoms, pregnancy testing and chlamydia testing as well as support to young people around their sexual health and relationships.

Additionally, some GP practices provide long acting reversible contraception provision, chlamydia testing and HIV screening.

Solent NHS Trust is commissioned to provide a sexual health promotion service in Southampton. The service provides training for professional groups, outreach to at-risk communities including MSM, BME groups and commercial sex workers, one to one brief interventions and sex and relationship education in some schools/colleges.

The pie chart below shows the location of chlamydia tests undertaken in 2012.



Chlamydia testing takes place in a variety of settings across the city, the greatest proportion being the 'other' category which comprises community testing by the chlamydia screening programme. A significant proportion of testing also takes place in GP practices, although the great majority of this activity is from one practice which serves the student population.

Schools and colleges play an important role in sexual health support for young people; not only as a venue for sexual health outreach services but also through the sex and relationship education they provide and their more holistic aims of increasing self-esteem and ambition amongst their pupils.

EHC can be prescribed within 72 hours after unprotected sex to help prevent pregnancy. As can be seen from the table below, the majority (65.6%) is provided by pharmacies under the locally commissioned service.

Location <sup>29</sup>	Number of tests	% of total
Pharmacies (SO14-19)	3,175	65.6%
GP practices	807	16.7%
Solent integrated sexual health service	466	9.6%
Walk in centre/minor injuries unit	394	8.1%
Total	4,842	100%

# 6.6 Locally commissioned services - Southampton CCG

Southampton CCG commissioned two services from pharmacies in 2014/15 – access to palliative care drugs (7 pharmacies) and Pharmacy First Minor Ailments Service from 19<sup>th</sup> January 2015 (12 pharmacies).

# 6.7 Other services commissioned by Southampton CCG

The following community services are currently commissioned by Southampton CCG and lead to the need for prescriptions to be dispensed by pharmacies:

- Community dermatology clinic, Canute surgery
- Community ophthalmology service, RSH
- Community ENT service, Adelaide health centre
- · Community ENT service, RSH
- Community ENT service Weston Lane centre for healthy living
- Southampton treatment centre
- · RSH minor injury unit

At the time of drafting the PNA most of these services were undergoing a re-tendering process. Should these services terminate during the lifetime of the PNA the work will return to a hospital setting and prescriptions issued will be dispensed by one of the hospital pharmacies.

<sup>&</sup>lt;sup>29</sup> GP practices and the walk in centre/minor injuries unit data is based on people registered with a Southampton CCG practice, for pharmacies it is those with a postcode starting SO14-19, and for the Solent integrated sexual health service it is residents of the HWB's area.

# 7 Health needs that can be met by pharmaceutical services

# 7.1 Need for drugs and appliances

Everyone will at some stage require prescriptions to be dispensed irrespective of whether or not they are in one of the groups identified in section 6. This may be for a one off course of antibiotics or for medication that they will need to take, or an appliance that they will need to use, for the rest of their life in order to manage a long term condition. This health need can only be met within primary care by the provision of pharmaceutical services be that by pharmacies, DACs or dispensing doctors, and is applicable to all nine of the JSNA themes.

Coupled with this is the safe collection and disposal of unwanted or out of date dispensed drugs. Both NHS England and pharmacies have a duty to ensure that people living at home, in a children's home or in a residential care home can return unwanted or out of date dispensed drugs for their safe disposal.

Distance selling pharmacies are required to deliver all dispensed items and this will clearly be of benefit to people who are unable to access a pharmacy. As noted earlier DACs tend to operate in the same way and this is evidenced by the fact that the vast majority of items dispensed by DACs were dispensed at premises some considerable distance from Southampton. Many of the pharmacies in Southampton will offer a collection and delivery service on a private basis.

Deprivation is a significant issue in Southampton and is a wider determinant of health outcomes. The economic recession is having a marked impact and the average weekly wages are low compared to the rest of the South East. Section 3.1 outlines some of the key issues affecting the economic wellbeing of the population. Whilst none of the recommendations within theme 1 of the JSNA relate to the provision of pharmaceutical services, the provision of essential and advanced services is key to ensuring that people are able to have their prescriptions dispensed (free to eligible people) and are able to benefit from a range of associated services as part of the NHS.

# 7.2 Improving mental health

In addition to ensuring that people with mental health problems have access to drugs and medicines, pharmacies can contribute to the following recommendation from this JSNA theme:

 Provide accessible and comprehensive information and advice to carers about what help and support is available to them

Section 5 of this document outlines the essential services that pharmacies must provide, and one of these is signposting. Ensuring that pharmacies have information on the help and support that is available will enable them to signpost carers accordingly.

# 7.3 Early years and parenting

Pharmacies can contribute to many of the public health issues contained within this theme of the JSNA as part of the essential services they provide:

Where a person presents a prescription the pharmacy is required to give appropriate advice
with the aim of increasing their knowledge and understanding of the health issues which are
relevant to that person's circumstances.

- Pharmacies are required to participate in up to six public health campaigns each calendar year by promoting public health messages to users. The topics for these campaigns are selected by NHS England.
- Signposting people using the pharmacy to other providers of services or support.

# 7.4 Taking responsibility for health - smoking

As noted in section 6, smoking cessation is commissioned by Southampton city council as a locally commissioned service and pharmacies are just one of several providers of this service. Two recommendations of the JSNA are:

- Sustain the availability and access to smoking cessation support across the city through the Quitters Service, primary care and community pharmacies
- Target smoking cessation support to those neighbourhoods with highest prevalence

As smoking cessation is commissioned by the council, it is not envisaged that within the lifetime of this PNA there is or will be a need for it to be commissioned as part of pharmaceutical services.

# 7.5 Taking responsibility for health – obesity

Three elements of the essential services will address this health need:

- Where a person presents a prescription, and they are overweight, the pharmacy is required to give appropriate advice with the aim of increasing their knowledge and understanding of the health issues which are relevant to that person's circumstances.
- Pharmacies are required to participate in up to six public health campaigns each calendar year by promoting public health messages to users. The topics for these campaigns are selected by NHS England.
- Signposting people using the pharmacy to other providers of services or support.

# 7.6 Taking responsibility for health – STIs

As chlamydia screening is commissioned by the council, it is not envisaged that within the lifetime of this PNA there is or will be a need for it to be commissioned as part of pharmaceutical services.

However there are elements of essential service provision which will help address this health need:

- Pharmacies are required to participate in up to six public health campaigns each calendar year by promoting public health messages to users. The topics for these campaigns are selected by NHS England.
- Where the pharmacy does not provide the locally commissioned service for chlamydia screening, signposting people using the pharmacy to other providers of this service.

### 7.7 Taking responsibility for health – teenage pregnancy

As EHC provision is commissioned by the council, it is not envisaged that within the lifetime of this PNA there is or will be a need for it to be commissioned as part of pharmaceutical services.

However there are elements of essential service provision which will help address this health need:

- Pharmacies are required to participate in up to six public health campaigns each calendar year by promoting public health messages to users. The topics for these campaigns are selected by NHS England.
- Where the pharmacy does not provide the locally commissioned service of EHC provision, signposting people using the pharmacy to other providers of the service.

# 7.8 Taking responsibility for health – alcohol and drugs

As needle exchange and the supervised consumption of methadone and buprenorphine are commissioned by the council, it is not envisaged that within the lifetime of this PNA there is or will be a need for either service to be commissioned as part of pharmaceutical services.

However there are elements of essential service provision which will help address this health need:

- Pharmacies are required to participate in up to six public health campaigns each calendar year by promoting public health messages to users. The topics for these campaigns are selected by NHS England.
- Where the pharmacy does not provide the locally commissioned services of needle exchange and the supervised consumption of methadone and buprenorphine, signposting people using the pharmacy to other providers of the services.

# 7.9 Living with long term conditions and maximising the quality of life

In addition to dispensing prescriptions, pharmacies can contribute to many of the public health issues contained within this theme of the JSNA as part of the essential services they provide:

- Where a person presents a prescription, and they appear to have diabetes, be at risk of
  coronary heart disease (especially those with high blood pressure), smoke or are overweight,
  the pharmacy is required to give appropriate advice with the aim of increasing their
  knowledge and understanding of the health issues which are relevant to that person's
  circumstances.
- Pharmacies are required to participate in up to six public health campaigns each calendar year by promoting public health messages to users. The topics for these campaigns are selected by NHS England.
- Signposting people using the pharmacy to other providers of services or support.

Provision of the four advanced services will also assist people to manage their long term conditions in order to maximise the quality of life.

### 7.10 More years, better lives and end of life care

In addition to dispensing prescriptions, pharmacies can contribute to many of the public health issues contained within this theme of the JSNA as part of the essential services they provide:

Where a person presents a prescription, and they appear to have diabetes, be at risk of
coronary heart disease (especially those with high blood pressure), smoke or are overweight,
the pharmacy is required to give appropriate advice with the aim of increasing their
knowledge and understanding of the health issues which are relevant to that person's
circumstances.

- Pharmacies are required to participate in up to six public health campaigns each calendar year by promoting public health messages to users. The topics for these campaigns are selected by NHS England.
- Signposting people using the pharmacy to other providers of services or support.

Provision of the four advanced services will also assist people to manage their long term conditions in order to maximise the quality of life.

# 7.11 Improving safeguarding for children and vulnerable adults

All the pharmacies are required, as part of their system of clinical governance, to have appropriate safeguarding procedures for service users. Contractors are responsible for ensuring that relevant staff who provide pharmaceutical services to children and vulnerable adults are aware of the safeguarding guidance and the local safeguarding arrangements. This includes the reporting of concerns and being alert to and acting on indications that a child or vulnerable adult may be being abused, or at risk of abuse or neglect.

# 7.12 Protecting people from threats to health

The participation of pharmacies in the six annual public health campaigns and the signposting of people to other services will contribute to health risks set out in this section of the JSNA.

At the time of drafting the PNA, NHS England was in the process of commissioning a flu vaccination enhanced service from pharmacies for 2014/15 to evaluate whether vaccinations by pharmacies could contribute towards improving uptake of the vaccination in the target groups. By the time the statutory consultation period on the draft PNA had ended, this service was being delivered with approximately 5000 vaccinations across Wessex to 'at risk' patients & pregnant women.

# 8 Necessary services: gaps in provision of pharmaceutical services

Necessary services, for the purposes of this PNA, are defined as:

- access to essential services provided at all premises on the pharmaceutical list,
- essential services provided by pharmacies and DACs during standard 40 core hours in line with their terms of service as set out in the 2013 regulations, and
- advanced services

The HWB consider it is those services provided within the standard pharmacy providing 40 core hours and the single DAC that should be regarded as necessary. There are 40 such pharmacies, with access to a further 4 premises. The opening times, including the core hours are provided in an index table accompanying the mapped locations.

The HWB are mindful of the national picture as expressed in the 2008 White Paper Pharmacy in England: Building on strengths – delivering the future which states that it is strength of the current system that community pharmacies are easily accessible. The HWB consider that the population of Southampton currently enjoy a similar position.

In particular, the HWB had regard to the following drawn from the mapped provision of and access to pharmacies:

- The map showing the 1.6km buffers around pharmacies indicate that 99% of Southampton's population is within 1.6km of a pharmacy.
- The population density per square km by Census 2011 Output Area and the relative location of pharmacy premises.
- The Index of Multiple Deprivation and deprivation ranges compared to the relative location of pharmacy premises.
- The Black & Minority Ethnic levels by electoral ward compared to the relative location of pharmacy premises.
- The walking times to pharmacies indicate 91.1% of Southampton residents are within 20 minutes walking time of a pharmacy.
- The average drive times to pharmacies (private vehicle) indicate that 98.6% of Southampton residents are within 5 minutes average drive time of a pharmacy (during weekday daytime). For off peak times (during weekday daytime), that figure rises to show 100% of Southampton residents within 5 minutes of a pharmacy.
- Using public transport, 82.4% of Southampton residents are within 10 minutes of a pharmacy during the morning (Tuesday, 9am to 1pm) and 81.1% within 10 minutes of a pharmacy during the afternoon (Tuesday, 1pm to 5pm).

Taking into account the totality of information available, the HWB consider the location, number, distribution and choice of pharmacies covering the whole conurbation of Southampton providing essential and advanced services during the standard core hours to meet the needs of the population. The HWB has not received any significant information to conclude otherwise currently or of any future specified circumstance that would alter that conclusion.

## 9 Improvements and better access: gaps in provision of pharmaceutical services

The HWB consider it is those services and the times at which those services are provided in addition to those considered necessary for the purpose of this PNA that should reasonably be regarded as providing either an improvement or better access to pharmaceutical provision.

The HWB recognises that any addition of pharmaceutical services by location, provider, hours or services may be regarded by some as pertinent to this consideration. However, the HWB consider the duty be one of proportionate consideration overall.

The location of premises and choice of provider is not as extensive beyond the standard 40 core hours as described under the previous consideration of what is necessary. However, there are 4 pharmacies obliged to provide a minimum of 100 core hours. There are pharmacies open beyond what may be regarded as normal hours in that they provide pharmaceutical services during supplementary hours in the evening, on Saturday and Sunday.

Taking into account the totality of information available, the HWB consider the location, number, distribution and choice of pharmacies covering the whole conurbation of Southampton providing essential and advanced services during the evening, on Saturday and Sunday to provide an improvement and better access that meet the requirements of the population.

Whilst the HWB recognise some respondents to the patient survey expressed a view to the effect that increased opening hours should reflect extended GP surgery hours or retail provision, the HWB did not consider this amounted to significant information in order to conclude there is a gap in the current provision of these hours. At present, the same conclusion was reached in considering whether there is any future specified circumstance that would give rise to the conclusion that there is a gap in pharmaceutical provision at certain times. Nonetheless, the HWB will be considering the response by pharmacy contractors to the changing expectations of the public to reflect the times at which pharmaceutical services are provided more closely with such changes during the life of this PNA.

With regard to enhanced services, the HWB is mindful that only those services commissioned by NHS England are regarded as pharmaceutical services. However, since 1 April 2013, there has been a shift in commissioning arrangements for some services that would otherwise be defined as enhanced services. Therefore, the absence of a particular service being commissioned by NHS England is mitigated by commissioning through the local Clinical Commissioning Group and Southampton City Council. This PNA identifies those locally commissioned services.

Whether commissioned as enhanced or locally commissioned services, the HWB consider these to provide both an improvement and better access to such services for the population of Southampton where such a requirement has been identified and verified at a local level. At the time of writing this PNA, the HWB has not identified either itself or through consultation any requirement to provide either further those services already commissioned or to commence the provision of enhanced pharmaceutical services not currently commissioned.

Taking into account the totality of information available, the HWB consider the location, number, distribution and choice of pharmacies covering the whole conurbation of Southampton providing enhanced services, including the mitigation by the provision of local commissioned services, to provide an improvement and better access for population. The HWB has not received any significant information to conclude otherwise currently or of any local future specified circumstance that would alter that conclusion.

## **10 Conclusions –** [for the purpose of Schedule 1 to the 2013 Regulations]

## 10.1 Current provision - necessary and other relevant services

As described in particular in sections 5.1, 5.2 and 5.3 and required by paragraphs 1 and 3 of schedule 1 to the Regulations, Southampton HWB has had regard to the pharmaceutical services referred to in this PNA in seeking to identify those that are necessary, have secured improvements or better access, or have contributed towards meeting the need for pharmaceutical services in the area of the HWB.

Southampton HWB has determined that while not all provision was necessary to meet the need for pharmaceutical services, the majority of the current provision was likely to be necessary as described in section 8 with that identified in section 9 as providing improvement or better access without the need to differentiate in any further detail.

## 10.2 Necessary services – gaps in provision

As described in particular in section 8 and required by paragraph 2 of schedule 1 to the Regulations, Southampton HWB has had regard to the following in seeking to identify whether there are any gaps in necessary services in the area of the HWB.

## 10.2.1 Access to essential services

In order to assess the provision of essential services against the needs of our population we consider access (travelling times and opening hours) as the most important factor in determining the extent to which the current provision of essential services meets the needs of the population.

## 10.2.1.1 Access to essential services during normal working hours

Southampton HWB has determined that the travel times as identified in section 8 to access essential services are reasonable in all the circumstances.

Based on the information available at the time of developing this PNA no current gaps in the need for provision of essential services during normal working hours have been identified.

## 10.2.1.2 Access to essential services outside normal working hours

In Southampton there is good access to essential services outside normal working hours due to the four 100 hour pharmacies and the supplementary opening hours offered by the other pharmacies. It is not expected that any of the current pharmacies will reduce the number of core opening hours, indeed 100 hour pharmacies are unable to, and NHS England foresees no reason to agree a reduction of core opening hours for any service provider except on an ad hoc basis to cover extenuating circumstances.

Based on the information available at the time of developing this PNA no current gaps in the provision of essential services outside normal working hours have been identified.

#### 10.2.2 Access to advanced and enhanced services

Insofar as only NHS England may commission these services, sections 5.1 and 5.2 of this PNA identify access to enhanced and advanced services.

Based on the information available at the time of developing this PNA no current gaps in the provision of advanced and enhanced services have been identified.

## 10.2.3 Future provision of necessary services

Southampton HWB has not identified any pharmaceutical services that are not currently provided but that will, in specified future circumstances, need to be provided in order to meet a need for pharmaceutical services.

Based on the information available at the time of developing this PNA no gaps in the need for pharmaceutical services in specified future circumstances have been identified.

## 10.3 Improvements and better access – gaps in provision [paragraph 4]

As described in particular in section 9 and required by paragraph 4 of schedule 1 to the 2013 Regulations, Southampton HWB has had regard to the following in seeking to identify whether there are any gaps in other relevant services in the area of the HWB.

## 10.3.1 Access to essential services – present and future circumstances

Southampton HWB considered the conclusion in respect of current provision as set out at 10.1 above and the information in respect of essential services as it had done at 10.2. While it had not been possible to determine which current provision of essential service by location or standard hours provided improvement or better access, the HWB was satisfied that some current provision did so. Southampton HWB has not identified services that would, if provided either now or in future specified circumstances, secure improvements to or better access to essential services.

Based on the information available at the time of developing this PNA no gaps have been identified in essential services that if provided either now or in the future would secure improvements, or better access, to essential services.

## 10.3.2 Current and future access to advanced services

Not all pharmacies are currently offering MURs or NMS, however these services are not commissioned by NHS England but provided by the pharmacy should it choose to do so.

In 2013-14 three pharmacies did not provide MURs. NHS England will encourage these pharmacies to become eligible to deliver MURs and to encourage all pharmacies to complete the maximum number of MURs allowed to ensure more eligible patients are able to access and benefit from this service.

In 2013-14 six pharmacies did not provide the NMS, and a further 22 provided less than one complete intervention a week. At the time of writing it is not known whether this service will continue from 1 April 2015. If it does, then NHS England will encourage pharmacies and pharmacists to become eligible to deliver the service so that more eligible patients are able to access and benefit from this service.

Demand for the appliance advanced services (stoma appliance customisation and appliance use reviews) is lower than for the other two advanced services due to the much smaller proportion of the population that may require the services. Pharmacies and DACs may choose which appliances they

provide and may also choose whether or not to provide the two related advanced services. NHS England will encourage those contractors in the area that do provide appliances to become eligible to deliver these advanced services where appropriate.

Based on the information available at the time of developing this PNA no gaps have been identified in the need for advanced services that if provided either now or in the future would secure improvements, or better access, to advanced services.

#### 10.3.3 Current and future access to enhanced services

NHS England commissioned just one enhanced service (flu vaccination) from pharmacies in 2014/15 and the future of this service is unknown at the time of writing this PNA. It also commissions this service from other non-pharmacy providers, principally GP practices.

Many of the enhanced services listed in the 2013 directions are now commissioned by Southampton city council (public health services) or Southampton CCG (access to palliative care drugs) and so fall outside of the definition of both enhanced services and pharmaceutical services.

Based on the information available at the time of developing this PNA no gaps in respect of securing improvements, or better access, to enhanced services either now or in specified future circumstances have been identified.

## 10.4 Other NHS Services

As required by paragraph 5 of schedule 1 to the 2013 Regulations, Southampton HWB has had regard in particular to section 6 in considering any other NHS Services that may affect the determination in respect of pharmaceutical services in the area of the HWB.

## 10.5 How the assessment was carried out

As required by paragraph 6 of schedule 1 to the 2013 Regulations:

In respect of how the HWB considered whether to determine localities in its area for the purpose of this PNA, see section 1.6.2.

In respect of how the HWB took into account the different needs in its area, including those who share a protected characteristic, see sections 3 and 7,

In respect of the consultation undertaken by the HWB, see appendix K.

## 10.6 Map of provision

As required by paragraph 7 of schedule 1 to the 2013 Regulations, the HWB has published a map of premises providing pharmaceutical services at Map 1 of appendix L, which also includes links to additional mapping to that required by regulation.

## Appendix A – policy context and background papers

Between the 1980s and 2012 the ability for a new pharmacy or DAC premises to open was largely determined by the regulatory system that became known as 'control of entry'. Broadly speaking an application to open new premises was only successful if a primary care trust (PCT) or a preceding organisation considered it was either necessary or expedient to grant the application in order to ensure that people could access pharmaceutical services.

The control of entry system was reviewed and amended over the years, and in 2005 exemptions to the 'necessary or expedient' test were introduced – namely 100 hour pharmacies, wholly mail order or internet pharmacies, out of town retail area pharmacies and one-stop primary care centre pharmacies.

In January 2007 a review of the system was published by the government<sup>30</sup>, and found that although the exemptions had had an impact, this had not been even across the country. At the time access to pharmaceutical services was very good (99% of the population could get to a pharmacy within 20 minutes, including in deprived areas<sup>31</sup>), however the system was complex to administer and was largely driven by providers who decided where they wished to open premises rather than by a robust commissioning process.

PCTs believed that they did not have sufficient influence to commission pharmaceutical services that reflected the health needs of their population. This was at odds with the thrust of the then NHS reforms which aimed to give PCTs more responsibility to secure effective commissioning of adequate services to address local priorities.

When the government published the outcomes of this review, it also launched a review of the contractual arrangements underpinning the provision of pharmaceutical services<sup>32</sup>. One of the recommendations of this second review was that PCTs should undertake a more rigorous assessment of local pharmaceutical needs to provide an objective framework for future contractual arrangements and control of entry, setting out the requirements for all potential providers to meet, but flexible enough to allow PCTs to contract for a minimum service to ensure prompt access to medicines and to the supply of appliances.

The government responded to the outcomes of both reviews, as well as a report by the All-Party Pharmacy Group following an inquiry into pharmacy services, in its pharmacy White Paper "Pharmacy in England. Building on strengths – delivering the future" published in April 2008. The White Paper proposed that commissioning of pharmaceutical services should meet local needs and link to practice-based commissioning. However it was recognised that at the time there was considerable variation in the scope, depth and breadth of pharmaceutical needs assessments (PNAs). Some PCTs had begun to revise their PNAs (first produced in 2004) in light of the 2006 re-organisations, whereas others had yet to start the process. The White Paper confirmed that the government considered that the structure of and data requirements for PCT PNAs required further review and strengthening to ensure they were an effective and robust commissioning tool which supported PCT decisions.

 $<sup>^{30}</sup>$  Review of progress on reforms in England to the "Control of Entry" system for NHS pharmaceutical contractors. DH 2007

http://webarchive.nationalarchives.gov.uk/20130107105354/http://www.dh.gov.uk/en/Publicationsandstatistics/Publications/PublicationsPolicyAndGuidance/DH 063460

<sup>&</sup>lt;sup>31</sup> Pharmacy in England. Building on strengths – delivering the future. DH 2008 <a href="https://www.gov.uk/government/uploads/system/uploads/attachment\_data/file/228858/7341.pdf">https://www.gov.uk/government/uploads/system/uploads/attachment\_data/file/228858/7341.pdf</a>

<sup>&</sup>lt;sup>32</sup> Review of NHS pharmaceutical contractual arrangements. Anne Galbraith 2007 http://webarchive.nationalarchives.gov.uk/20130107105354/http://www.dh.gov.uk/prod\_consum\_dh/groups/dh\_digitalassets/@dh/@en/documents/digitalasset/dh\_083871.pdf

Following consultation on the proposals contained within the White Paper, the Department of Health (DH) established an advisory group with representation from the main stakeholders. The terms of reference for the group were:

"Subject to Parliamentary approval of proposals in the Health Bill 2009, to consider and advise on, and to help the Department devise, regulations to implement a duty on NHS primary care trusts to develop and to publish pharmaceutical needs assessments and on subsequent regulations required to use such assessments as the basis for determining the provision of NHS pharmaceutical services".

As a result of the work of this group, regulations setting out the minimum requirements for PNAs were laid in Parliament and took effect from 1 April 2010. They placed an obligation on all PCTs to produce their first PNA which complied with the requirement of the regulations on or before 1 February 2011, with an ongoing requirement to produce a second PNA no later than three years after the publication of the first PNA. The group also drafted regulations on how PNAs would be used to determine applications for new pharmacy and DAC premises (referred to as the 'market entry' system) and these regulations took effect from 1 September 2012.

The re-organisation of the NHS from 1 April 2013 came about as the result of the Health and Social Care Act 2012. This Act established health and well-being boards (HWBs) and transferred responsibility to develop and update PNAs from PCTs to HWBs. Responsibility for using PNAs as the basis for determining market entry to a pharmaceutical list transferred from PCTs to NHS England from 1 April 2013.

Section 128A of the NHS Act 2006, as amended by the Health and Social Care Act 2012, sets out the requirements for HWBs to develop and update PNAs and gives the Department of Health (DH) powers to make regulations.

## Section 128A Pharmaceutical needs assessments

- (1) Each Health and Well-being Board must in accordance with regulations--
  - (a) assess needs for pharmaceutical services in its area, and
  - (b) publish a statement of its first assessment and of any revised assessment.
- (2) The regulations must make provision--
  - (a) as to information which must be contained in a statement;
  - (b) as to the extent to which an assessment must take account of likely future needs;
  - (c) specifying the date by which a Health and Well-being Board must publish the statement of its first assessment;
  - (d) as to the circumstances in which a Health and Well-being Board must make a new assessment.
- (3) The regulations may in particular make provision--
  - (a) as to the pharmaceutical services to which an assessment must relate;
  - (b) requiring a Health and Well-being Board to consult specified persons about specified matters when making an assessment;
  - (c) as to the manner in which an assessment is to be made;
  - (d) as to matters to which a Health and Well-being Board must have regard when making an assessment.

The regulations referred to in the NHS Act 2006 are the NHS (Pharmaceutical and Local Pharmaceutical Services) Regulations 2013<sup>33</sup>, as amended, in particular Part 2 and Schedule 1.

The overarching provisions for PNAs and the duties on HWBs are set out in Section 128A of the NHS Act 2006 (see appendix 1 for further information). These provisions are then expanded upon in the NHS (Pharmaceutical and Local Pharmaceutical Services) Regulations 2013, as amended, in particular Part 2 and Schedule 1.

In summary the regulations set out the:

- Services that are to be covered by the PNA;
- Information that must be included in the PNA (it should be noted that HWBs are free to include any other information that they feel is relevant);
- Date by which HWBs must publish their first PNA;
- Requirement on HWBs to publish further PNAs on a three yearly basis;
- Requirement to publish a revised assessment sooner than on a three yearly basis in certain circumstances;
- Requirement to publish supplementary statements in certain circumstances;
- Requirement to consult with certain people and organisations at least once during the production of the PNA, for at least 60 days; and
- Matters the HWB is to have regard to when producing its PNA.

Each HWB is under a duty to publish its first PNA by 1 April 2015. In the meantime the PNA produced by the preceding PCT remains in existence and is used by NHS England to determine whether or not to grant applications for new pharmacy or DAC premises.

Once a HWB has published its first PNA it is required to produce a revised PNA within 3 years or sooner if it identifies changes to the need for pharmaceutical services which are of a significant extent. The only exception to this is where the HWB is satisfied that producing a revised PNA would be a disproportionate response to those changes.

In addition a HWB may publish a supplementary statement. The regulations set out two situations where the publication of a supplementary statement would be appropriate:

- 1. The HWB identifies changes to the availability of pharmaceutical services which are relevant to the granting of applications for new pharmacy or DAC premises, and it is satisfied that producing a revised assessment would be a disproportionate response to those changes; and
- 2. The HWB identifies changes to the availability of pharmaceutical services which are relevant to the granting of applications for new pharmacy or DAC premises, and is in the course of making a revised assessment and is satisfied that it needs to immediately modify its current PNA in order to prevent significant detriment to the provision of pharmaceutical services in its area.

Supplementary statements are therefore merely statements of a change to the availability of a pharmaceutical services or services. They are not assessments of need.

<sup>33</sup> http://www.legislation.gov.uk/uksi/2013/349/contents/made

## Appendix B - essential services

## 1. Dispensing of prescriptions

## Service description

The supply of medicines and appliances ordered on NHS prescriptions, together with information and advice, to enable safe and effective use by patients and carers, and maintenance of appropriate records.

#### Aims and intended outcomes

To ensure patients receive ordered medicines and appliances safely and appropriately by the pharmacy:

- performing appropriate legal, clinical and accuracy checks
- having safe systems of operation, in line with clinical governance requirements
- having systems in place to guarantee the integrity of products supplied
- maintaining a record of all medicines and appliances supplied which can be used to assist future patient care
- maintaining a record of advice given, and interventions and referrals made, where the pharmacist judges it to be clinically appropriate.

To ensure patients are able to use their medicines and appliances effectively by pharmacy staff:

- providing information and advice to the patient or carer on the safe use of their medicine or appliance
- providing when appropriate broader advice to the patient on the medicine, for example its
  possible side effects and significant interactions with other substances.

## 2. Dispensing of repeatable prescriptions

## Service description

The management and dispensing of repeatable NHS prescriptions for medicines and appliances in partnership with the patient and the prescriber.

This service specification covers the requirements additional to those for dispensing, such that the pharmacist ascertains the patient's need for a repeat supply and communicates any clinically significant issues to the prescriber.

#### Aims and intended outcomes

- To increase patient choice and convenience, by allowing them to obtain their regular prescribed medicines and appliances directly from a community pharmacy for a period agreed by the prescriber
- To minimise wastage by reducing the number of medicines and appliances dispensed which are not required by the patient
- To reduce the workload of general medical practices, by lowering the burden of managing repeat prescriptions.

## 3. Disposal of unwanted drugs

## Service description

Acceptance by community pharmacies, of unwanted medicines which require safe disposal from households and individuals. NHS England is required to arrange for the collection and disposal of waste medicines from pharmacies.

#### Aims and intended outcomes

- To ensure the public has an easy method of safely disposing of unwanted medicines
- To reduce the volume of stored unwanted medicines in people's homes by providing a route for disposal thus reducing the risk of accidental poisonings in the home and diversion of medicines to other people not authorised to possess them
- To reduce the risk of exposing the public to unwanted medicines which have been disposed of by non-secure methods
- To reduce environmental damage caused by the inappropriate disposal methods for unwanted medicines.

## 4. Promotion of healthy lifestyles

## Service description

The provision of opportunistic healthy lifestyle and public health advice to patients receiving prescriptions who appear to:

- have diabetes; or
- be at risk of coronary heart disease, especially those with high blood pressure; or
- who smoke; or
- · are overweight,

and pro-active participation in national/local campaigns, to promote public health messages to general pharmacy visitors during specific targeted campaign periods

## Aims and intended outcomes

- To increase patient and public knowledge and understanding of key healthy lifestyle and public health messages so they are empowered to take actions which will improve their health.
- To target the 'hard to reach' sectors of the population who are not frequently exposed to health promotion activities in other parts of the health or social care sector.

## 5. Signposting

## Service description

The provision of information to people visiting the pharmacy, who require further support, advice or treatment which cannot be provided by the pharmacy, but is available from other health and social care providers or support organisations who may be able to assist the person. Where appropriate, this may take the form of a referral.

#### Aims and intended outcomes

- To inform or advise people who require assistance, which cannot be provided by the pharmacy, of other appropriate health and social care providers or support organisations
- To enable people to contact and/or access further care and support appropriate to their needs
- To minimise inappropriate use of health and social care services.

## 6. Support for self-care

## Service description

The provision of advice and support by pharmacy staff to enable people to derive maximum benefit from caring for themselves or their families.

## Aims and intended outcomes

- To enhance access and choice for people who wish to care for themselves or their families
- People, including carers, are provided with appropriate advice to help them self-manage a self-limiting or long-term condition, including advice on the selection and use of any appropriate medicines
- People, including carers, are opportunistically provided with health promotion advice when appropriate, in line with the advice provided in essential service – promotion of healthy lifestyles service
- People, including carers, are better able to care for themselves or manage a condition both immediately and in the future, by being more knowledgeable about the treatment options they have, including non-pharmacological ones
- To minimise inappropriate use of health and social care services.

## Appendix C - advanced services

## 1. Medicines use review and prescription intervention service

## Service description

This service includes medicines use reviews undertaken periodically, as well as those arising in response to the need to make a significant prescription intervention during the dispensing process. A medicines use review is about helping patients use their medicines more effectively.

Recommendations made to prescribers may also relate to the clinical or cost effectiveness of treatment.

## Aims and intended outcomes

To improve patient knowledge, concordance and use of medicines by:

- establishing the patient's actual use, understanding and experience of taking their medicines;
- identifying, discussing and assisting in resolving poor or ineffective use of their medicines;
- identifying side effects and drug interactions that may affect patient compliance;
- improving the clinical and cost effectiveness of prescribed medicines and reducing medicine wastage.

## 2. New medicine service

## Service description

The new medicine service (NMS) is provided to patients who have been prescribed for the first time, a medicine for a specified long term condition, to improve adherence. The NMS involves three stages, recruitment into the service, an intervention about one or two weeks later, and a follow up after a two or three weeks.

## Aims and intended outcomes

The underlying purpose of the service is to promote the health and wellbeing of patients who are prescribed a new medicine or medicines for certain long term conditions, in order—

- (a) as regards the long term condition—
  - (i) to help reduce symptoms and long term complications, and
  - (ii) in particular by intervention post dispensing, to help identification of problems with management of the condition and the need for further information or support; and
- (b) to help the patients—
  - (i) make informed choices about their care,
  - (ii) self-manage their long term conditions,
  - (iii) adhere to agreed treatment programmes, and
  - (iv) make appropriate lifestyle changes.

## 3. Stoma appliance customisation

## Service description

Stoma appliance customisation is the customisation of a quantity of more than one stoma appliance, where:

- the stoma appliance to be customised is listed in Part IXC of the Drug Tariff;
- the customisation involves modification to the same specification of multiple identical parts for use with an appliance; and
- modification is based on the patient's measurement or record of those measurements and if applicable, a template.

## Aims and intended outcomes

The underlying purpose of the service is to:

- ensure the proper use and comfortable fitting of the stoma appliance by a patient; and
- improve the duration of usage of the appliance, thereby reducing wastage of such appliances.

## 4. Appliance use review

## Service description

An appliance use review (AUR) is about helping patients use their appliances more effectively. Recommendations made to prescribers may also relate to the clinical or cost effectiveness of treatment.

#### Aims and intended outcomes

The underlying purpose of the service is, with the patient's agreement, to improve the patient's knowledge and use of any specified appliance by:

- establishing the way the patient uses the specified appliance and the patient's experience of such use;
- identifying, discussing and assisting in the resolution of poor or ineffective use of the specified appliance by the patient;
- advising the patient on the safe and appropriate storage of the specified appliance;
- advising the patient on the safe and proper disposal of the specified appliances that are used or unwanted.

## Appendix D - enhanced services

- An anticoagulant monitoring service, the underlying purpose of which is for the pharmacy contractor to test the patient's blood clotting time, review the results and adjust (or recommend adjustment to) the anticoagulant dose accordingly.
- 2. A care home service, the underlying purpose of which is for the pharmacy contractor to provide advice and support to residents and staff in a care home relating to—
  - (i) the proper and effective ordering of drugs and appliances for the benefit of residents in the care home.
  - (ii) the clinical and cost effective use of drugs,
  - (iii) the proper and effective administration of drugs and appliances in the care home,
  - (iv) the safe and appropriate storage and handling of drugs and appliances, and
  - (v) the recording of drugs and appliances ordered, handled, administered, stored or disposed of.
- 3. A disease specific medicines management service, the underlying purpose of which is for a registered pharmacist to advise on, support and monitor the treatment of patients with specified conditions, and where appropriate to refer the patient to another health care professional.
- 4. A gluten free food supply service, the underlying purpose of which is for the pharmacy contractor to supply gluten free foods to patients.
- 5. An independent prescribing service, the underlying purpose of which is to provide a framework within which pharmacist independent prescribers may act as such under arrangements to provide additional pharmaceutical services with NHS England.
- 6. A home delivery service, the underlying purpose of which is for the pharmacy contractor to deliver to the patient's home—
  - (i) drugs, and
  - (ii) appliances other than specified appliances;
- 7. A language access service, the underlying purpose of which is for a registered pharmacist to provide, either orally or in writing, advice and support to patients in a language understood by them relating to—
  - (i) drugs which they are using,
  - (ii) their health, and
  - (iii) general health matters relevant to them,

and where appropriate referral to another health care professional.

- 8. A medication review service, the underlying purpose of which is for a registered pharmacist—
  - (i) to conduct a review of the drugs used by a patient, including on the basis of information and test results included in the patient's care record held by the provider of primary medical services that holds the registered patient list on which the patient is a registered patient, with the objective of considering the continued appropriateness and effectiveness of the drugs for the patient,
  - (ii) to advise and support the patient regarding their use of drugs, including encouraging the active participation of the patient in decision making relating to their use of drugs, and

- (iii) where appropriate, to refer the patient to another health care professional.
- 9. A medicines assessment and compliance support service, the underlying purpose of which is for the pharmacy contractor
  - (i) to assess the knowledge of drugs, the use of drugs by and the compliance with drug regimens of vulnerable patients and patients with special needs, and
  - (ii) to offer advice, support and assistance to vulnerable patients and patients with special needs regarding the use of drugs, with a view to improving their knowledge and use of the drugs, and their compliance with drug regimens.
- 10.A minor ailment scheme, the underlying purpose of which is for the pharmacy contractor to provide advice and support to eligible patients presenting with a minor ailment, and where appropriate to supply drugs to the patient for the treatment of the minor ailment.
- 11.A needle and syringe exchange service, the underlying purpose of which is for a registered pharmacist—
  - (i) to provide sterile needles, syringes and associated materials to drug misusers,
  - (ii) to receive from drug misusers used needles, syringes and associated materials, and
  - (iii) to offer advice to drug misusers and where appropriate refer them to another health care professional or a specialist drug treatment centre;
- 12.An on demand availability of specialist drugs service, the underlying purpose of which is for the pharmacy contractor to ensure that patients or health care professionals have prompt access to specialist drugs.
- 13.Out of hours services, the underlying purpose of which is for the pharmacy contractor to dispense drugs and appliances in the out of hours period (whether or not for the whole of the out of hours period).
- 14.A patient group direction service, the underlying purpose of which is for the pharmacy contractor to supply or administer prescription only medicines to patients under patient group directions.
- 15.A prescriber support service, the underlying purpose of which is for the pharmacy contractor to support health care professionals who prescribe drugs, and in particular to offer advice on—
  - (i) the clinical and cost effective use of drugs,
  - (ii) prescribing policies and guidelines, and
  - (iii) repeat prescribing.
- 16.A schools service, the underlying purpose of which is for the pharmacy contractor to provide advice and support to children and staff in schools relating to—
  - (i) the clinical and cost effective use of drugs in the school,
  - (ii) the proper and effective administration and use of drugs and appliances in the school,
  - (iii) the safe and appropriate storage and handling of drugs and appliances, and
  - (iv) the recording of drugs and appliances ordered, handled, administered, stored or disposed of.
- 17.A screening service, the underlying purpose of which is for a registered pharmacist—
  - (i) to identify patients at risk of developing a specified disease or condition,

- (ii) to offer advice regarding testing for a specified disease or condition,
- (iii) to carry out such a test with the patient's consent, and
- (iv) to offer advice following a test and refer to another health care professional as appropriate.
- 18.A stop smoking service, the underlying purpose of which is for the pharmacy contractor
  - (i) to advise and support patients wishing to give up smoking, and
  - (ii) where appropriate, to supply appropriate drugs and aids.
- 19.A supervised administration service, the underlying purpose of which is for a registered pharmacist to supervise the administration of prescribed medicines at the pharmacy contractor's premises.
- 20.A supplementary prescribing service, the underlying purpose of which is for a registered pharmacist who—
  - (i) is a supplementary prescriber, and
  - (ii) with a doctor or a dentist is party to a clinical management plan,

to implement that plan, with the patient's agreement.

## Appendix E – terms of service for DACs

## 1. Dispensing of prescriptions

## Service description

The supply of appliances ordered on NHS prescriptions, together with information and advice and appropriate referral arrangements in the event of a supply being unable to be made, to enable safe and effective use by patients and carers, and maintenance of appropriate records.

#### Aims and intended outcomes

To ensure patients receive ordered appliances safely and appropriately by the DAC:

- Performing appropriate legal, clinical and accuracy checks
- Having safe systems of operation, in line with clinical governance requirements
- Having systems in place to guarantee the integrity of products supplied
- Maintaining a record of all appliances supplied which can be used to assist future patient care
- Maintaining a record of advice given, and interventions and referrals made, where the DAC judges it to be clinically appropriate
- Providing the appropriate additional items such as disposable bags and wipes
- Delivering the appropriate items if required to do so in a timely manner and in suitable packaging that is discreet.

To ensure patients are able to use their appliances effectively by staff providing information and advice to the patient or carer on the safe use of their appliance(s).

## 2. Dispensing of repeatable prescriptions

## Service description

The management and dispensing of repeatable NHS prescriptions appliances in partnership with the patient and the prescriber.

This service specification covers the requirements additional to those for dispensing, such that the DAC ascertains the patient's need for a repeat supply and communicates any clinically significant issues to the prescriber.

## Aims and intended outcomes

- To increase patient choice and convenience, by allowing them to obtain their regular prescribed appliances directly from a DAC for a period agreed by the prescriber.
- To minimise wastage by reducing the number of appliances dispensed which are not required by the patient.
- To reduce the workload of GP practices, by lowering the burden of managing repeat prescriptions.

## 3. Home delivery service

## Service description

The delivery of certain appliances to the patient's home.

#### Aims and intended outcomes

To preserve the dignity of patients by ensuring that certain appliances are delivered:

- With reasonable promptness, at a time agree with the patient;
- In a package that displays no writing or other markings which could indicate its content; and
- In such a way that it is not possible to identify the type of appliance that is being delivered.

## 4. Supply of appropriate supplementary items

## Service description

The provision of additional items such as disposable wipes and disposal bags in connection with certain appliances.

#### Aims and intended outcomes

To ensure that patients have a sufficient supply of wipes for use with their appliance, and are able to dispose of them in a safe and hygienic way.

## 5. Provide expert clinical advice regarding the appliances

## Service description

The provision of expert clinical advice from a suitably trained person who has relevant experience in respect of certain appliances.

## Aims and intended outcomes

To ensure that patients are able to seek appropriate advice on their appliance to increase their confidence in choosing an appliance that suits their needs as well as gaining confidence to adjust to the changes in their life and learning to manage an appliance.

# 6. Where a telephone care line is provided, during the period when the DAC is closed advice is either to be provided via the care line or callers are directed to other providers who can provide advice

## Service description

Provision of advice on certain appliances via a telephone care line outside of the DAC's contracted opening hours. The DAC is not required to staff the care line all day, every day, but when it is not callers must be given a telephone number or website contact details for other providers of NHS services who may be consulted for advice.

## Aims and intended outcomes

Callers to the telephone care line are able to access advice 24 hours a day, seven days a week on certain appliances in order to manage their appliance.

## 7. Signposting

## **Service description**

Where a patient presents a prescription for an appliance which the DAC does not supply the prescription is either:

- with the consent of the patient, passed to another provider of appliances, or
- if the patient does not consent, they are given contact details for at least two other contractors who are able to dispense it.

## Aims and intended outcomes

To ensure that patients are able to have their prescription dispensed.

## Appendix F – steering group membership

Southampton PNA Steering Group:

Name	Role
Debbie Chase	Consultant in public health, Southampton City Council (SCC)
Dan King	Acting head of public health intelligence, Southampton City Council (SCC)
Rob Kurn	Healthwatch Southampton Manager
Julia Booth	Contracts manager (pharmacy and optometry), NHS England
Sue Lawton	Locality lead pharmacist for West/community pharmacy development
	manager, Southampton Clinical Commissioning Group (CCG)
Jessica North	Senior communications officer, Southampton City Council (CCG)
Joanne Bertelsen	PA to Director of Public Health, Southampton City Council (SCC)
Debby Crockford	Chair of Hampshire & IOW Local Pharmaceutical Council (LPC)
Paul Bennett *	Hampshire & IOW Local Pharmaceutical Committee (LPC) Chief Officer
	*(replaced Sarah Billington)

Advice and support provided by Primary Care Commissioning.

Appendix published separately electronically

## Appendix H – contractor questionnaire

Appendix published separately electronically

## Appendix J - ESIA

Appendix published separately electronically

## Appendix K – Consultation report

## Introduction

As part of the PNA process there is a statutory provision that requires consultation of at least 60 days to take place to establish if the pharmaceutical providers and services supporting the population in the Health and Wellbeing Board (HWB) area are accurately reflected in the final PNA document, which is to be published by 1<sup>st</sup> April 2015. This report outlines the considerations and responses to the consultation and describes the overall process of how the consultation was undertaken.

## **Consultation Process**

In order to complete this process the HWB has consulted with those parties identified under Regulation 8 of the NHS (Pharmaceutical and Local Pharmaceutical Services Regulations) 2013, to establish if the draft PNA addresses issues that they considered relevant to the provision of pharmaceutical services. Examples of consulted parties include: the LPC; LMC; Healthwatch; NHS Trusts, neighbouring HWB areas and those on the pharmaceutical lists.

In addition, other local stakeholders were invited to consult on the draft. These included patient groups and commissioners such as local CCGs. A list of organisations consulted is provided in the attached list.

Each consultee was contacted via a letter explaining the purpose of the PNA and that as a statutory party; the HWB welcomed their opinion on whether they agreed with the content of the proposed draft. They were directed to the Southampton City Council website to access the document and accompanying appendices, and offered the option of a hard copy if they wanted one.

Consultees were given the opportunity to respond by completing a set of questions and/or submitting additional comments. This was undertaken by completing the questions online, via a link or alternatively email, post or paper copy.

The questions were designed to assess the current provision of pharmaceutical services, have regard to any specified future circumstance where the current position may materially change and identify any current and future gaps in pharmaceutical services.

The consultation ran from 16<sup>th</sup> October 2014 until 18<sup>th</sup> December 2014.

## **Results**

The online consultation received a total of 7 responses, which identified themselves as the following:

Answer Options	Response Percent	Response Count
On behalf of a pharmacy/dispensing appliance contractor	16.7%	1
On behalf of an organisation	83.3%	5
A personal response	0.0%	0
an	swered question	6
	skipped question	1

This report outlines the considerations and responses to the consultation. It should be noted that participants in the consultation were not required to complete every question. As a result percentages are derived from the number of responses to the questions rather than the number of overall respondents.

## **Summary of Online Questions, Responses and HWB Considerations**

In asking the following questions:

"Has the purpose of the PNA been explained sufficiently";

"Has the scope of the PNA been explained sufficiently";

"Are localities clearly defined throughout the draft PNA";

"Does the PNA reflect the current provision of pharmaceutical services within Southampton City Council";

"Has the PNA provided adequate information to inform market entry decisions";

"Has the PNA provided adequate information to inform how services may be commissioned in the future";

the HWB appreciated the respondents' wholly positive confirmation.

In asking "Are there any gaps in the service provision; i.e. when, where and which services are available that have not been identified in the PNA", the HWB noted the majority of respondents confirmed there were no gaps in service provision. The remaining reply did not offer an explanation to what the gaps maybe.

In asking "Does the draft PNA reflect the needs of the Southampton population", the HWB noted the majority (83.3%) of the respondents agreed the needs of the population were addressed. However, two comments were received and considered by the HWB, as shown below:

Comment:	HWB response
It would have been useful to have understood	The HWB confirmed that the student
the provision of pharmaceutical services in	population formed part of the overall
relation to students and where the main areas	consideration. However, the comment
of their accommodation are within	does not identify a need not provided
Southampton as this is such a large group of	by the current provision identified
people who potentially would access those	within the PNA.
services relating to smoking, sexual health etc.	
There are, however, additional services that could	The HWB are mindful that such services
be commissioned to enhance service provision	are regularly reviewed however the
beyond need alone e.g. palliative Care Service,	comment does not identify a specific
Minor Ailments etc.	gap in service not currently met.
	However those identified services are
	commissioned from the CCG as shown
	in section 6.5 of the published PNA.

In asking "Has the PNA provided enough information to inform future service provision and plans for pharmacies and dispensing appliance contractors", the HWB noted the majority of respondents' positive confirmation however, one comment was received and considered by the HWB, as shown below:

Comment:	HWB response
However, the PNA is a document written to ensure	The HWB noted the comment
that regulatory requirements are met. It does not	concurred that the regulatory
talk about innovation, enhancement of service	requirement was met. The other
provision beyond need or reflect the pilots of service	matters are not within the scope
that organisations such as the AHSN are supporting	of the PNA.

In asking "Are there any services that could be provided in the community pharmacy setting in the future that have not been highlighted", the HWB noted the majority of respondents confirmed there was not, however one comment was received and considered by the HWB as shown below:

Comment:	HWB response
Amongst others, the following could be provided:	The HWB are mindful that such
Brief Alcohol Intervention	services are regularly reviewed
COPD; Atrial Fibrillation;	and some are currently
Signposting to third sector & social services;	provided. However the
Extend the number of Healthy Living Pharmacies	comment does not identify a
providing a broad range of public health & wellness	specific gap in service not
services & advice;	currently met.
Dementia support; Palliative care services;	
Minor (common) Ailment scheme;	
Repeat dispensing service;	
Anticoagulation services.	

In seeking to establish whether the respondents agreed with the conclusions of the PNA, the HWB noted the majority (83.3%) concurred with no reasons as to why not given by those not in agreement. Respondents were asked if they had any further comments in addition to the questions asked, but no further comments were made.

## **Comments Received By Post and Email**

In addition to the on-line responses, the HWB received and considered the following responses:

By email, the Hampshire Health and Wellbeing Board expressed the view that the draft PNA "needs to describe the services outside of Southampton that residents may use in Hampshire and how this affects access to services. In particular Section 5.2.1 describes the services outside of Southampton that a resident may use, this would benefit from some more detail. It would be beneficial to clarify that for some residents the nearest pharmacy will be outside of Southampton and located in the county of Hampshire":

In the HWB's view, while appreciative of the comment, there is no further detail available other than potentially naming each pharmacy used in the Hampshire area, which will not add to the conclusions of the PNA.

## **Amendments**

During the consultation, the HWB received notification from NHS England of a relocation of the Lloyds pharmacy shown as index 42 on appendix M to the PNA. This was not considered significant and hence no changes to the conclusions of the draft PNA were required, other than amending appendix M accordingly as below:

Lloyds Pharmacy Ltd	Lloyds Pharmacy Ltd
1 Market Buildings	Health Centre
Stoneham Lane	Southampton City Gateway
Swaythling	Parkville Road
Southampton	Swaythling
SO16 2HW	Southampton
	SO16 2JA

The Clinical Commissioning Group commenced the commissioning of a Minor Ailments scheme with effect from 19<sup>th</sup> January 2015, which is reflected in section 6.6 of the published PNA

The email response from the Hampshire Health and Wellbeing Board pointed out that at section 6.1 in incorrect in that "Countess Mountbatten Hospital is located in Hampshire (outside of Southampton) not Southampton." The HWB amended the paragraph accordingly for the published PNA.

In addition to completing the online questionnaire, the LPC provided minor observations on the draft PNA for completeness. The HWB are grateful for the LPC's time and considered their comments amending the PNA where relevant.

## **Summary Conclusions**

The HWB concluded that the majority of the responses were supportive of the draft PNA and the limited comments offered provided no reason to alter the conclusions for the final published PNA, albeit minor amendments were made as outlined in this consultation report.

## Appendix L - Index of GIS maps for Southampton Pharmaceutical Needs Assessment.

## The maps listed below are provided separately electronically

Filename	Version	Latest date	File type	Comments/description
Map1_Southampton_PNA2014_Pharmacies	1	08/08/14	PDF	Pharmacy locations with labels.  Different symbols are used for each of the pharmacy categories — community, 100 hour and non-standard (DAC). Pharmacies surrounding Southampton are also shown. Southampton pharmacies are labelled by trading name and index number.
Map2_Southampton_PNA2014_1.6kmBuffers	1	08/08/14	PDF	1.6km buffers around Community and 100 hour pharmacies. 99% of Southampton's population is within 1.6km of a community or 100 hour pharmacy.
Map3_Southampton_PNA2014_OpeningHours	1	08/08/14	PDF	Community Pharmacy Opening Hours. Opening times are shown as a combination of symbol style (weekday) and colour (weekend). Note: 100 hour, non-standard and nearby pharmacies are included for information.
Map4_Southampton_PNA2014_Pop	1	08/08/14	PDF	Pharmacies and Population Density by Output Area. Population density per square km by Census 2011 Output Area. Population density ranges (shades of brown) are based on Southampton-wide values grouped as quintiles (divided into fifths). Data source: ONS, Census 2011.
Map5_Southampton_PNA2014_IMD	1	08/08/14	PDF	Pharmacies and Index of Multiple Deprivation by LSOA. Index of Multiple Deprivation 2010 by Census Lower Super Output Area. Deprivation ranges (shades of green) are based on England- wide deprivation scores grouped as quintiles. Data source: Dept. for Communities & Local Government.
Map6_Southampton_PNA2014_BME	1	08/08/14	PDF	Pharmacies and Black & Minority Ethnic levels (BME) by Ward. Black & Minority Ethnic levels by electoral ward. BME ranges (shades of turquoise) are based on Southampton-wide percentages

				grouped as quintiles. Data source: ONS, 2011 Census.
Map7_Southampton_PNA2014_Drive_Avg	1	08/08/14	PDF	Average drive times to pharmacies.  Drive times (private vehicle) are shown as 5 minute zones, up to 30 minutes. The population summary gives the number of residents within cumulative travel zones. 98.6% of Southampton residents are within 5 minutes average drive time of a pharmacy (during weekday daytime). Note that the population data is calculated using LSOA centroids and therefore is only a rough approximation. Data source: ONS, Mid-Year Estimate 2012
Map8_Southampton_PNA2014_Drive_Off_Peak	1	08/08/14	PDF	Off peak drive times to pharmacies.  Drive times (private vehicle) are shown as 5 minute zones, up to 30 minutes. The population summary gives the number of residents within cumulative travel zones. 100% of Southampton residents are within 5 minutes off peak drive time of a pharmacy (during weekday daytime). Note that the population data is calculated using LSOA centroids and therefore is only a rough approximation.  Data source: ONS, Mid-Year Estimate 2012
Map9_Southampton_PNA2014_Drive_Peak	1	08/08/14	PDF	Peak drive times to pharmacies. Drive times (private vehicle) are shown as 5 minute zones, up to 30 minutes. The population summary gives the number of residents within cumulative travel zones. 98.6% of Southampton residents are within 5 minutes peak drive time of a pharmacy, while the remaining 1.4% are with 5-10 minutes (during weekday daytime). Note that the population data is calculated using LSOA centroids and therefore is only a rough approximation. Data source: ONS, Mid-Year Estimate 2012
Map10_Southampton_PNA2014_PT_AM	1	08/08/14	PDF	Public Transport times to pharmacies (Tuesday, 9am to 1pm) Times represent the best case scenario for journeys by bus and train on a Tuesday between 9am and 1pm. Travel times are shown as 5 minute zones, up to 30 minutes. The population summary gives the number of Southampton residents within cumulative travel zones. 82.4% of Southampton residents are within 10 minutes of a pharmacy. Note: Due to the frequency of services

## PNA Final v 1.3

				remaining constant throughout the day there is very little
				difference between the AM and PM maps (10 and 11)
Map11_Southampton_PNA2014_PT_PM	1	08/08/14	PDF	Public Transport times to pharmacies (Tuesday, 1pm to 5pm)
				Times represent the best case scenario for journeys by bus and
				train on a Tuesday between 1pm and 5pm. Travel times are shown
				as 5 minute zones, up to 30 minutes. The population summary
				gives the number of Southampton residents within cumulative
				travel zones. 81.1% of Southampton residents are within 10
				minutes of a pharmacy. Note: Due to the frequency of services
				remaining constant throughout the day there is very little
				difference between the AM and PM maps (10 and 11)
Map12_Southampton_PNA2014_Walking	1	08/08/14	PDF	Walking times to pharmacies. Walking times (based on
				2.5mph/4kph) are shown as 5 minute zones, up to 30 minutes.
				The population summary gives the number of Southampton
				residents within cumulative travel zones. 91.1% of Southampton
				residents are within 20 minutes walking time of a pharmacy.
Map13_Southampton_PNA2014_Wards	1	08/08/14	PDF	Pharmacy locations with Southampton ward boundaries.
				Southampton pharmacies are labelled by index number.

This index and maps provided by South West Commissioning Support Unit.

## Appendix M – pharmaceutical list premises index

MAP INDEX	PHARMACY NAME	TRADING NAME	ADDRESS 1	ADDRESS 2	ADDRESS 3	ADDRESS 4	POSTCODE
1	Pillbox Chemists Limited	Spiralstone Pharmacy	122, Brintons Road		Southampton		SO14 0DB
2	Boots UK Ltd	Boots The Chemists	233 Portswood Road	Portswood	Southampton		SO17 2NF
3	Sunak Ltd	Sunak Pharmacy	19 Burgess Road	Bassett	Southampton	Hampshire	SO16 7AP
4	Boots UK Ltd	Boots The Chemists	9 Victoria Road	Woolston	Southampton		SO19 9DY
5	Superdrug Stores Plc	Superdrug Pharmacy	15 - 17 Victoria Road	Woolston	Southampton	Hampshire	SO19 9DY
6	Sangha Pharmacy Ltd	Sangha Pharmacy	48 Thornhill Park Road	Thornhill Park	Southampton	Hampshire	SO18 5TQ
7	Lloyds Pharmacy Ltd	Lloyds pharmacy	2 Shirley Shopping Precinct	Shirley	High Street	Southampton, Hampshire	SO15 5LL
8	Bassil Ltd	Bassil Chemist	55a Bedford Place	Southampton	Hampshire		SO15 2DT
9	Boots UK Ltd	Boots The Chemists	Unit 3	West Quay Retail Park	Southampton	Hampshire	SO15 1BA
10	Lloyds Pharmacy Ltd	Lloyds pharmacy	9 St. James Road	Shirley	Southampton	Hampshire	SO15 5FB
11	Boots UK Ltd	Your Local Boots Pharmacy	Unit 4	12 West End Road	Bitterne	Southampton, Hampshire	SO18 6TG
12	Lloyds Pharmacy Ltd	Lloyds pharmacy	10a Dean Road	Bitterne	Southampton	Hampshire	SO18 6AP
13	Boots UK Ltd	Boots The Chemists	19 - 29 Above Bar Street	Southampton	Hampshire		SO14 7DX
14	Boots UK Ltd	Your Local Boots Pharmacy	2 Midanbury Broadway	Witts Hill	Southampton	Hampshire	SO18 4QD
15	Lloyds Pharmacy Ltd	Lloyds pharmacy	16 - 17 Lordshill District Centre	Lordshill	Southampton	Hampshire	SO16 8HY
16	Arun Sharma Chemists Ltd	Pharmacy Direct	18 Commercial Street	Bitterne	Southampton	Hampshire	SO18 6LW
17	Boots UK Ltd	Boots The Chemists	9 - 11 High Street	Shirley	Southampton		SO15 3NJ
18	Lloyds Pharmacy Ltd	Lloyds pharmacy	66b Portsmouth Road	Woolston	Southampton	Hampshire	SO19 9AL
19	Day Lewis Plc	Day Lewis Pharmacy	241 Portswood Road	Portswood	Southampton	Hampshire	SO17 2NG
20	Medicine Clinic Ltd	Highfield Pharmacy	29 University Road		Southampton		SO17 1TL
21	Lloyds Pharmacy Ltd	Lloyds pharmacy	49 Portsmouth Road	Woolston	Southampton	Hampshire	SO19 9BD
22	Arun Sharma Chemists Ltd	Pharmacy Direct	The Weston Healthy Living Centre	Weston Lane	Southampton	Hampshire	SO19 9GH
23	Sangha Pharmacy Ltd	Bitterne Pharmacy	62a, West End Road		Southampton		SO18 6TG
24	Tesco Stores Ltd	Tesco Instore Pharmacy	Tesco Superstore	Tebourba Way	Millbrook	Southampton, Hampshire	SO16 4QE

## PNA Final v 1.3

45

G E Bridge & Co Ltd

25	Day Lewis Plc	Day Lewis Pharmacy	One Stop Store	398 Coxford Road	Lordswood	Southampton	SO16 5LL
26	Superdrug Stores Plc	Superdrug Pharmacy	401 - 403 Bitterne Road	Bitterne	Southampton	Hampshire	SO18 5RR
27	Pillbox Chemists Ltd	Millbrook Pharmacy	168 Windermere Avenue	Millbrook	Southampton	Hampshire	SO16 9GA
28	E H Casey Chemist Ltd	Regents Park Pharmacy	61 Regents Park Road	Shirley	Southampton	Hampshire	SO15 8PF
29	Arun Sharma Chemists Ltd	Pharmacy Direct	93 Gordon Avenue	Portswood	Southampton	Hampshire	SO14 6WB
30	Boots UK Ltd	Your Local Boots Pharmacy	357a Burgess Road	Bassett	Southampton	Hampshire	SO16 3BD
31	National Co-operative Chemists Ltd	The Co-operative Pharmacy	326 Hinkler Road	Thornhill	Southampton	Hampshire	SO19 6DF
32	Day Lewis Plc	Day Lewis Pharmacy	195 Portswood Road	Portswood	Southampton	Hampshire	SO17 2NF
33	Boots UK Ltd	Your Local Boots Pharmacy	Bitterne Park Medical Centre	Thorold Road	Bitterne Park	Southampton	SO18 1JB
34	Asda Stores Ltd	Asda Pharmacy	Asda Stores Ltd	Portland Terrace	Southampton		SO14 7EG
35	S & K Nam Ltd	S & K Nam Pharmacy	99 Rownhams Road	Maybush	Southampton	Hampshire	SO16 5EB
36	Arun Sharma Chemists Ltd	Pharmacy Direct	202 Shirley Road	Shirley	Southampton		SO15 3FL
37	Sainsbury's Supermarkets Ltd	Sainsbury's Pharmacy	Pharmacy Dept West End Road	Bitterne	Southampton	Hampshire	SO18 6TG
38	S K Roy Late Night Dispensing Chemists	S K Roy Dispensing Chemists	44 - 45 St Marys Road	St Mary's	Southampton	Hampshire	SO14 0BG
39	Day Lewis Plc	Day Lewis Pharmacy	Chessel Practice	Sullivan Road	Sholing	Southampton	SO19 0HS
10	Pharmalpha Ltd	Adelaide Pharmacy	The Adelaide Health Centre	William Macleod Way	Southampton		SO16 4XE
11	Lloyds Pharmacy Ltd	Lloyds pharmacy	76 St Marys Street	Southampton	Hampshire		SO14 1NY
42	Lloyds Pharmacy Ltd	Lloyds pharmacy	Health Centre, Southampton City Gateway	Parkville Road	Swaythling	Southampton	SO16 2JA
		relocated from:	1 Market Buildings	Stoneham Lane	Swaythling	Southampton	SO16 2HW
3	Telephone House Ltd	Telephone House Pharmacy	Telephone House	71 High Street	Southampton		SO14 2NW
14	Lloyds Pharmacy Ltd	Lloyds pharmacy	17 Grove Road	Shirley	Southampton	Hampshire	SO15 3HH

Bassett

Southampton

Hampshire

Premises, opening hours and Advanced Services data provided by NHS England.

226-228 Burgess Road

G E Bridge & Co

SO16 3AY

## Appendix N – pharmaceutical list opening hours and advanced services

MAP INDEX	TRADING NAME	TYPE	Hours	Monday	Tuesday	Wednesday	Thursday	Friday	Saturday	Sunday	MUR	NMS	
1	Spiralstone Pharmacy	Standard 40 Hour	Opening Hours	09:00-13:00;	09:00-13:00;	09:00-13:00;	09:00-13:00;	09:00-13:00;	09:00-13:00;		Yes	Yes	
				14:00-19:00	14:00-19:00	14:00-19:00	14:00-19:00	14:00-19:00	14:00-18:00				
			Core Hours	09:00-13:00;	09:00-13:00;	09:00-13:00;	09:00-13:00;	09:00-13:00;	09:00-13:00;				
				14:00-18:00	14:00-18:00	14:00-18:00	14:00-18:00	14:00-18:00	14:00-18:00				
2	Boots The Chemists	Standard 40 Hour	Opening Hours	09:00-13:00;	09:00-13:00;	09:00-13:00;	09:00-13:00;	09:00-13:00;	09:00-13:00;		Yes	Yes	
				14:00-17:30	14:00-17:30	14:00-17:30	14:00-17:30	14:00-17:30	14:00-17:30				
			Core Hours	10:00-13:00;	10:00-13:00;	10:00-13:00;	10:00-13:00;	09:30-13:00;	09:30-13:00;				
				14:00-17:30	14:00-17:30	14:00-17:30	14:00-17:30	14:00-17:30	14:00-17:30				
3	Sunak Pharmacy	Standard 40 Hour	Opening Hours	09:00-13:00;	09:00-13:00;	09:00-13:00;	09:00-13:00;	09:00-13:00;	09:00-13:00		Yes	Yes	
				14:00-17:30	14:00-17:30	14:00-17:30	14:00-17:30	14:00-17:30					
			Core Hours	09:00-13:00;	09:00-13:00;	09:00-13:00;	09:00-13:00;	09:00-13:00;	09:00-11:30				
				14:00-17:30	14:00-17:30	14:00-17:30	14:00-17:30	14:00-17:30					
4	Boots The Chemists	Standard 40 Hour	Opening Hours	09:00-13:00;	09:00-13:00;	09:00-13:00;	09:00-13:00;	09:00-13:00;	09:00-13:00;		Yes	Yes	
				14:00-17:30	14:00-17:30	14:00-17:30	14:00-17:30	14:00-17:30	14:00-17:30				
			Core Hours	09:00-13:00;	09:00-13:00;	09:00-13:00;	09:00-13:00;	09:00-13:00;	09:00-11:30				
				14:00-17:30	14:00-17:30	14:00-17:30	14:00-17:30	14:00-17:30					
5	Superdrug Pharmacy	Standard 40 Hour	Opening Hours	09:00-14:30;	09:00-14:30;	09:00-14:30;	09:00-14:30;	09:00-14:30;	09:00-13:00;		Yes	Yes	
				15:00-17:30	15:00-17:30	15:00-17:30	15:00-17:30	15:00-17:30	15:00-17:30				
			Core Hours	09:00-13:00;	09:00-13:00;	09:00-13:00;	09:00-13:00;	09:00-13:00;	09:00-13:30;				
				15:00-17:30	15:00-17:30	15:00-17:30	15:00-17:30	15:00-17:30	14:30-17:30				
6	Sangha Pharmacy	Standard 40 Hour	Opening Hours	09:00-13:00;	09:00-13:00;	09:00-13:00;	09:00-13:00;	09:00-13:00;	09:00-13:00;		Yes	Yes	
					14:00-18:00	14:00-18:00	14:00-18:00	14:00-18:00	14:00-18:00	14:00-17:00			
			Core Hours	09:00-13:00;	09:00-13:00;	09:00-13:00	09:00-13:00;	09:00-13:00;	09:00-13:00				
				14:00-18:00	14:00-18:00		14:00-18:00	14:00-18:00					
7	Lloydspharmacy	Standard 40 Hour	Standard 40 Hour	Opening Hours	09:00-19:00	09:00-19:00	09:00-19:00	09:00-19:00	09:00-19:00	09:00-17:00		Yes	Yes
			Core Hours	09:00-12:00;	09:00-12:00;	09:00-12:00;	09:00-12:00;	09:00-12:00;	09:00-11:00;				
				15:00-19:00	15:00-19:00	15:00-19:00	15:00-19:00	15:00-19:00	14:00-17:00				
8	Bassil Chemist	Standard 40 Hour	Opening Hours	09:00-18:00	09:00-18:00	09:00-18:00	09:00-18:00	09:00-18:00	09:00-15:00		Yes	Yes	
			Core Hours	10:00-17:00	10:00-17:00	10:00-17:00	10:00-17:00	10:00-17:00	09:00-14:00				
9	Boots The Chemists	100 Hour	Opening Hours	08:30-24:00	08:30-24:00	08:30-24:00	08:30-24:00	08:30-24:00	08:00-24:00	11:00-17:00	Yes	Yes	
			Core Hours	08:30-24:00	08:30-24:00	08:30-24:00	08:30-24:00	08:30-24:00	08:00-24:00	10:00-16:00			
10	Lloydspharmacy	Standard 40 Hour	Opening Hours	09:00-19:00	09:00-19:00	09:00-19:00	09:00-19:00	09:00-19:00	09:00-13:00		Yes	Yes	
			Core Hours	10:00-14:30;	10:00-14:30;	10:00-14:30;	10:00-14:30;	10:00-14:30;	09:30-12:00				
				16:00-19:00	16:00-19:00	16:00-19:00	16:00-19:00	16:00-19:00					
11	Your Local Boots	Standard 40 Hour	Opening Hours	09:00-13:30;	09:00-13:30;	09:00-13:30;	09:00-13:30;	09:00-13:30;	09:00-13:30;		Yes	Yes	
	Pharmacy			14:30-17:30	14:30-17:30	14:30-17:30	14:30-17:30	14:30-17:30	14:30-17:00				
	,		Core Hours	09:00-13:30;	09:00-13:30;	09:00-13:30;	09:00-13:30;	09:00-13:30;	09:00-11:30		1		
				14:30-17:30	14:30-17:30	14:30-17:30	14:30-17:30	14:30-17:30					

12	Lloydspharmacy	Standard 40 Hour	Opening Hours	09:00-19:00	09:00-19:00	09:00-19:00	09:00-19:00	09:00-19:00	09:00-17:00		Yes	Yes
			Core Hours	09:00-11:30;	09:00-11:30;	09:00-11:30;	09:00-11:30;	09:00-11:30;	09:00-11:00;			
				14:30-19:00	14:30-19:00	14:30-19:00	14:30-19:00	14:30-19:00	14:00-17:00			
	Boots The Chemists	Standard 40 Hour	Opening Hours	08:30-18:15	08:30-18:15	08:30-18:15	08:30-19:30	08:30-18:15	08:30-18:15	10:30-16:30	Yes	Yes
			Core Hours	10:00-14:00;	10:00-14:00;	10:00-14:00;	10:00-14:00;	10:00-14:00;	10:00-14:00;	11:00-13:00;		
				15:00-17:00	15:00-17:00	15:00-17:00	15:00-17:00	15:00-17:00	15:00-17:00	14:00-16:00		
	Your Local Boots	Standard 40 Hour	Opening Hours	09:00-12:30;	09:00-12:30;	09:00-12:30;	09:00-12:30;	09:00-12:30;	09:00-12:30;		Yes	Yes
	Pharmacy			13:00-18:00	13:00-18:00	13:00-18:00	13:00-18:00	13:00-18:00	13:00-17:00			
			Core Hours	09:00-13:00;	09:00-13:00;	09:00-13:00;	09:00-13:00;	09:00-13:00;				
				14:00-18:00	14:00-18:00	14:00-18:00	14:00-18:00	14:00-18:00				
	Lloydspharmacy	Standard 40 Hour	Opening Hours	09:00-18:00	09:00-18:00	09:00-18:00	09:00-18:00	09:00-18:00	09:00-17:00		Yes	Yes
			Core Hours	09:00-12:00;	09:00-12:00;	09:00-12:00;	09:00-12:00;	09:00-12:00;	09:00-11:00;			
				14:00-18:00	14:00-18:00	14:00-18:00	14:00-18:00	14:00-18:00	14:00-17:00			
	Pharmacy Direct	Standard 40 Hour	Opening Hours	09:00-13:00;	09:00-13:00;	09:00-13:00;	09:00-13:00;	09:00-13:00;			Yes	No
				14:00-18:00	14:00-18:00	14:00-18:00	14:00-18:00	14:00-18:00				
			Core Hours	09:00-13:00;	09:00-13:00;	09:00-13:00;	09:00-13:00;	09:00-13:00;				
				14:00-18:00	14:00-18:00	14:00-18:00	14:00-18:00	14:00-18:00				
	Boots The Chemists	Standard 40 Hour	Opening Hours	09:00-17:30	09:00-17:30	09:00-17:30	09:00-17:30	09:00-17:30	09:00-17:30		Yes	Yes
			Core Hours	10:00-13:00;	10:00-13:00;	10:00-13:00;	10:00-13:00;	10:00-13:00;	09:00-13:00;			
				14:00-17:30	14:00-17:30	14:00-17:30	14:00-17:30	14:00-17:30	14:00-17:30			
	Lloydspharmacy	Standard 40 Hour	Opening Hours	08:30-19:00	08:30-19:00	08:30-19:00	08:30-19:00	08:30-19:00	09:00-12:00		Yes	Yes
			Core Hours	08:30-12:30;	08:30-12:30;	08:30-12:30;	08:30-12:30;	08:30-12:30;				
				15:00-19:00	15:00-19:00	15:00-19:00	15:00-19:00	15:00-19:00				
	Day Lewis Pharmacy	Standard 40 Hour	Opening Hours	09:00-18:00	09:00-18:00	09:00-18:00	09:00-18:00	09:00-18:00			Yes	Yes
			Core Hours	09:00-17:00	09:00-17:00	09:00-17:00	09:00-17:00	09:00-17:00				
	Highfield Pharmacy	Standard 40 Hour	Opening Hours	09:00-18:30	09:00-18:30	09:00-18:30	09:00-18:30	09:00-18:30	09:00-13:30		Yes	Yes
			Core Hours	09:00-13:30;	09:00-13:30;	09:00-13:30;	09:00-13:30;	09:00-13:30;	09:30-12:00			
				14:30-17:30	14:30-17:30	14:30-17:30	14:30-17:30	14:30-17:30				
	Lloydspharmacy	Standard 40 Hour	Opening Hours	08:30-18:30	08:30-18:30	08:30-18:30	08:30-18:30	08:30-18:30	09:00-12:00		Yes	Yes
			Core Hours	08:30-16:30	08:30-16:30	08:30-16:30	08:30-16:30	08:30-16:30			Ī	
	Pharmacy Direct	Standard 40 Hour	Opening Hours	09:00-13:00;	09:00-13:00;	09:00-13:00;	09:00-13:00;	09:00-13:00;	09:00-13:00		Yes	Yes
	,			14:00-18:00	14:00-18:00	14:00-18:00	14:00-18:00	14:00-18:00				
			Core Hours	09:00-13:00;	09:00-13:00;	09:00-13:00;	09:00-13:00;	09:00-13:00;				
				14:00-18:00	14:00-18:00	14:00-18:00	14:00-18:00	14:00-18:00				
	Bitterne Pharmacy	100 Hour	Opening Hours	07:00-22:30	07:00-22:30	07:00-22:30	07:00-22:30	07:00-22:30	07:00-22:30	10:00-17:00	Yes	No
	,		Core Hours	07:00-22:30	07:00-22:30	07:00-22:30	07:00-22:30	07:00-22:30	07:00-22:30	10:00-17:00	Ī	
	Tesco Instore	Standard 40 Hour	Opening Hours	08:30-13:00;	08:30-13:00;	08:30-13:00;	08:30-13:00;	08:30-13:00;	09:00-13:00;	10:00-16:00	Yes	Yes
	Pharmacy	Standard 40 Hour		14:00-20:30	14:00-20:30	14:00-20:30	14:00-20:30	14:00-20:30	14:00-20:30			
	,		Core Hours	09:00-13:00;	09:00-13:00;	09:00-13:00;	09:00-13:00;	09:00-13:00;	09:00-13:00;			
				14:00-17:00	14:00-17:00	14:00-17:00	14:00-17:00	14:00-17:00	14:00-17:00			
	Day Lewis Pharmacy	Standard 40 Hour	Opening Hours	09:00-13:00;	09:00-13:00;	09:00-13:00;	09:00-13:00;	09:00-13:00;	09:00-13:00		Yes	Yes
	,		1 - 5 - 2 - 2	14:00-18:00	14:00-18:00	14:00-18:00	14:00-18:00	14:00-18:00				
			Core Hours	09:00-13:00;	09:00-13:00;	09:00-13:00;	09:00-13:00;	09:00-13:00;			1	
		1		14:00-18:00	14:00-18:00	14:00-18:00	14:00-18:00	14:00-18:00				I

Superdrug Pharmacy	Standard 40 Hour	Opening Hours	09:00-17:30	09:00-17:30	09:00-17:30	09:00-17:30	09:00-17:30	09:00-17:30		Yes	Yes
		Core Hours	09:00-13:00;	09:00-13:00;	09:00-13:00;	09:00-13:00;	09:00-13:00;	09:00-13:30;			
			15:00-17:30	15:00-17:30	15:00-17:30	15:00-17:30	15:00-17:30	14:30-17:30			
Millbrook Pharmacy	Standard 40 Hour	Opening Hours	09:00-18:00	09:00-18:00	09:00-18:00	09:00-18:00	09:00-18:00	09:00-13:00		Yes	Yes
		Core Hours	09:00-18:00	09:00-18:00	09:00-18:00	09:00-18:00	09:00-18:00	09:00-13:00			
Regents Park	Standard 40 Hour	Opening Hours	09:00-13:00;	09:00-13:00;	09:00-13:00;	09:00-13:00;	09:00-13:00;	09:00-13:00		Yes	Yes
Pharmacy			14:15-17:30	14:15-17:30	14:15-17:30	14:15-17:30	14:15-17:30				
		Core Hours	09:00-13:00;	09:00-13:00;	09:00-13:00;	09:00-13:00;	09:00-13:00;	09:00-12:45			
			14:15-17:30	14:15-17:30	14:15-17:30	14:15-17:30	14:15-17:30				
Pharmacy Direct	Standard 40 Hour	Opening Hours	09:00-13:00;	09:00-13:00;	09:00-13:00;	09:00-13:00;	09:00-13:00;			Yes	Yes
,			14:00-18:00	14:00-18:00	14:00-18:00	14:00-18:00	14:00-18:00				
		Core Hours	09:00-13:00;	09:00-13:00;	09:00-13:00;	09:00-13:00;	09:00-13:00;				
			14:00-18:00	14:00-18:00	14:00-18:00	14:00-18:00	14:00-18:00				
Your Local Boots	Standard 40 Hour	Opening Hours	08:45-13:00;	08:45-13:00;	08:45-13:00;	08:45-13:00;	08:45-13:00;	09:00-13:00		Yes	Yes
Pharmacy			14:00-18:00	14:00-18:00	14:00-18:00	14:00-18:00	14:00-18:00				
,		Core Hours	09:00-13:00;	09:00-13:00;	09:00-13:00;	09:00-13:00;	09:00-13:00;				
			14:00-18:00	14:00-18:00	14:00-18:00	14:00-18:00	14:00-18:00				
The Co-operative	Standard 40 Hour	Opening Hours	08:30-18:00	08:30-18:00	08:30-18:00	08:30-18:00	08:30-18:00	09:00-13:00		Yes	Yes
Pharmacy		Core Hours	09:00-13:00;	09:00-13:00;	09:00-13:00;	09:00-13:00;	09:00-13:00;				
			14:00-18:00	14:00-18:00	14:00-18:00	14:00-18:00	14:00-18:00				
Day Lewis Pharmacy	Standard 40 Hour	Opening Hours	09:00-18:00	09:00-18:00	09:00-18:00	09:00-18:00	09:00-18:00	09:00-17:30		Yes	Yes
, ,		Core Hours	09:00-13:00;	09:00-13:00;	09:00-13:00;	09:00-13:00;	09:00-13:00;				
			14:00-18:00	14:00-18:00	14:00-18:00	14:00-18:00	14:00-18:00				
Your Local Boots	Standard 40 Hour	Opening Hours	08:45-13:00;	08:45-13:00;	08:45-13:00;	08:45-13:00;	08:45-13:00;			Yes	Yes
Pharmacy			14:00-18:30	14:00-18:30	14:00-18:30	14:00-18:30	14:00-18:30				
,		Core Hours	09:00-13:00;	09:00-13:00;	09:00-13:00;	09:00-13:00;	09:00-13:00;				
			14:00-18:00	14:00-18:00	14:00-18:00	14:00-18:00	14:00-18:00				
Asda Pharmacy	100 Hour	Opening Hours	08:00-23:00	07:00-23:00	07:00-23:00	07:00-23:00	07:00-23:00	07:00-22:00	11:00-17:00	Yes	No
,		Core Hours	08:00-23:00	07:00-23:00	07:00-23:00	07:00-23:00	07:00-23:00	07:00-22:00	11:00-17:00		
S & K Nam Pharmacy	Standard 40 Hour	Opening Hours	09:00-13:00;	09:00-13:00;	09:00-13:00;	09:00-13:00;	09:00-13:00;	09:00-13:00		No	No
			14:00-17:30	14:00-17:30	15:15-17:30	14:00-17:30	14:00-17:30			***	
		Core Hours	09:00-13:00;	09:00-13:00;	09:00-13:00;	09:00-13:00;	09:00-13:00;	09:00-13:00			
			14:00-17:30	14:00-17:30	15:15-17:15	14:00-17:30	14:00-17:30				
Pharmacy Direct	Standard 40 Hour	Opening Hours	09:00-13:00;	09:00-13:00;	09:00-13:00;	09:00-13:00;	09:00-13:00;	09:00-13:00		Yes	Yes
			14:00-18:00	14:00-18:00	14:00-18:00	14:00-18:00	14:00-18:00			100	
		Core Hours	09:00-13:00;	09:00-13:00;	09:00-13:00;	09:00-13:00;	09:00-13:00;				
			14:00-18:00	14:00-18:00	14:00-18:00	14:00-18:00	14:00-18:00				
Sainsbury's Pharmacy	Standard 40 Hour	Opening Hours	08:00-19:00	08:00-19:00	08:00-19:00	08:00-19:00	08:00-19:00	08:00-19:00	10:00-16:00	Yes	Yes
		Core Hours	09:00-13:00;	09:00-13:00;	09:00-13:00;	09:00-13:00;	09:00-13:00;	09:00-13:00;		1	
			14:00-17:00	14:00-17:00	14:00-17:00	14:00-17:00	14:00-17:00	14:00-15:00			
S K Roy Dispensing	Standard 40 Hour	Opening Hours	09:00-13:00;	09:00-13:00;	09:00-13:00;	09:00-13:00;	09:00-13:00;	09:00-13:00;		No	No
Chemists		3,00	14:00-18:30	14:00-18:30	14:00-18:30	14:00-18:30	14:00-18:30	14:00-17:00			
		Core Hours	09:00-13:00;	09:00-13:00;	09:00-13:00;	09:00-13:00;	09:00-13:00;	27.00		1	
		22.000.0	14:00-18:00	14:00-18:00	14:00-18:00	14:00-18:00	14:00-18:00				

## PNA Final v 1.3

9	Day Lewis Pharmacy	Standard 40 Hour	Opening Hours	08:30-18:30	08:30-18:30	08:30-18:30	08:30-18:30	08:30-18:30	08:30-11:30		Yes	Yes
			Core Hours	09:00-17:00	09:00-17:00	09:00-17:00	09:00-17:00	09:00-17:00				
)	Adelaide Pharmacy	100 Hour	Opening Hours	07:30-22:30	07:30-22:30	07:30-22:30	07:30-22:30	07:30-22:30	07:30-22:30	09:00-19:00	Yes	No
			Core Hours	07:30-22:30	07:30-22:30	07:30-22:30	07:30-22:30	07:30-22:30	07:30-22:30	09:00-19:00		
41 Llc	Lloydspharmacy	Standard 40 Hour	Opening Hours	08:30-18:30	08:30-18:30	08:30-18:30	08:30-18:30	08:30-18:30	09:00-12:00		Yes	Yes
			Core Hours	08:30-14:00;	08:30-14:00;	08:30-14:00;	08:30-14:00;	08:30-14:00;	09:30-12:00			
				16:30-18:30	16:30-18:30	16:30-18:30	16:30-18:30	16:30-18:30				
42	Lloydspharmacy	Standard 40 Hour	Opening Hours	09:00-13:00;	09:00-13:00;	09:00-13:00;	09:00-13:00;	09:00-13:00;	09:00-12:00		Yes	Yes
					14:00-18:00	14:00-18:00	14:00-18:00	14:00-18:00	14:00-18:00			
			Core Hours	09:00-12:30;	09:00-12:30;	09:00-12:30;	09:00-12:30;	09:00-12:30;	09:30-12:00			
				14:00-18:00	14:00-18:00	14:00-18:00	14:00-18:00	14:00-18:00				
	Telephone House	Standard 40 Hour	Opening Hours	08:45-18:30	08:45-18:30	08:45-18:30	08:45-18:30	08:45-18:30	09:00-13:00		Yes	Yes
	Pharmacy		Core Hours	09:00-13:00;	09:00-13:00;	09:00-13:00;	09:00-13:00;	09:00-13:00;	09:00-11:30			
				14:00-17:30	14:00-17:30	14:00-17:30	14:00-17:30	14:00-17:30				
	Lloydspharmacy	Standard 40 Hour	Opening Hours	08:30-19:00	08:30-19:00	08:30-19:00	08:30-19:00	08:30-19:00	09:00-13:00		Yes	Yes
			Core Hours	08:30-12:30;	08:30-12:30;	08:30-12:30;	08:30-12:30;	08:30-12:30;				
				15:00-19:00	15:00-19:00	15:00-19:00	15:00-19:00	15:00-19:00				

## <u>Dispensing Appliance</u> Contractor

45

Contractor										A N/A				
G E Bridge & Co	DAC	Opening Hours	09:00-17:00	09:00-17:00	09:00-17:00	09:00-17:00	09:00-17:00	09:00-14:00	N/A	N/A				
		Core Hours	09:00-17:00	09:00-17:00	09:00-17:00	09:00-17:00	09:00-17:00							

Premises, opening hours and Advanced Services data provided by NHS England.

## Glossary and acronyms

A&E - accident and emergency

AF – atrial fibrillation

ASH - action on smoking and health

BME - black and minority ethnic

CAMHS - child and adolescent mental health service

CCG - clinical commissioning group

CHD - coronary heart disease

CKD – chronic kidney disease

CMH - Countess Mountbatten Hospice

COPD - chronic obstructive pulmonary disease

CVD - cardio-vascular disease

DAC – dispensing appliance contractor

DH - Department of Health

DMFT - decayed, missing, filled teeth

ESIA - equality and safety impact assessment

GIRES - Gender Identity Research and Education Society

GUM - genito-urinary medicine

HCAI - healthcare-associated infections

HCC - Hampshire county council

HIV - human immunodeficiency virus

HPV - human papilloma virus

HWB - health and well-being board

IMD – index of multiple deprivation

JSNA - joint strategic needs assessment

LPS - local pharmaceutical services

LSOA – lower super output area

MRSA - meticillin-resistant staphylococcus aureusis

MSM - men who have sex with men

MUR - medicines use review

NMS - new medicines service

ONS - Office for national statistics

PAH - Princess Anne Hospital

PCT - primary care trust

PNA - pharmaceutical needs assessment

PSNC - Pharmaceutical Services Negotiating Committee

QOF – quality and outcomes framework

RBL - Royal British Legion

RSH - The Royal South Hants Hospital

SCH - Southampton Children's Hospital

SGH - Southampton General Hospital

SI - sight impaired

SSI - severe sight impairment

STI - sexually transmitted infection

TB - tuberculosis

The 2013 directions – The Pharmaceutical Services (Advanced and Enhanced Services) (England)

Directions 2013

The 2013 regulations – The NHS (Pharmaceutical and Local Pharmaceutical Services) Regulations 2013, as amended

UHS- University Hospital Southampton NHS Foundation Trust

UK – United Kingdom